Norton Sound Red King Crab Fisheries

Justin Leon



SUBSISTENCE FISHERIES OVERVIEW

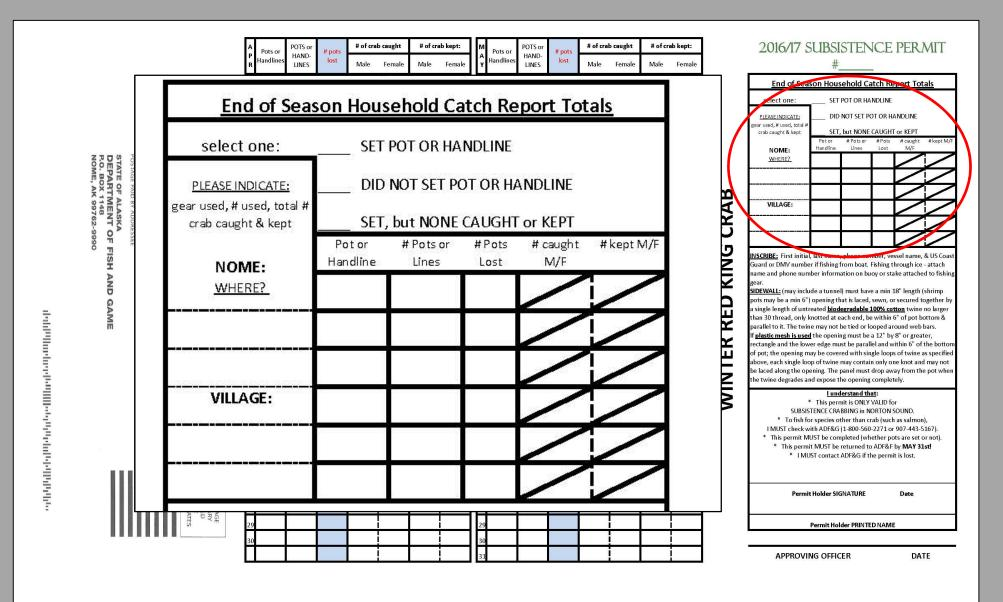


- Historically handlines
- Switch to pot gear late 1970s
- Open year-round
 - Permits for winter and summer
 - ~99 winter permits/year (10-yr avg.)
 - ~17 summer permits/year (10-yr avg.)





SUBSISTENCE FISHERIES OVERVIEW



• Began 1978

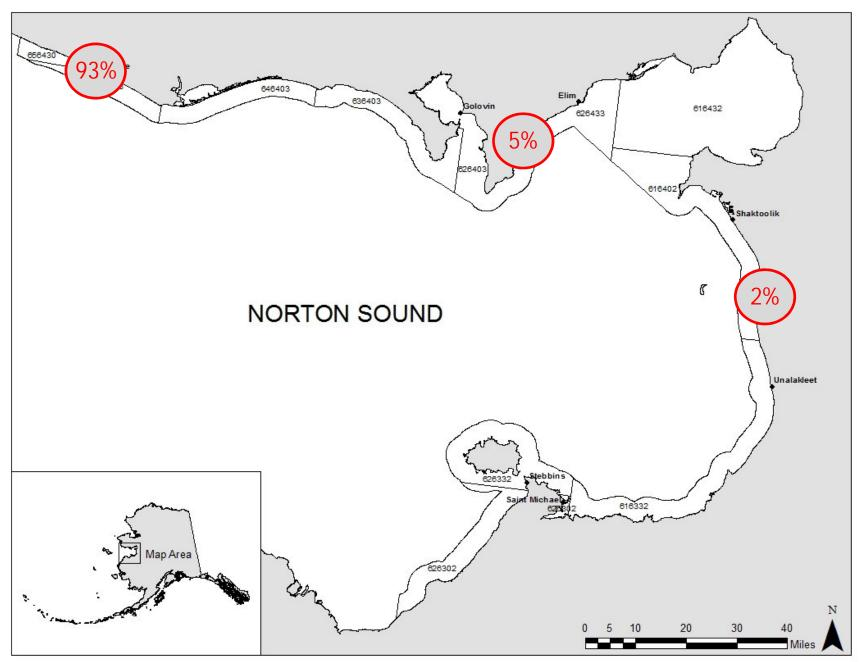
• Through ice only

• Occurs January 15-April 30



- 20 pot limit pot tags
- 21 permit holders/year (10-yr avg.)
- CDQ & OA taken
- Live market
- Potentially high pot loss





- Local Processing Plant
 - Sample minimum once/week
 - 500 crab/season
- Observer Program
 - Started 2016 voluntary
 - Data collected
 - Discard rate
 - Handling time





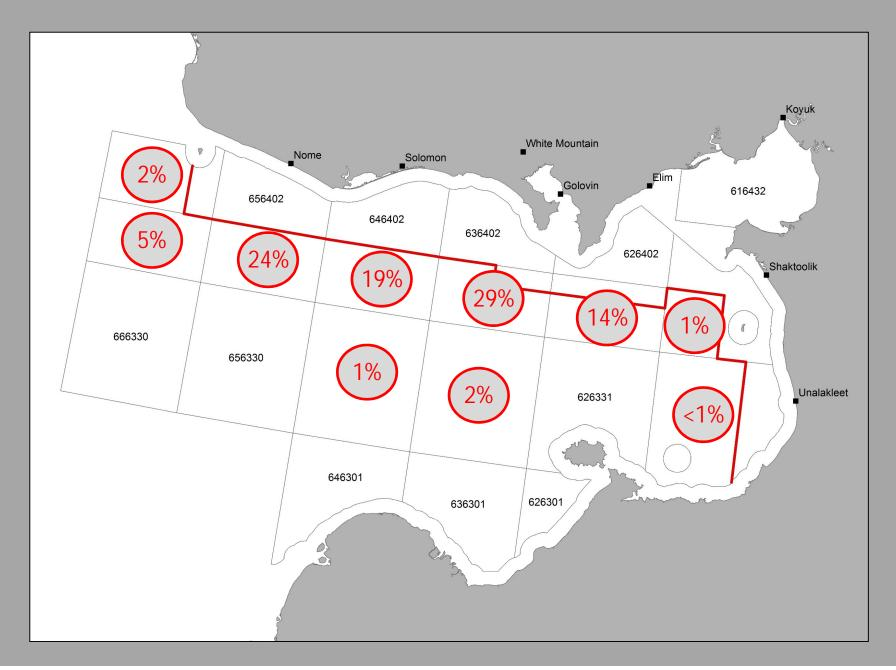


- Began 1977
- Shift from large vessels to small vessels
- 40 pot limit pot tags
- Occurs June 15-Sept. 3



- permit holders/year (10-yr avg.)
- A taken
- ve & frozen markets
- 17 Vessel sizes:
- Range 18-51 ft.
 - 1 <20 ft.
 - 12 20-30 ft.
 - 20 30-40 ft.
 - 1 40-50 ft.
 - 1 >50 ft.



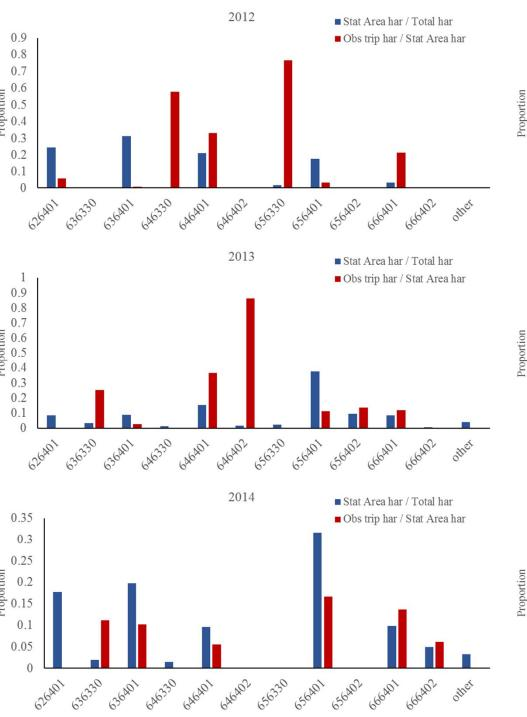


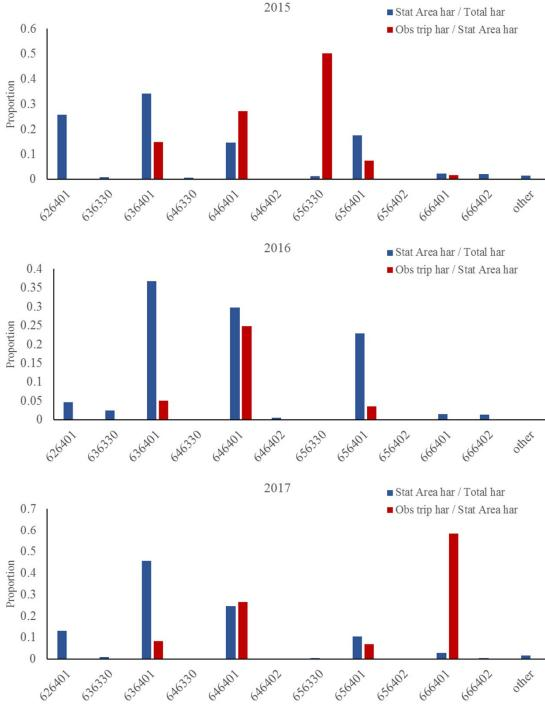
- Local Processing Plant
 - 20 crab/tote from each delivery
 - 5,000 7,000 crab/season
 - 1-2 boats sampled/day
- Observer Program
 - Started 2012 voluntary
 - Data collected
 - Carapace length
 - Shell condition
 - Discard rate

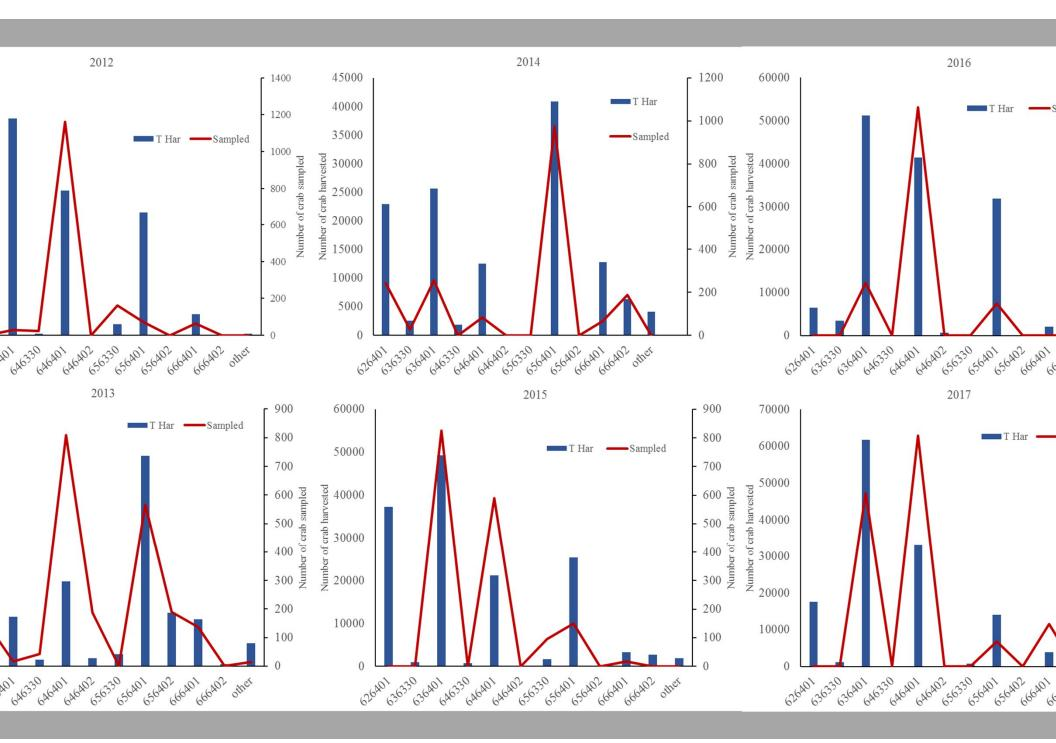




| Year | Total # Crab Harvested | Total # Crab Sampled | % Crab Sampled |
|------|------------------------|----------------------|-------------------|
| 2012 | 161,113 | 1,676 | 1% |
| 2013 | 130,603 | 2,166 | 2% |
| 2014 | 129,657 | 1,838 | 1% |
| 2015 | 144,225 | 1,676 | 1% |
| 2016 | 138,997 | 1,700 | 1% |
| 2017 | 135,323 | 2,204 | 2% |







QUESTIONS?

