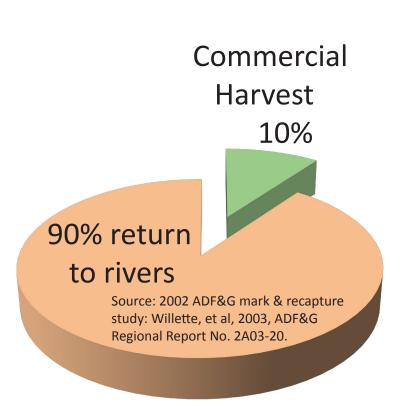
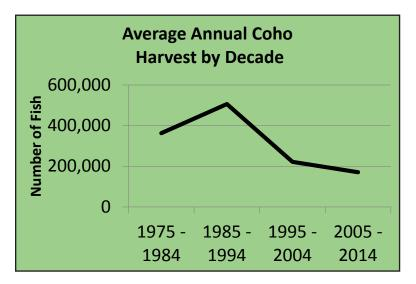
Upper Cook Inlet **Coho Salmon**

In 2015 the commercial harvest of coho was 123,000 fish. This indicates a total coho return to Cook Inlet of 1.2 million, leaving over one million coho for sport harvest, escapement and a large harvestable surplus.



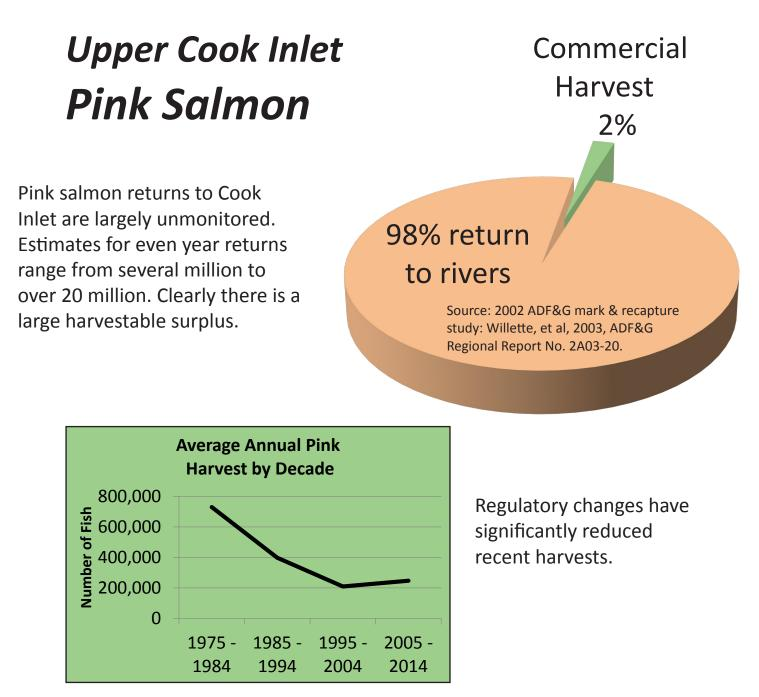


Regulatory changes have significantly reduced recent harvests.

Source: ADF&G 2014 Annual Managment Report.

Year	Cohos Harvested	Ex-Vessel Value	Estimated First
			Wholesale Value
2014	137,200	\$777,431	\$1,555,000
2015	123,258	\$465,915	\$ 931,800

The unharvested surplus is costing the regional and state economies millions of dollars.



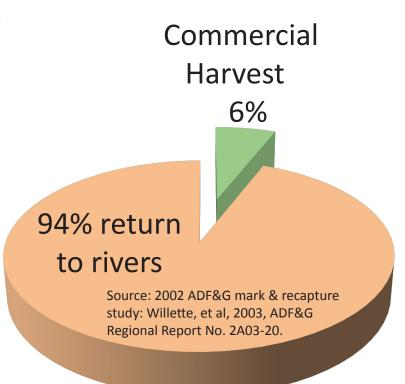
Source: ADF&G 2014 Annual Managment Report.

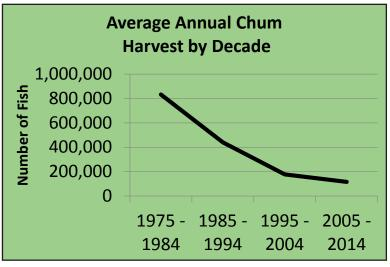
Year	Pinks Harvested	Ex-Vessel Value	Estimated First
			Wholesale Value
2014	642,754	\$588,187	\$1,176,000
2015	21,513	\$ 15,919	\$ 31,800

The unharvested surplus is costing the regional and state economies millions of dollars.

Upper Cook Inlet Chum Salmon

Chum salmon returns to Cook Inlet are largely unmonitored. Recent catches compared to historical data indicate a large harvestable surplus of chums.





Regulatory changes have significantly reduced recent harvests.

Source: ADF&G 2014 Annual Managment Report.

Year	Chums	Ex-Vessel Value	Estimated First
	Harvested		Wholesale Value
2014	116,083	\$686,954	\$1,373,900
2015	244,716	\$724,359	\$1,448,700

The unharvested surplus is costing the regional and state economies millions of dollars.