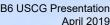
### 17<sup>th</sup> Coast Guard District Enforcement Report December 2018- March 2019









# Search and Rescue December 2018 - March 2019

16 F/V SAR Cases
6 Lives Saved
0 Life Lost
1 Vessels Lost
2 Voyage Terminations

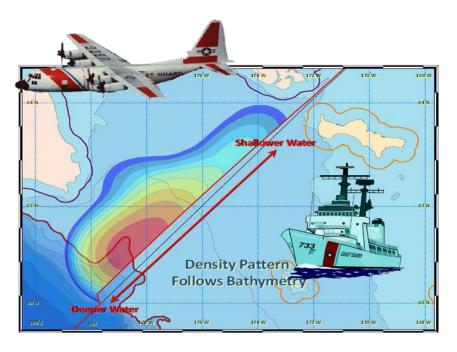
7 Safety Violations

**Common Problems:** 

Survival Equipment
Visual Distress Signals
Documentation/Registration



### Maritime Boundary Line December 2018 - March 2019



### Activity within 20NM of US/RS MBL:

• 0-1 vessels daily average

### **USCG Patrol Efforts on US/RS MBL:**

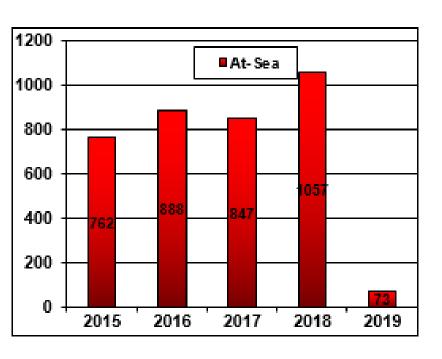
• 1 patrol flight by C130

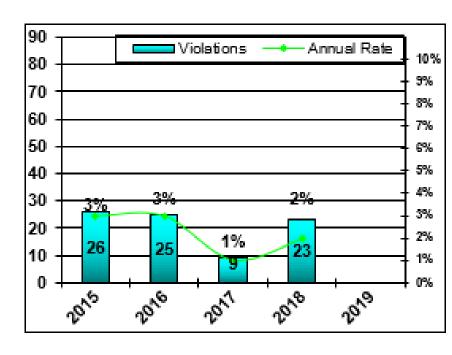


### Fishing Vessel Boardings & Fisheries Violations

#### **Vessel Boardings**

#### **Vessels With Violations**







# Halibut & Sablefish Enforcement 2018 – March 2019

#### **IFQ Halibut & Sablefish**

- 14 boardings of IFQ halibut vessels
- 5 boardings of IFQ sablefish vessels
- No fisheries violations

#### **Charter & Recreational/Subsistence Halibut**

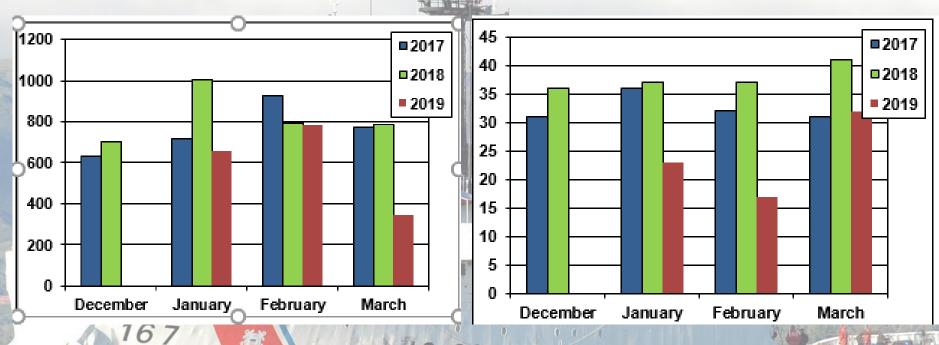
- 1 boarding of Recreational/Subsistence halibut vessels
- No boardings of Charter halibut vessels
- No fisheries violations



# Cutter Resource Allocation April 2019 December - March

#### **Patrol Boat Hours**

#### **Major Cutter Days**



U.S. COAST GUARD



# Aircraft Resource Allocation December- March

H-60/65 Hours

**HC-130 Hours** 

