

BSAI Other Flatfish Complex

Cole Monnahan November 2020 Plan Team



Brief intro & background

- Tier 5 complex of 15 flatfish species, assessed every 4 years
- No-target species
- Catches dominated by starry flounder and rex sole (96% in 2019)
- Catches less than ABC (23% in 2019)
- RE model for 9 time series: areas by "group": (AI, shelf, slope) x (rex, Dover, 'other' other)
- Rex & Dover have different M



Executive Summary

Recommended total ABC of 17,189 t is 30.2% increase from 2020

	for:		year for:	
	2020	2021	2021	2022
M for rex sole	0.17	0.17	0.17	0.17
M for Dover sole	0.085	0.085	0.085	0.085
M for all others	0.15	0.15	0.15	0.15
Tier	5	5	5	5
Combined Biomass (t)	113,450	113,450	146,679	146,679
$F_{OFL}(F=M)$ for rex sole	0.17	0.17	0.17	0.17
$F_{OFL}(F=M)$ for Dover sole	0.085	0.085	0.085	0.085
$F_{OFL}(F=M)$ for all other species	0.15	0.15	0.15	0.15
$maxF_{ABC}$ for rex sole	0.128	0.128	0.128	0.128
$maxF_{ABC}$ for Dover sole	0.064	0.064	0.064	0.064
$maxF_{ABC}$ for all others	0.113	0.113	0.113	0.113
F_{ABC} for rex sole	0.128	0.13	0.128	0.13
F_{ABC} for Dover sole	0.064	0.064	0.064	0.064
F_{ABC} for all others	0.113	0.113	0.113	0.113
OFL (t)	17,591	17,591	22,919	22,919
maxABC (t)	13,193	13,193	17,189	17,189
ABC (t)	13,193	13,193	17,189	17,189

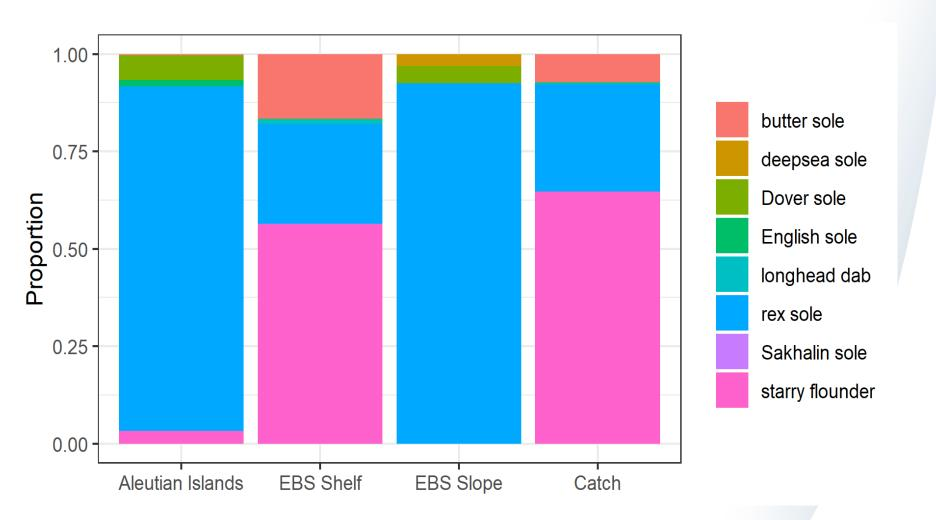
As estimated or

As estimated or

specified last year | recommended this

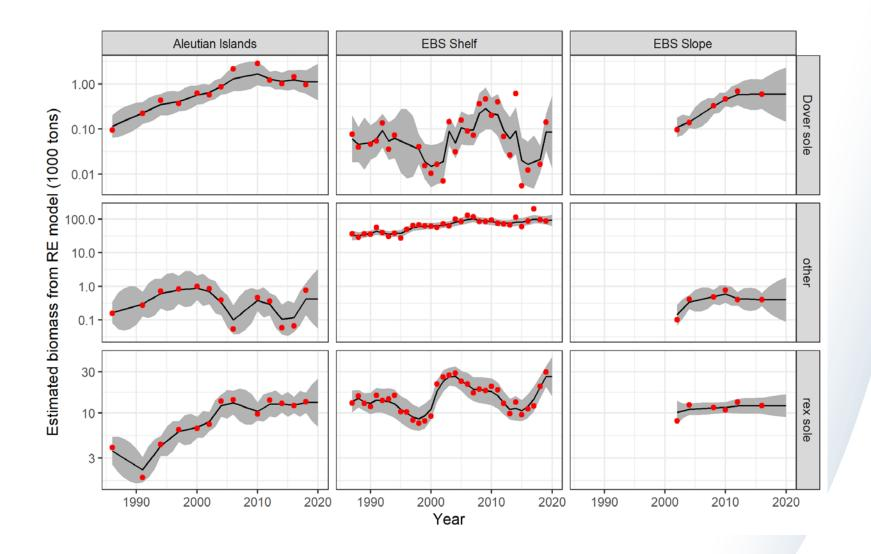


Species composition: survey & catch



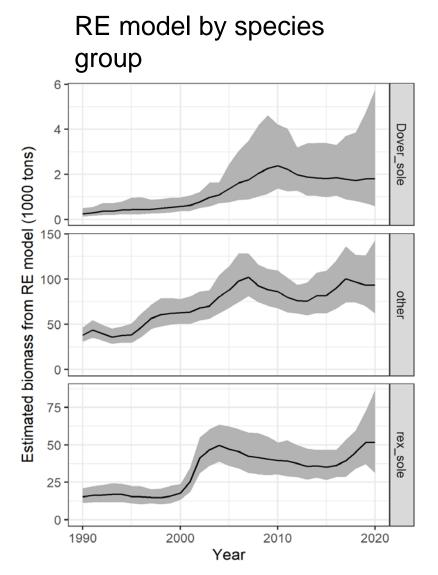


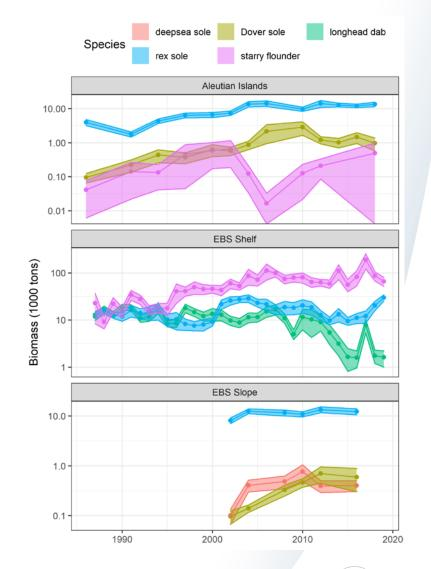
Model fits





Survey biomass for select species







Risk table

Model fits well and general increase in biomass

No apparent ecosystem concerns (thanks to E. Siddon)

No ESP available, exploitation rates <5% and catch << ABC

[How to assess across BS and AI and 15 species?]

Assessmentrelated considerations

Level 1: no increased concerns

Population dynamics considerations

Level 1: no increased concerns

Environmental/ ecosystem considerations

Level 1: no increased concerns

Fishery

Performance considerations

Level 1: no increased concerns



Summary and questions?

Recommended 2021 ABC and OFL

Species	F_{ABC}	F_{OFL}	Biomass (t)	ABC	OFL
Rex sole	_	0.17	51,660	6,587	8,782
Dover sole	0.06	0.09	1,790	114	152
All others	0.11	0.15	93,230	10,488	13,984
	Total other flatfish		146,679	17,189	22,919

