

Assessment of northern and southern rock sole stocks in the Gulf of Alaska

Meaghan Bryan and Wayne Palsson

Projections

- Tier 3 projection model
- Updated 2018 catch estimates (half of total)
 - Previous estimate: 963 t
 - Final from AKRO Catch Accounting System: 1,048 t
- 2019 catch estimate
 - Expanded the October 17th total catch by 1.192
 - 880 t

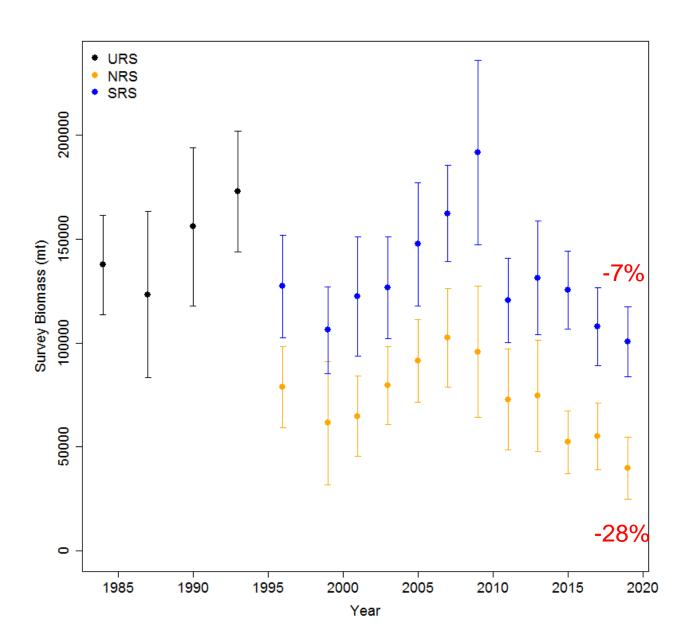


NDC		As estimated or As estimated or				
NRS		specified la	st year for:	recommended	this year for:	
	Quantity	2019	2020	2020	2021	
	M (female, male)	0.2, 0.253*	0.2, 0.253*	0.2, 0.253*	0.2, 0.253*	
	Tier	3a	3a	3a	3a	
	Projected total (age 0+) biomass (t)	93,791	94,110	94,619	95,275	
	Projected Female spawning biomass (t)	47,104	45,967	47,701	46,643	
	B _{100%}	51,387	51,387	51,387	51,387	
	B _{40%}	20,555	20,555	20,555	20,555	
	B _{35%}	17,985	17,985	17,985	17,985	
	F _{OFL}	0.462	0.462	0.462	0.462	
	maxF _{ABC}	0.382	0.382	0.382	0.382	
	F _{ABC}	0.382	0.382	0.382	0.382	
	OFL (t)	20,582	20,836	20,962	21,246	
	maxABC (t)	17,331	17,548	17,655	17,897	
	ABC (t)	17,331	17,548	17,655	17,897	
		As determined	d <i>last</i> year for:	As determined	d <i>thi</i> s year for:	
	Status	2017	2018	2018	2019	
	Overfishing	No	n/a	No	n/a	
	Overfished	n/a	No	n/a	No	
Page 3 U.S. De	Approaching overfished	n/a	No	n/a	No	

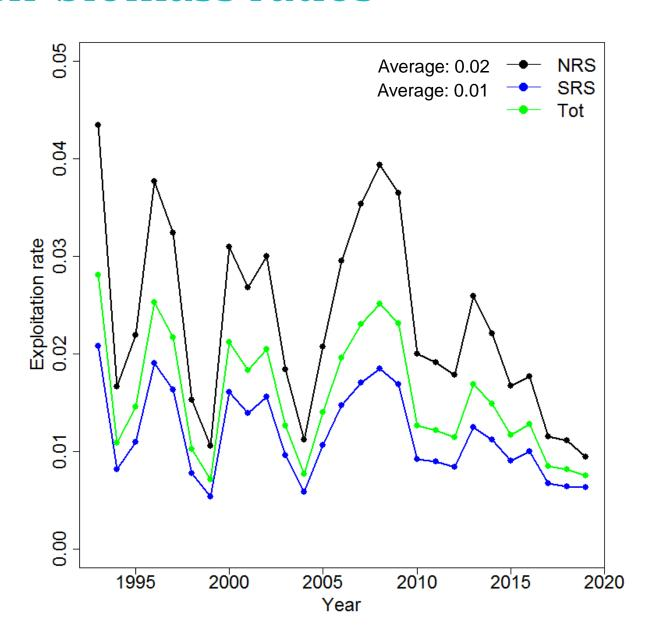
S	F	3

			estimated or	As estimated or recommended this year for:			
SRS		specific	ed last year for:	recommenaea	tnis year for:		
	Quantity	2019	2020	2020	2021		
		0.2,					
	M (female, male)	0.262*	0.2, 0.262*	0.2, 0.262*	0.2, 0.262*		
	Tier	3a	3a	3a	3a		
	Projected total (age 0+) biomass (t)	140,338	141,681	142,193	145,405		
	Projected Female spawning						
	biomass (t)	71,433	69,295	71,643	71,340		
	B _{100%}	93,518	93,518	93,518	93,518		
	B _{40%}	37,407	37,407	37,407	37,407		
	B _{35%}	32,731	32,731	32,731	32,731		
	F _{OFL}	0.326	0.326	0.326	0.326		
	maxF _{ABC}	0.271	0.271	0.271	0.271		
	F _{ABC}	0.271	0.271	0.271	0.271		
	OFL (t)	25,779	26,383	26,491	27,326		
	maxABC (t)	21,794	22,298	22,390	23,094		
	ABC (t)	21,794	22,298	22,390	23,094		
		As determined <i>last</i> year for:		As determined	this year for:		
	Status	2017	2018	2018	2019		
	Overfishing	No	n/a	No	n/a		
	Overfished	n/a	No	n/a	No		
Page 4 U.	Approaching overfished	n/a	No	n/a	No		

Survey biomass estimates

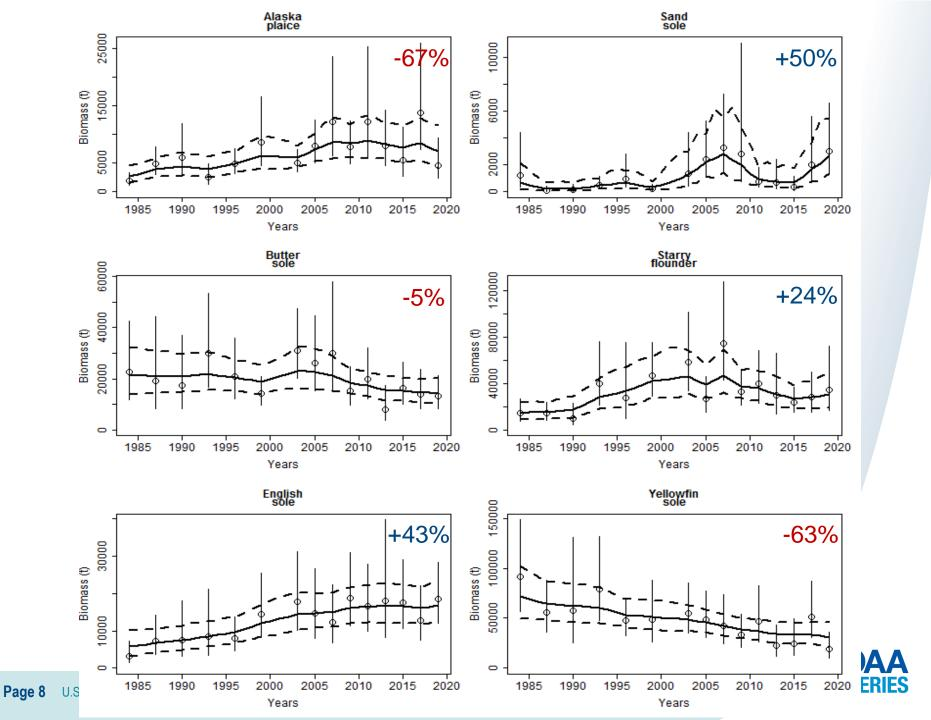


Catch-biomass ratios





Assessment of the shallowwater flatfish stock complex in the Gulf of Alaska



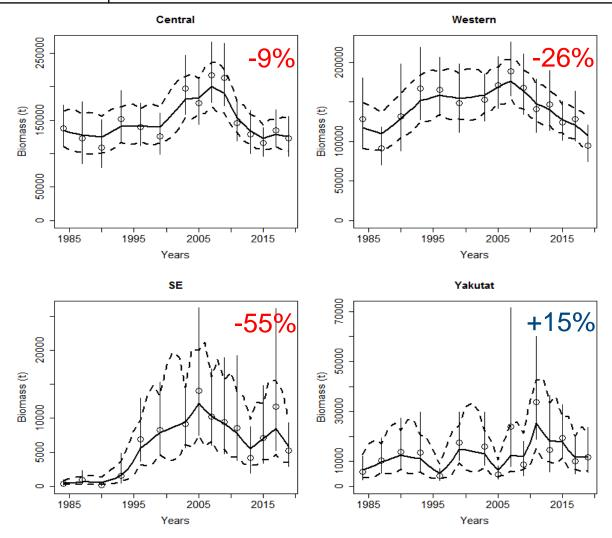
			,			As <i>specified last</i> year for:		As recommend		ded this year for:			
						20	2019		2020		2020		21
				2019	2020								
Species	Tier	FABC	FOFL	Biomass ¹	Biomass ¹	ABC	OFL	ABC	OFL	ABC	OFL	ABC	OFL
Northern rock sole	3a	0.382	0.462	94,619	95,275	17,331	20,582	17,548	20,836	17,655	20,962	17,897	21,246
Southern rock sole	3a	0.271	0.326	142,193	145,405	21,794	25,779	22,298	26,383	22,390	26,491	23,094	27,326
Yellowfin sole	5	0.15	0.2	31259	31259	5,293	7,057	5,293	7,057	4,689	6,252	4,689	6,252
Butter sole	5	0.15	0.2	14304	14304	2,455	3,274	2,455	3,274	2,146	2,861	2,146	2,861
Starry flounder	5	0.15	0.2	30605	30605	4,421	5,895	4,421	5,895	4,591	6,121	4,591	6,121
English sole	5	0.15	0.2	16943	16943	2,432	3,242	2,432	3,242	2,541	3,389	2,541	3,389
Sand sole	5	0.15	0.2	2673	2673	227	302	227	302	401	535	401	535
Alaska plaice	5	0.15	0.2	6997	6997	1,634	2,178	1,634	2,178	1,050	1,399	1,050	1,399
Total				339,593	343,461	55,587	68,309	56,308	69,167	55,463	68,010	56,409	69,129



		nated or ust year for:	As estimated or recommended this year for:		
Quantity	2019	2020	2020	2021	
M (natural mortality rate)	0.2	0.2	0.2	0.2	
Tier	3a and 5	3a and 5	3a and 5	3a and 5	
Biomass (t)	343,755	345,304	339,593	343,461	
F_{OFL}	*	*	*	*	
$maxF_{ABC}$	*	*	*	*	
$ F_{ABC} $	*	*	*	*	
OFL (t)	68,309	69,167	68,010	69,129	
maxABC (t)	55,587	56,308	55,463	56,409	
ABC (t)	55,587	56,308	55,463	56,409	
Status	As determined	d <i>last</i> year for:	As determined	this year for:	
	2017	2018	2018	2019	
1 Overfishing	No	NA	No	NA	

Area apportionment

Area	Central	Western	Southeast	W. Yakutat
Proportion	50%	43%	2%	5%



Summary

			20	19		2020		2021	
Stock/Assemblage	Area	OFL	ABC	TAC	Catch	OFL	ABC	OFL	ABC
	W		25,620	13,250	72		23,849		24,256
	С		25,731	25,731	1861		27,732		28,205
Shallow-water flatfish	WYAK		2,279	2,279	<1		2,773		2,820
	SEO		1,957	1,957	<1		1,109		1,128
	Total	68,309	55,587	43,217		68,010	55,463	69,129	56,409



