

NOAA FISHERIES

Alaska Fisheries Science Center

Assessment of Pacific cod in the Aleutian Islands

Grant Thompson and Wayne Palsson

November 14, 2017

Team and SSC comments



Comments specific to this assessment

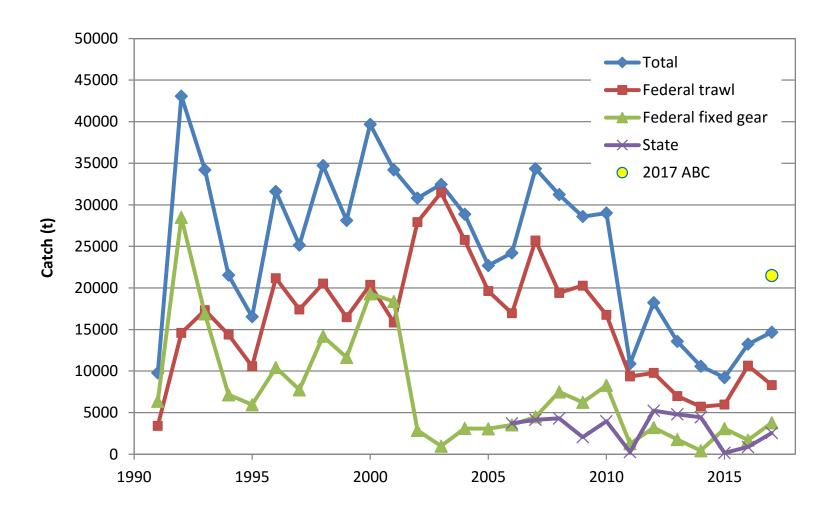
- Total of 17 comments considered by the Subcommittee
 - 4 from Subcommittee, 3 from full Team, and 10 from SSC
- In the end, however the Subcommittee did not recommend any models or non-model analyses, so that more time could be devoted to the EBS Pcod assessment



Data highlights

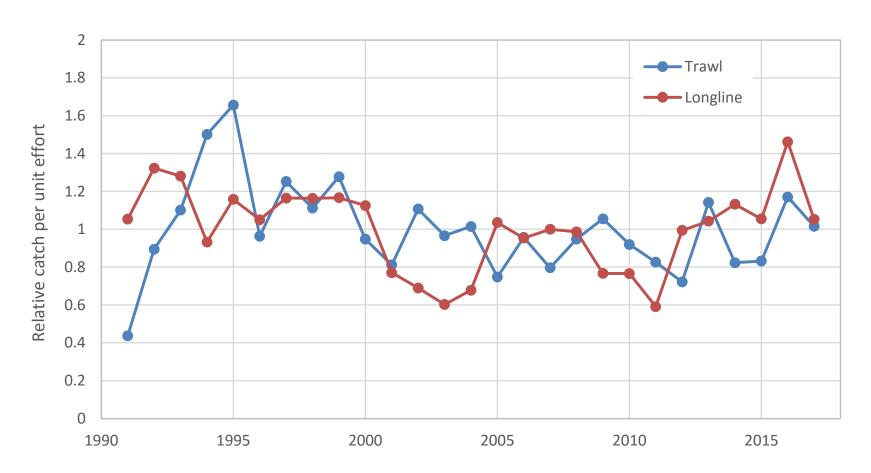


Catch history (2017 data are incomplete)



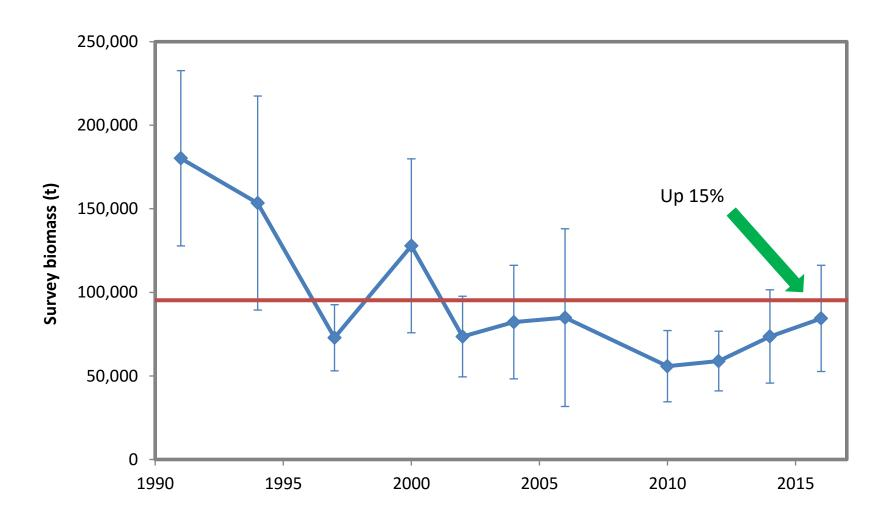


Fishery CPUE (2017 data are incomplete)



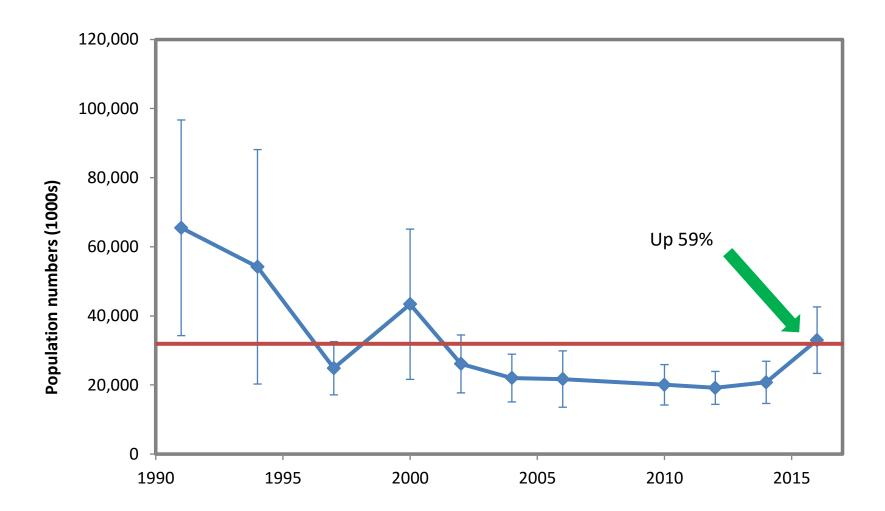


Survey biomass history (same as last year)





Survey numbers history (same as last year)

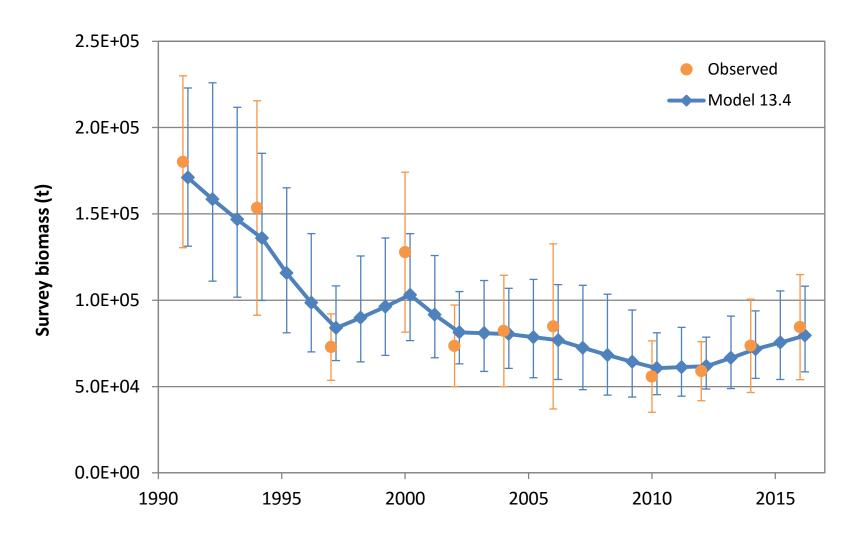




Results



Fit to survey biomass: figure





Fit to survey biomass: statistics

- Log-scale process error standard deviation: 0.17
 - With a CV of 0.37
- Root-mean-squared error: 0.103
 - Compare to average log-scale standard error (data): 0.182
- Mean normalized residual: 0.056
- Standard deviation of normalized residuals: 0.625
- Correlation (data:model): 0.975



Summary table

Estimate of M updated based on EBS Model 17.2

	As estimated or		As estimated or	
Quantity	specified last year for:		recommended this year for:	
	2017	2018	2018	2019
M (natural mortality rate)	0.36	0.36	0.38	0.38
Tier	5	5	5	5
Biomass (t)	79,600	79,600	79,600	79,600
F_{OFL}	0.36	0.36	0.38	0.38
$maxF_{ABC}$	0.27	0.27	0.285	0.285
F_{ABC}	0.27	0.27	0.285	0.285
OFL (t)	28,700	28,700	30,200	30,200
maxABC (t)	21,500	21,500	22,700	22,700
ABC (t)	21,500	21,500	22,700	22,700
Status	As determined <i>last</i> year for:		As determined <i>this</i> year for:	
	2015	2016	2016	2017
Overfishing	No	n/a	No	n/a

