

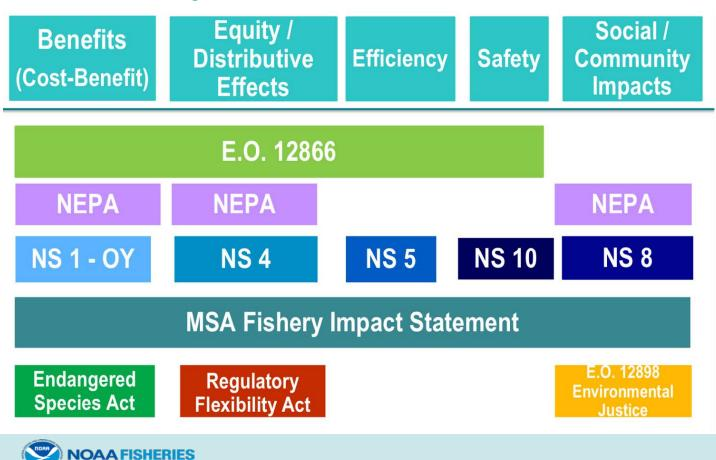
Economic Data Report Program: Overview

NOAA FISHERIES

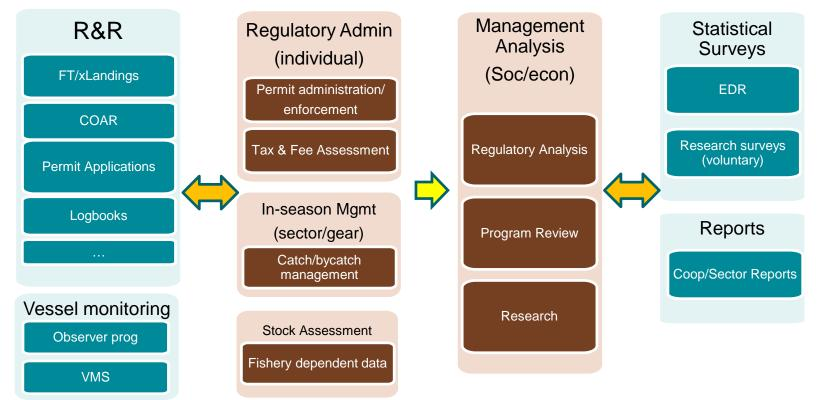
Economics and Social Science Research Program, Alaska Fisheries Science Center Brian Garber-Yonts Steve Kasperski

North Pacific Fishery Management Council Economic Data Report Stakeholder Workshop August 26, 2020

Context: Why do we need economic data



Overview of Economic Data Sources





PURPOSE AND FUNCTIONS OF STATISTICAL DATA COLLECTION

PERFORMANCE METRICS

MONITOR

PREDICT



Frequency

Complexity

- Consistently measure and report performance metrics
- Capture variation within populations and over time
- Identify important trends
- Identify systematic change and drivers of variation
- Analyze effects of management measures
- Understand economic and social conditions of fisheries
- Model response to changes in resource and external factors
- Evaluate effects of management alternatives
- Forecast trends under current conditions
- Anticipate effects of changing conditions

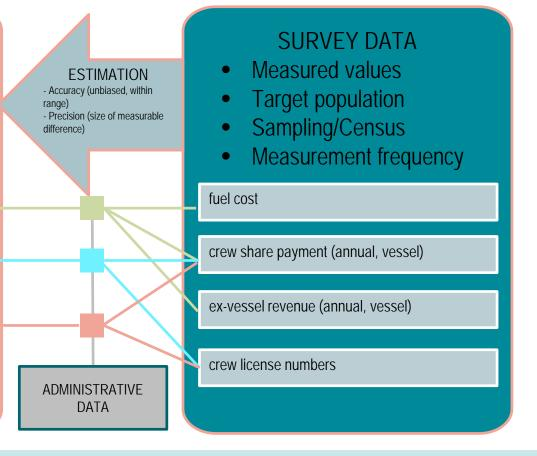
PERFORMANCE METRICS

- Outputs and indicators
- Statistical information
- Partial/indirect

average annual operating profit, per vessel

average annual crew earnings, per person

total crew labor income, per fishery/fleet/year, by community





EDR Collections

Crab CV EDR

Crab CP EDR

Crab Processor EDR

Management effects & Performance metrics

EFFICIENCY

Profit (revenue - total cost) Operating profit (revenue – operating cost) Net cost/bycatch avoided

EQUITY

Crew share (% adjusted gross) Quota share value (\$/unit) Ownership concentration

STABILITY

Local/Regional Employment & Income Profitability Capital maintenance/investment

Trawl CP EDR
Vessel Fuel Survey
Compensated Transfer Report

Vessel Master Survey

Trawl CV EDR Shoreside Processor EDR



Crab

GOA

EDR Utility – Applications and Limitations

Data Applications

Economic SAFE

Groundfish (A80, A91, GOA Trawl chapters)Crab

Program Reviews

A80 5-Year Review
Crab 10-Year Review

Regulatory analyses

Halibut Deck Sorting RIR (6/19)
Catcher/Processor Mothership Restrictions SIA (3/19)
GOA Trawl Bycatch Preliminary Analysis (12/16)

Limitations

Fragmentation

- Data coverage limited to subset of fleets/fisheries
- Variables collected do not align with broadly informative performance metrics for baseline economic monitoring and reporting

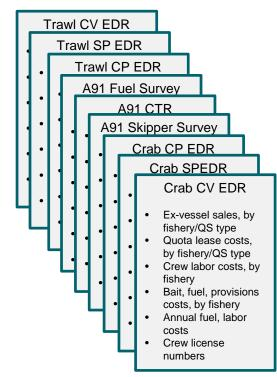
Inconsistency

- Lack of consistent framework of performance metrics
- Variables not measured consistently

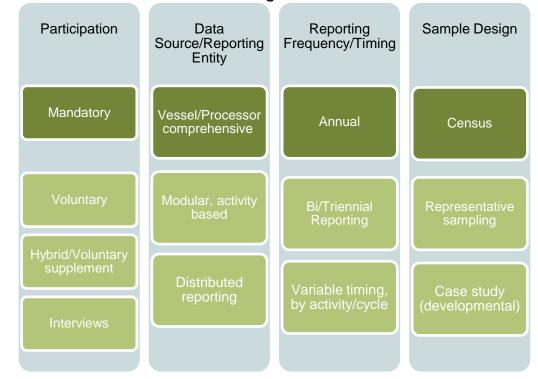


EDR Design Elements – Burden Factors

EDR Forms/Variable Specification



Other Design Elements





Questions?



J.S. Department of Commerce | National Oceanic and Atmospheric Administration | NOAA Fisheries | Page

0

0

0/

0

•