

NOAAFISHERIES

Alaska Fisheries Science Center

Economic Status of the Groundfish Fisheries off Alaska, 2020

Presented by:

Ben Fissel AFSC Economics and Social Sciences Research Program (ESSRP)

Nov. 15, 2021



Structure of the **Economic SAFE**

Economic Status Report, 2020: Core Content of the Nov. Draft

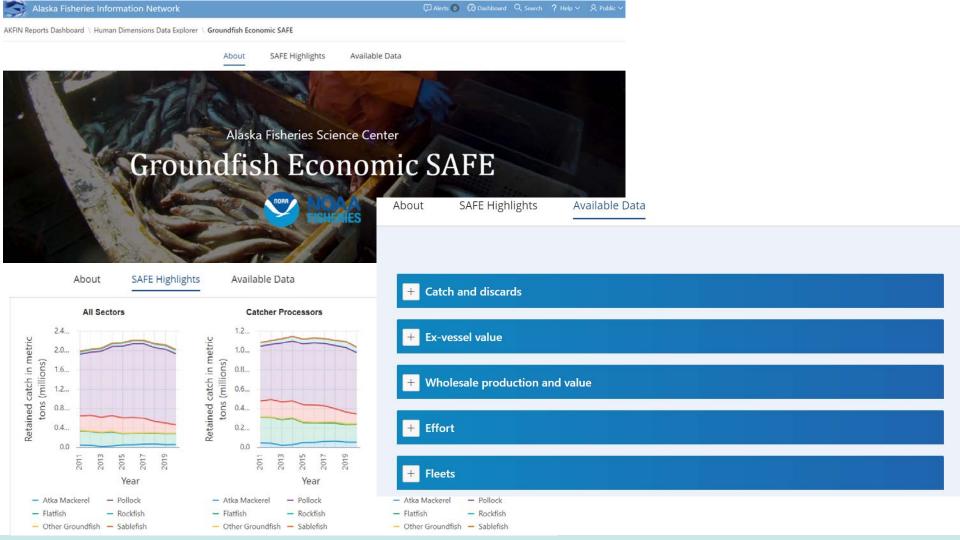
- Executive Summary: 2020 highlights
 - Report Card Metrics
 - Plan Team Reports (forthcoming)
- Overview of the Economic Data Tables
- Economic Data Tables
 - All Alaska summary Tables (1-9)
 - BSAI data Tables (10-25)
 - GOA data Tables (26-41)
 - Halibut data Tables (H1-H10).

Tables primarily cover: Retained catch, ex-vessel value and prices, first-wholesale production and prices, vessel counts, and fishing and crew weeks.



Where to find the data I need?

https://reports.psmfc.org/akfin/f?p=501:2001





AKFIN/AFSC Human Dimensions of Fisheries Data Explorer

https://reports.psmfc.org/akfin/f?p=501:2000

Economic Status Reports

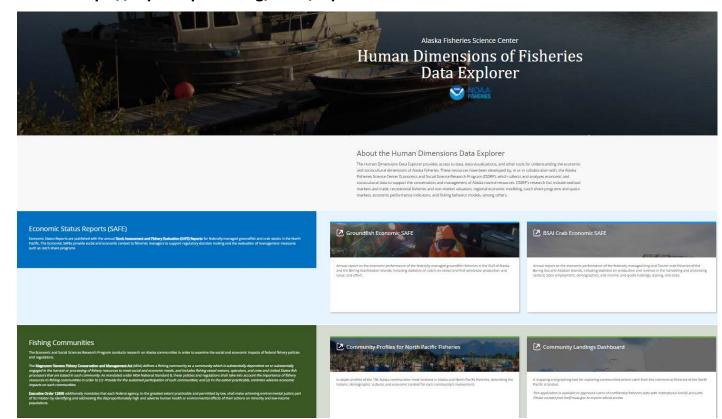
- Groundfish Econ SAFE
- Crab Econ SAFE

Fishing Community information

- Community Profiles
- Community Landings dashboard
- Social Indicators Toolbox
- ACEPO dashboard
- A Way of Life storymap

Other resources

- Catch Share performance metrics
- 10 MRSAM regional economic impact modeling Toolbox





Economic Status Report, 2020: Draft Content (Nov.)

- NOAA FISHERIES
- Economic Performance Indices
- 2021 In-season harvest and revenue estimates
- Wholesale and ex-vessel price projections
- Market Profiles (update next year)
- Amendment 80 Economic Data Report (forthcoming)
- Gulf Trawl Economic Data Report (forthcoming)
- Amendment 91 Economic Data Report (forthcoming)

Economic Performance Report (EPR) and Ecosystem and Socioeconomic Profiles

These documents provide stock specific socioeconomic information to stock assessment authors

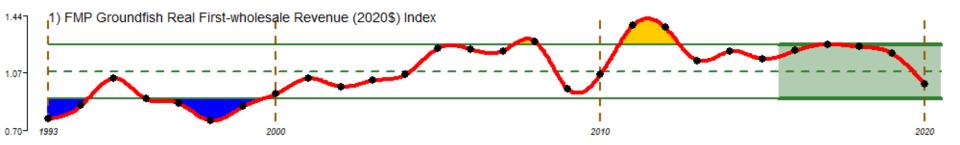
- BSAI: pollock, *Pacific cod (ESP)*, flatfish complex (yellowfin sole, rock sole, flathead, arrowtooth), rockfish (Pac. ocean perch, northern rockfish), Atka mackerel.
- GOA: pollock (ESP), Pacific cod (ESP), flatfish (arrowtooth), rockfish (Pac. ocean perch, northern rockfish).
- Combined: sablefish (ESP).



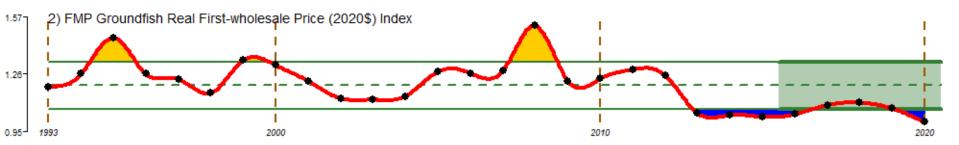
Status and Trends

Report Card Indices

FMP Groundfish real first-wholesale revenue (2020\$) index




FMP Groundfish real first-wholesale price (2020\$) index

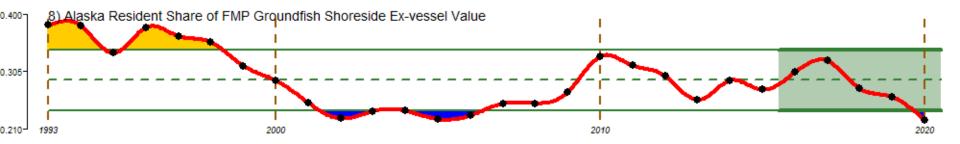


Report Card Indices

FMP groundfish ex-vessel share of first-wholesale revenue

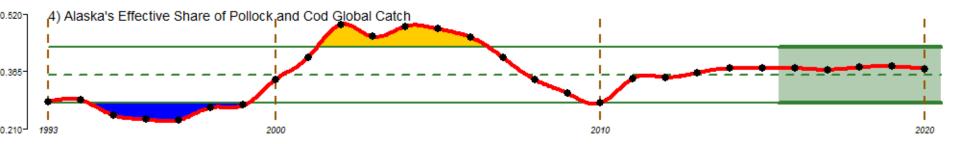


Alaska resident share of FMP groundfish shoreside ex-vessel value

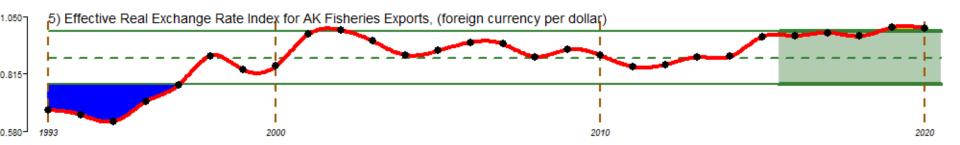


Report Card Indices

Alaska's effective share of pollock and cod global catch



Effective real exchange rate index for AK fisheries exports (foreign currency per dollar)



Alaska's Groundfish Fisheries in 2020

Total catch: 2.01 million t (decreased 4%)

Aggregate ex-vessel value decreased in the BSAI and GOA.

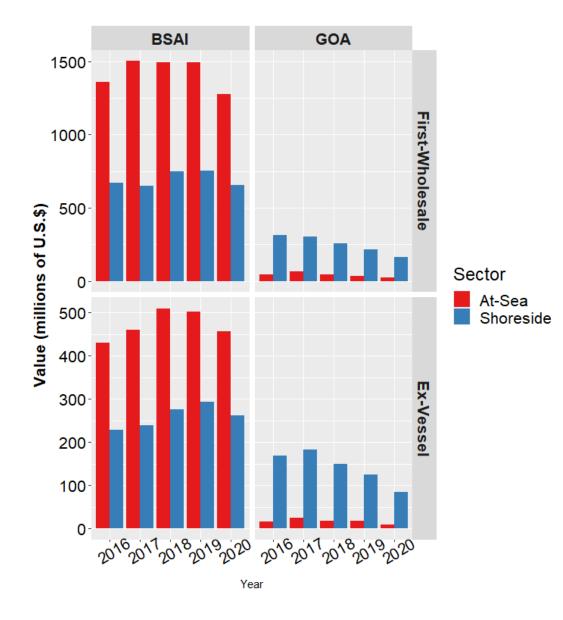
Wholesale value:

\$2.12 billion (down 16%)

Ex-vessel value:

\$835.4 million (down 16%)

Percent change adjusted for inflation.

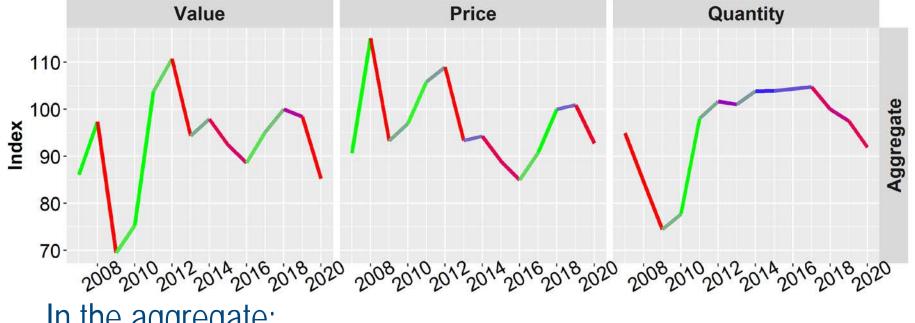


Values in figure nominal (not adjusted for inflation)



Alaska's Groundfish Fisheries in 2020

Alaska Ex-vessel Economic Indices



In the aggregate:

The decrease in value was driven by significant decreases volume and price



Year-over-year Revenue Decompositions 2018-2020





Revenue impacts from COVID

Revenue impacts from COVID-19 largely price related

- Notable decrease in prices for many of the products with significant exports to Asia.
- Ex-vessel prices down with pressure from low product prices and cost pressure from COIVD mitigation.

Some impacts in 2020 were not COVID related.

- Reductions in catch generally the result of reductions in TAC
 - Catch/TAC within a typical range. Except for BSAI pollock where unharvested pollock result of dispersed stock, difficult fishing conditions, and small fish size.



COVID-19 Impacts Survey





2020 COVID-19 Impacts Harvester Survey

2020 COVID-19 Impacts Processor Survey

PREPARED FOR:

Alaska Seafood Marketing Institute

April 2021

PREPARED FOR:

Alaska Seafood Marketing Institute

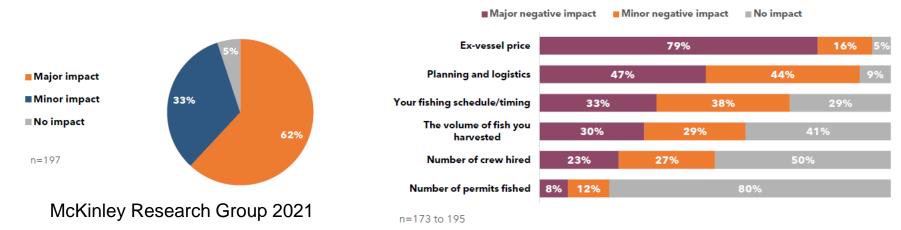
April 2021

- The most comprehensive and targeted surveys of COVID-19 impacts (particularly for costs) on Alaska's seafood industry to date was fielded by McKinley Research Group for ASMI.
- https://www.alaskaseafood.org/covid-19-impact-reports/
- Due to response rates and the voluntary nature of the surveys it's difficult to determine how representative the results are for the industry as a whole

COVID-19 Impacts Harvester Survey

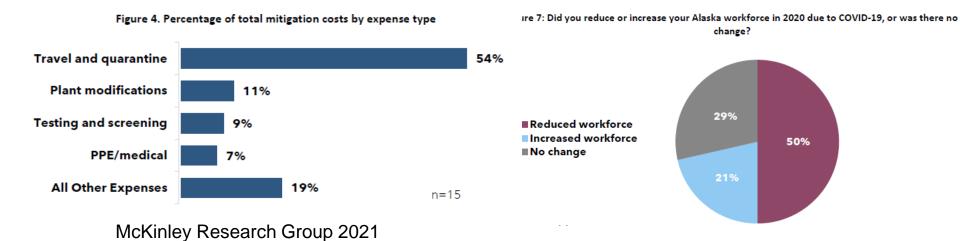
Figure 4. Considering all the 2020 fisheries you participated in, did COVID-19 have a major, minor, or no impact on your fishing operation expenses?

Figure 6. Did COVID-19 have a major, minor, or no impact on each of the following other aspects of your fishing business?



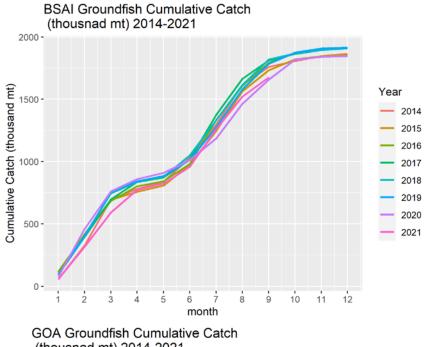
- Salmon heavily represented in the survey.
- Most harvesters reported some (major or minor) impact to their business.
- The most significant harvester impacts were reduced prices followed by logistics and planning costs.
- Roughly two-thirds reported no reduction in crew sizes.

COVID-19 Impacts Processor Survey

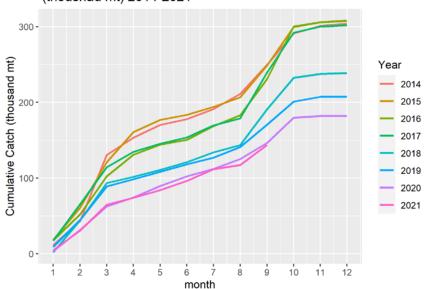


- Estimated COVID-19 mitigation costs to processing industry were \$70 million in efforts.
 - Travel and quarantine costs represented over half of the costs.
- Half reported a reduction in workforce.
- Half reported either a minor or major change in product mix and anticipate further changes in 2021.

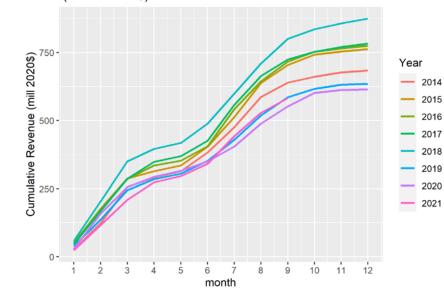
In-season Ex-Vessel Harvest and Revenue Estimates for 2021



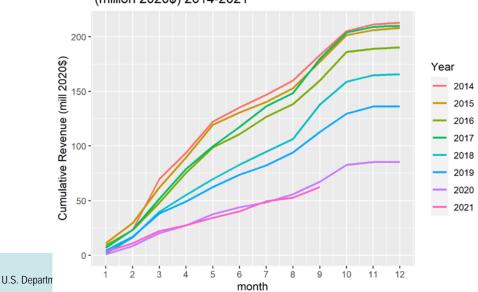
(thousnad mt) 2014-2021



BSAI Groundfish Cumulative Estimated Revenue (million 2020\$) 2014-2021

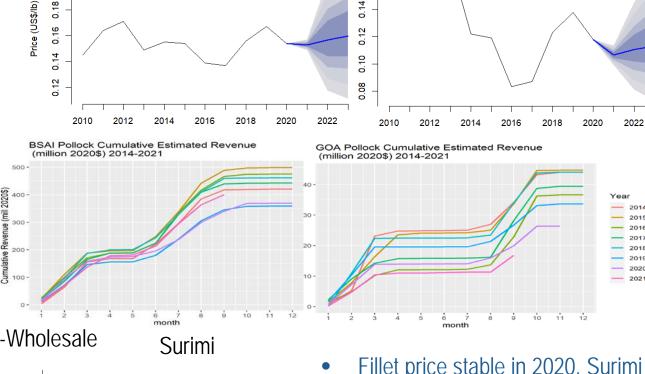


GOA Groundfish Cumulative Estimated Revenue (million 2020\$) 2014-2021



Pollock

- Decreases in 2020 exvessel prices.
- 2021 ex-vessel prices projected to be stable or decrease.
- Year-over-year revenue changes largely driven by catch volumes.
 - Up in BSAI
 - Down in GOA

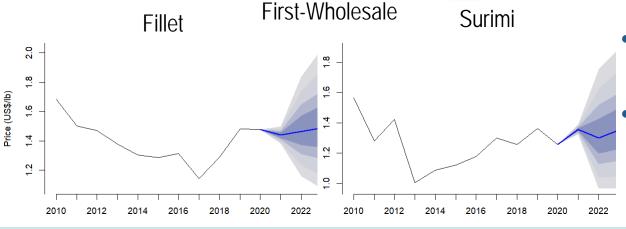


BSAI shoreside Ex-vessel Price/lb

o

0.14

2



0.18

Fillet price stable in 2020. Surimi prices down a bit but still strong. H&G prices decreased.

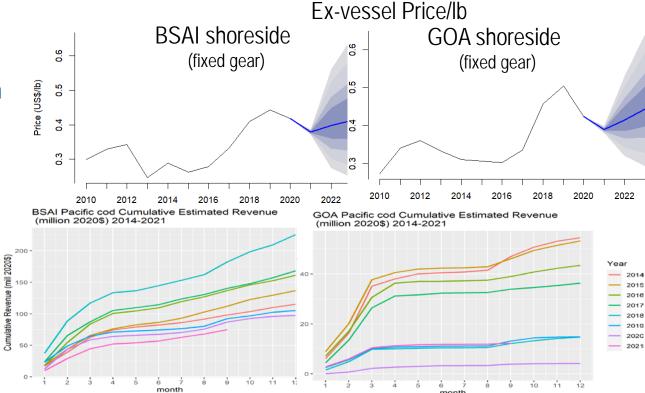
GOA shoreside

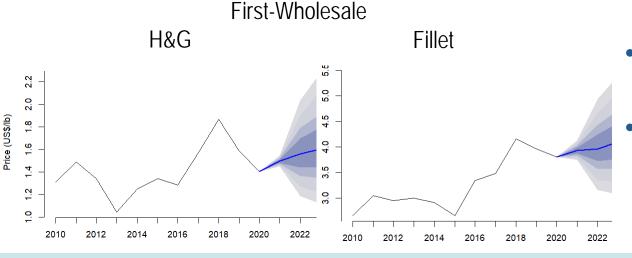
First-wholesale prices for 2021 show price stable for fillets and H&G, Rebound in prices for surimi. Decreasing price for roe.



Pacific cod

- Ex-vessel prices decreased in 2020 across all sectors and regions.
- Prices expected to decrease (fixed) or flat (trawl) in 2021.
- YoY changes largely driven by changes in volume.
 - Down in BSAI
 - Up in GOA



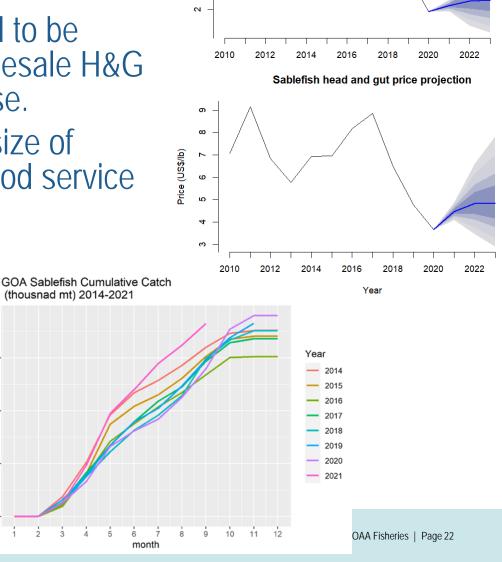


- First-whole prices for fillets and H&G decreased in 2020 and expected to rebound in 2021.
- 2021 prices to be at approximately 2017/2018 levels and remain strong relative to historical levels.



Sablefish

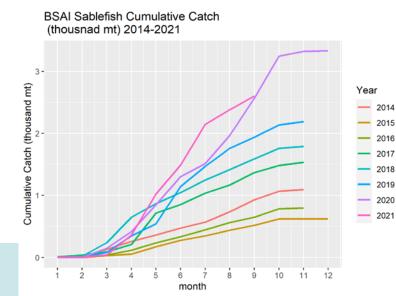
- Catch volumes are up in 2021 for both BSAI and GOA.
- Ex-vessel prices are estimated to be stable or increasing. First wholesale H&G prices are estimated to increase.
- Low prices driven by small in size of average fish and decreased food service demand.



Price (US\$/lb)

(thousnad mt) 2014-2021

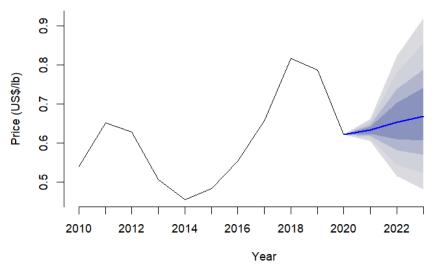
Cumulative Catch (thousand mt)

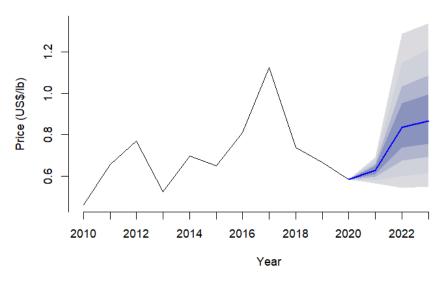


Flatfish

Yellowfin (BSAI) head and gut price projection

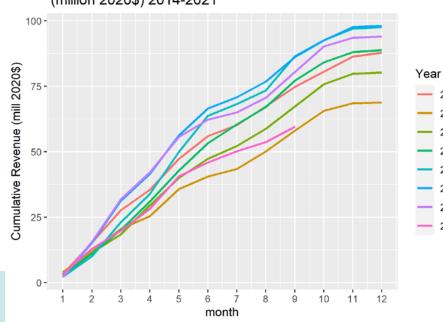
Arrowtooth head and gut price projection

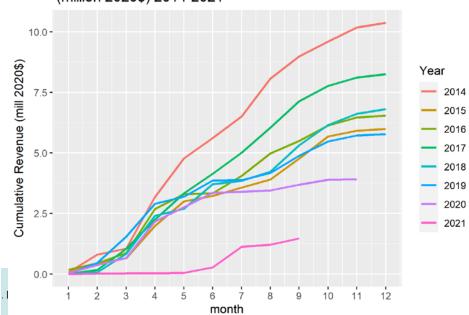




BSAI Flatfish Cumulative Estimated Revenue (million 2020\$) 2014-2021

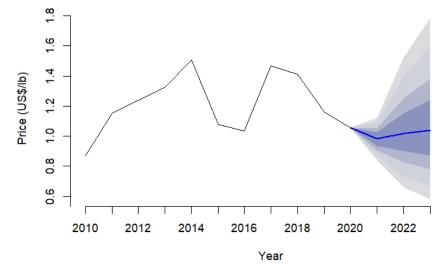
GOA Flatfish Cumulative Estimated Revenue (million 2020\$) 2014-2021



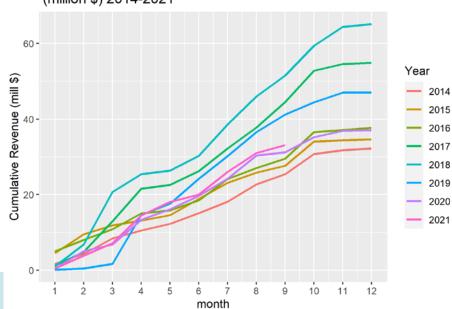


Atka

Atka mackerel head and gut price projection

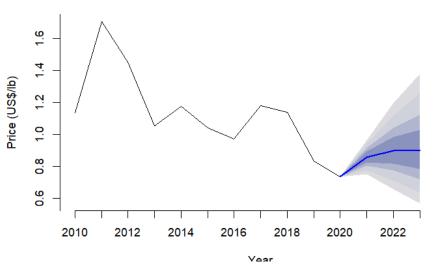


Other Groundfish Cumulative Estimated Revenue (million \$) 2014-2021

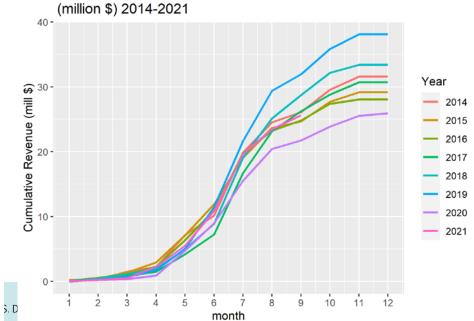


Rockfish

Rockfish head and gut price projection



Rockfish Cumulative Estimated Revenue





Economic Status Report, 2020

The Economic Status Report serves many purposes. Among them is to provide information to the Plan Team.

Please give us your feedback.

Ben.Fissel@noaa.gov