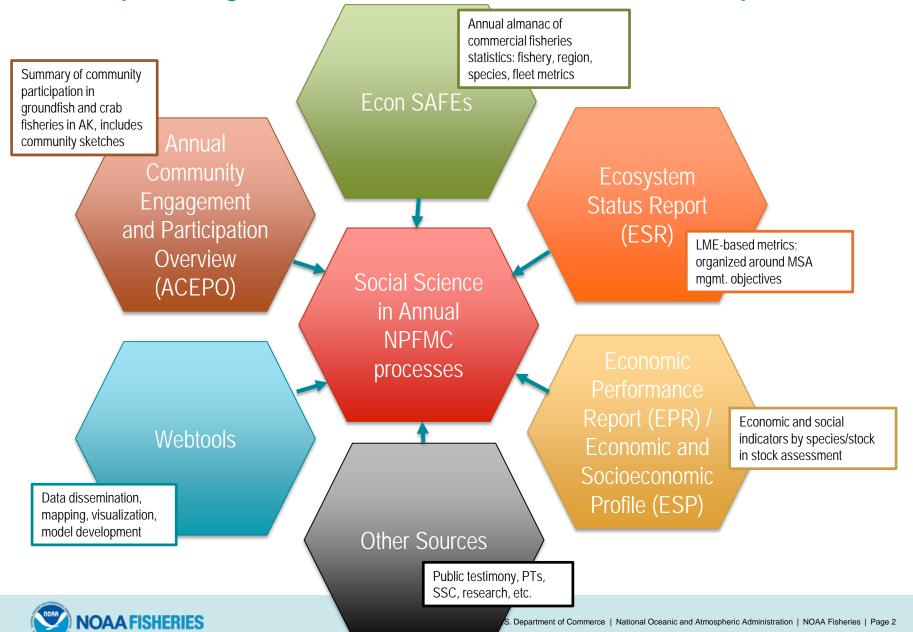


AFSC providing social science info into Annual NPFMC processes



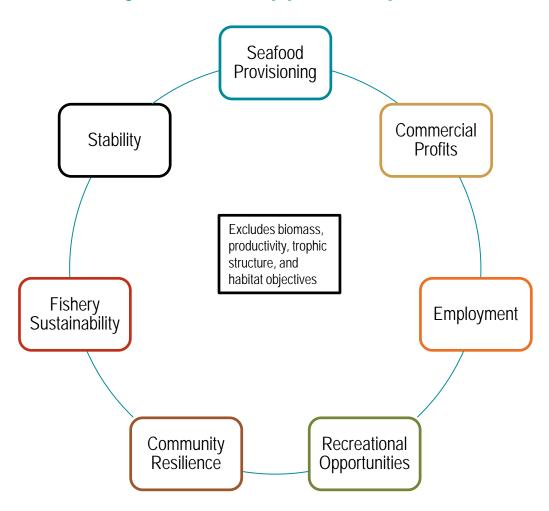
Economic Performance Reports (EPR) and Ecosystem and Socioeconomic Profiles (ESP)

BSAI EPRs (4)	GOA EPRs (2)	ESPs (6)
PollockFlatfish complexRockfish complexAtka mackerel	Flatfish complexRockfish complex	 GOA Pollock Sablefish St. Matthews Blue King Crab Red King Crab GOA p. cod BSAI p.cod

- EPRs provide a short (3-5 page) species and region specific economic reports for the stock assessments of species (complexes) with substantial commercial fisheries.
 - Provide a summary of key economic data covering three broad market categories: ex-vessel, first wholesale, and global markets.
 - Narrative and context for the state of markets.
- ESP socio-economic section are built off of original EPRs but revise the economic sections and includes more of a community focus.



Organizing framework for ESRs nationally (MAFMC/NEFSC-led): MSA objectives mapped to specific indicators





Program Contacts: Econ SAFEs and ACEPO

Groundfish



Ben Fissel

Crab

Brian Garber-Yonts

Social science and communities, ACEPO



Sarah Wise

Where to find?:

At this landing page eventually: https://www.fisheries.noaa.gov/alaska/ecosystems/economic-status-reports-gulf-alaska-and-bering-sea-aleutian-islands

AKFIN and data



Jean Lee



Program Contacts: Ecosystem Status Report (ESR) contributors



Ben Fissel

Landings volume, value, and unit value

School enrollment. subsistence activities



Sarah Wise

Where to find?:

Each contribution is LME-specific, and regional reports are eventually housed: https://access.afsc.noaa.gov/REFM/REEM/ec oweb/index.php





Jean Lee



Reese (Juneau)

Population trends, unemployment



Program Contacts: Economic Performance Reports (EPRs)

Sablefish (in ESP), GOA P.cod (in ESP), BSAI P.cod (in ESP), GOA Pollock (in ESP), Atka mackerel, BSAI Pollock, GOA flatfish,

BSAI flatfish, GOA rockfish, & BSAI rockfish



Ben Fissel

Where to find?:

Included within the text of the stock assessment or as an appendix. Most recent either on the <u>PT drafts website</u>, NPFMC site, or at this landing page eventually:

https://www.fisheries.noaa.gov/alaska/population-assessments/north-pacific-groundfish-stock-assessment-and-fishery-evaluation



Program Contacts: ESPs

ESP co-PI, Sablefish, GOA pollock, BSAI and GOA Cod



Ben Fissel



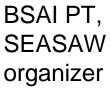
Brian Garber-Yonts

St. Matts

BKC, RKC



Alan Haynie






Steve Kasperski

Keeping acronyms straight (also IEAs) GOA PT, SEASAW participant



Marysia Szymkowiak (Juneau)



Sarah Wise

Where to find? (2019 versions):

Should be included as an appendix to the stock assessment, may be hard to find.

Sablefish (p. 157): https://archive.fisheries.noaa.gov/afsc/refm/stocks/plan_team/2019/sablefish.pdf

GOA pollock: https://meetings.npfmc.org/CommentReview/DownloadFile?p=caaa62af-89e7-4ba7-97a2-

f3c06066bc57.pdf&fileName=GOA_Pollock_ESP_Sept_2019.pdf

St. Matthews Blue King Crab (p.99): https://meetings.npfmc.org/CommentReview/DownloadFile?p=6ffde3ce-

67be-4139-b165-cbff9062da06.pdf&fileName=C4%206%20SMBKC%20SAFE%202019.pdf



Program Contacts: Web Development



Pacific States E-journal of Scientific Visualizations (PSESV) co-editor

Ben Fissel

MRSAM webtool



Chang Seung

Snapshots, Profiles, web mapping



Sarah Wise

Where to find?:

ESSR main landing page:

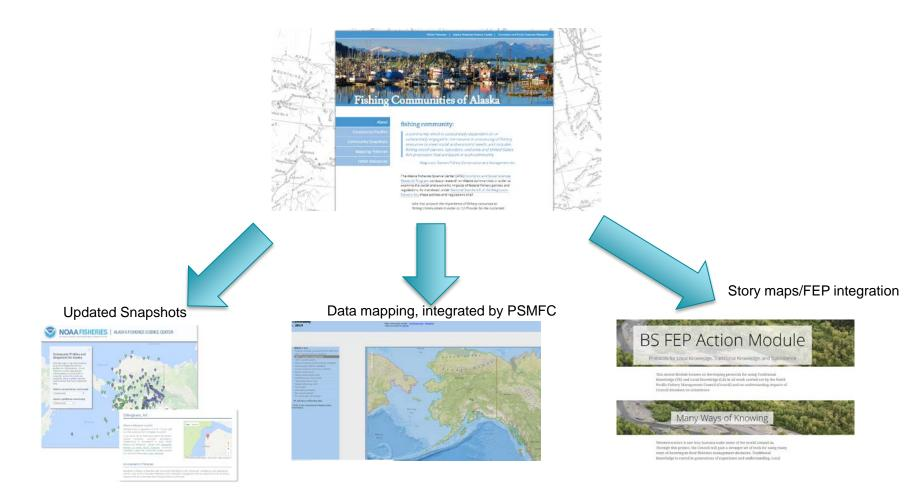
https://www.fisheries.noaa.gov/alaska/socioe conomics/alaska-economic-and-socialsciences-research Data and ESSR webmaster, PSESV



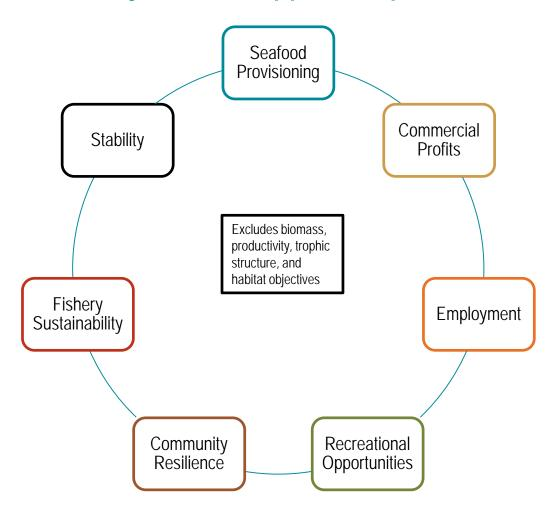
Jean Lee



New Fishing Communities of Alaska website in development



Organizing framework for ESRs nationally (MAFMC/NEFSC-led): MSA objectives mapped to specific indicators





Seafood Provisioning Indicators

- % Utilization (CSPM)
- Aggregate landings (SAFE)
- Catch (SAFE)
- Economic Indicators by eco-region Landings (ESR)
- FAO global production (SAFE)
- First-wholesale production (SAFE)
- International trade volume and value (SAFE)
- Number of processors (SAFE)
- Quota allocated to Catch Share Program (CSPM)
- Salmon and Halibut Subsistence Trends by eco-region (ESR)
- Vessel characteristics (SAFE)



Commercial Profits Indicators

- Aggregate revenue from Catch Share species (CSPM)
- Average price (SAFE, ESPs)
- Economic Indicators by eco-region Value and Unit Value (ESR)
- EDR data (SAFE)
- Ex-vessel price (SAFE)
- Ex-vessel value (SAFE)
- First-wholesale price (SAFE)
- First-wholesale value (SAFE)
- Gini Coefficient (CSPM)
- Revenue per active vessel (CSPM)
- Total roe per unit pollock catch (ESP)
- SMBKC % of total revenues (ESP)



Employment Indicators

- Crew weeks (SAFE)
- Fishing weeks (SAFE)
- Vessel counts and permits (SAFE, ESP)



Recreational Opportunities Indicators

- Saltwater Recreational Fishing by eco-region: Sport Fishing Harvest by functional group (no longer in ESR due to data lags)
- Saltwater Recreational Fishing Participation by eco-region: Number of anglers and fishing days (no longer in ESR due to data lags)



Community Resilience Indicators

- K–12 School Enrollment, Graduation and Dropout rates in Coastal Communities by eco-region (ESR)
- Trends in Human Population by eco-region (ESR)
- Trends in unemployment by eco-region (ESR)
- Community participation and engagement indicies for groundfish and crab fisheries (formerly SAFE, now ACEPO)
- Community local quotients for Groundfish and crab fisheries (ACEPO)
- % GOA pollock landings in Kodiak (local quotient or LQ, ESP)
- % of SMBKC landings in St. Paul (local quotient or LQ, ESP)
- Number of active processors (ESP)



Fishery Sustainability Indicators

- Active vessels (CSPM)
- Entities holding share (CSPM)
- Season length index (CSPM)
- Discards and PSC (ESR)



Stability Indicators

- Real Effective Exchange rate index (SAFE Report Card)
- Alaska's effective share of global pollock and cod catch (SAFE Report Card)
- Production Volume/Total catch (SAFE Report Card)
- Ex-vessel share of first-wholesale revenue (SAFE Report Card)
- AK resident share of shoreside ex-vessel value (SAFE Report Card)
- Share of shoreside value to top 5 communities (SAFE Report Card)
- Real first-wholesale value/fishing weeks (~RPUE, SAFE Report Card)



