Subsistence Harvests of Pacific Halibut in Alaska, 2016



Division of Subsistence Alaska Department of Fish and Game

Presentation to the North Pacific Fishery Management Council

Anchorage, AK December 2017

Project funded through a grant from the National Marine Fisheries Service: No. NA16NMF4370166

For the full study findings, see:

Fall, James A. and David Koster. 2018. Subsistence Harvests of Pacific Halibut in Alaska, 2016. Alaska Department of Fish and Game, Division of Subsistence Technical Paper No. 436. Anchorage.

Project Background

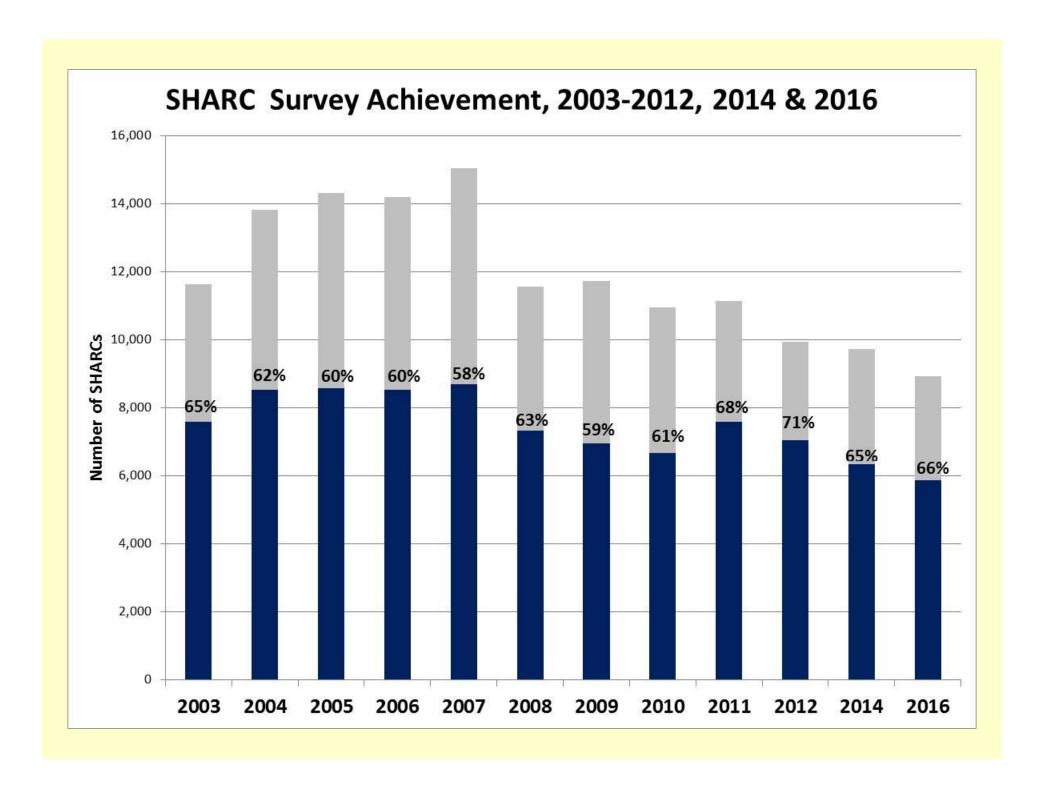
- New subsistence regulations in effect May 2003
- 118 communities and 123 tribes eligible, plus residents of designated rural areas
- Registration requirement (SHARC)
- Regulations have provision for collecting harvest data
- This report covers the 12th year of the harvest assessment program (harvests in 2016)
- Due to funding constraints, the project did not document 2013 or 2015 harvests and will not document 2017 harvests
- If funding available, could continue for 2018

Methods

- Mailed survey is primary data collection method; response voluntary
- Mailed to all persons holding SHARCs during 2016: 8,779
- Three rounds of mailings
- Supplemented by contacts & interviews in 5 communities in southeast and western AK
- Harvests of some non-SHARC holders (146) included in estimates
- Total target group = 8,925 potential fishers

Sample Achievement for 2016

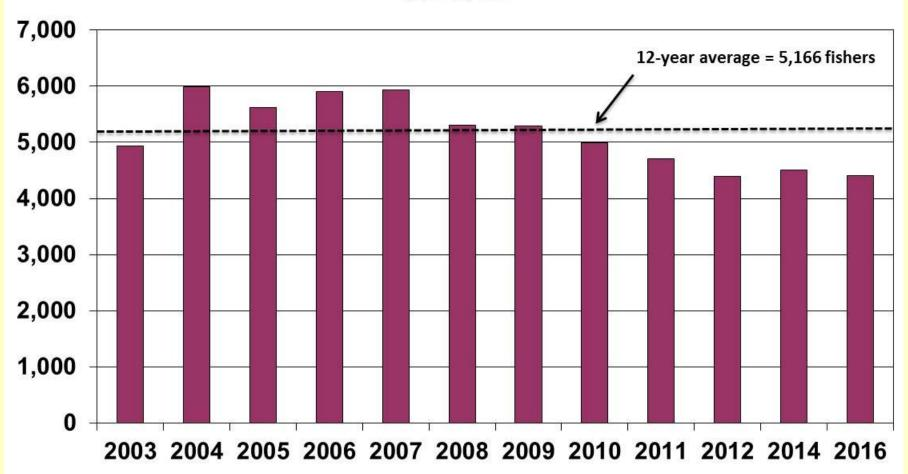
- **5,862 surveys returned**, of 8,925 potential fishers
- Sampling fraction of 66%
- **High rates of return** achieved in most larger communities with the most SHARCs issued

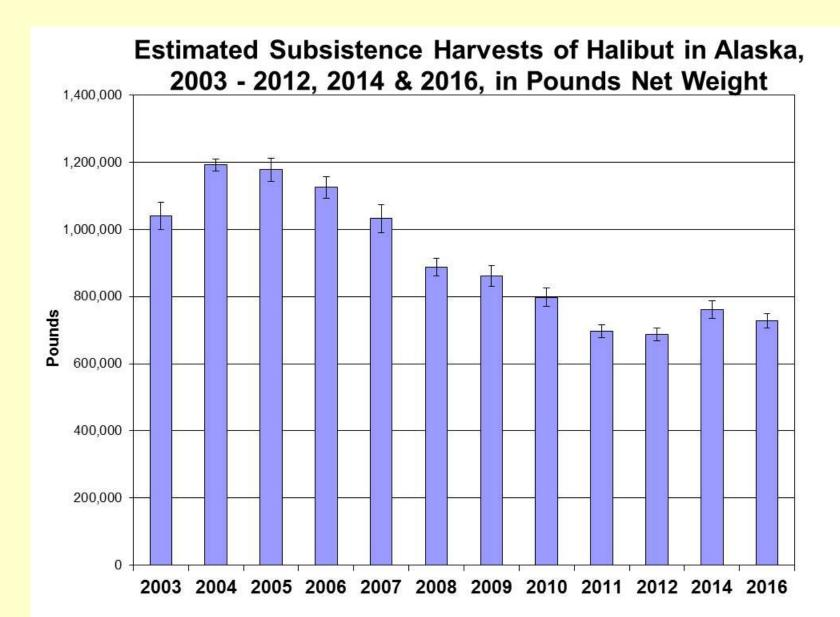


Study Findings: Halibut 2016

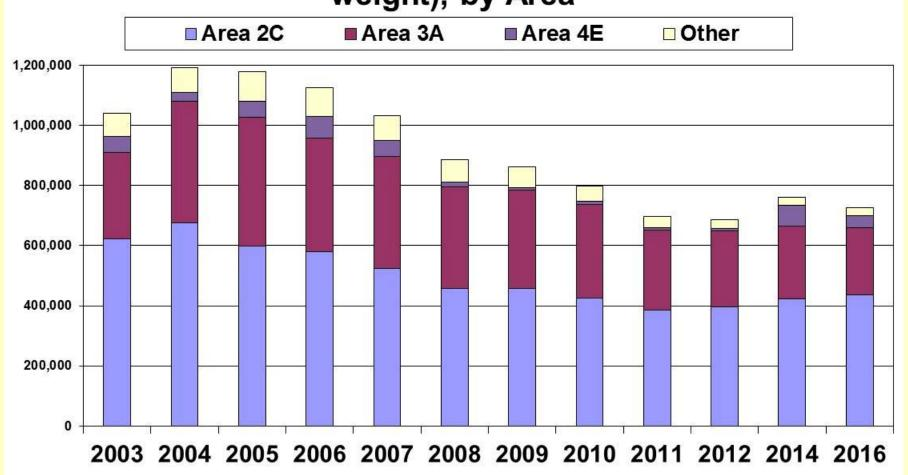
- Estimated number of subsistence fishers = 4,408
- Estimated subsistence harvest = **36,815** halibut
- Estimated subsistence harvest = **727,178 lbs** net weight (= 75% of round weight) (19.8 lbs/fish)
- 60% of harvest occurred in Area 2C (SE Alaska), 31% in Area 3A (SC Alaska), & 6% in Area 4E (East Bering Sea Coast)
- 75% of harvest taken with setline gear; 25% with hand-operated gear

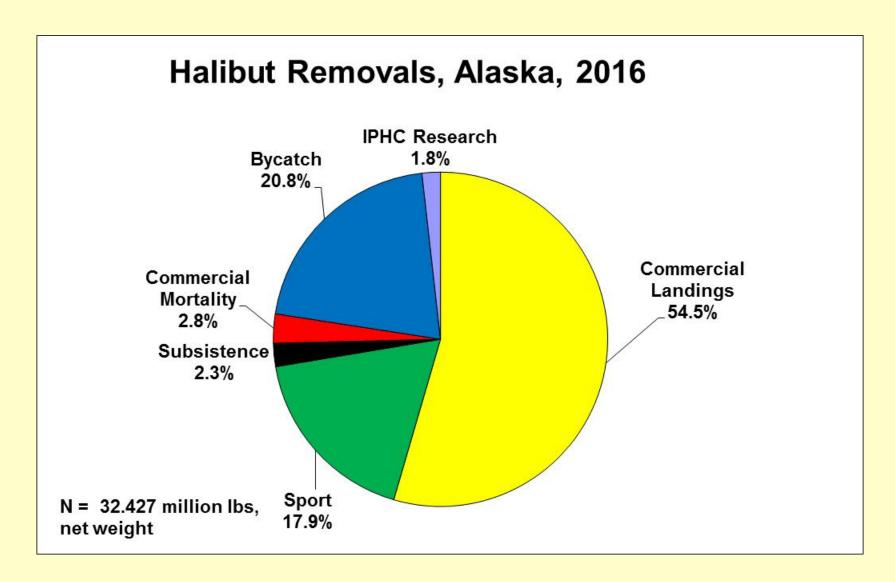
Estimated Number of Individuals Subsistence Fishing for Halibut in Alaska, 2003-2012, 2014 & 2016





Estimated Subsistence Harvests of Halibut in Alaska, 2003 - 2012, 2014 & 2016 (lbs net weight), by Area





• Subsistence harvests by area ranged from 6.4% in Area 2C to 0.4% in Area 3B

Conclusions: Harvest Survey, 2016

- Overall, 2016 harvest survey was a success: good response rates and overall reliable harvest estimates
- Can discern some general patterns in the fishery since the new regulations came into effect
- Reasons for trends in harvests (state, area, community) are complex and require further investigation
- Concerns about nonrenewal of SHARCs, especially in certain regulatory areas
- Need to supplement mailed SHARC survey with inperson survey in portions of Area 4
- Recommendation to continue harvest monitoring

For More Information

- Division of Subsistence Website:

 <u>www.subsistence.adfg.state.ak.us</u> and go to publications for draft final report
- Or: call us at 907-465-4147, or 465-3617, or 267-2353
- Or write: ADF&G, Division of Subsistence, 333 Raspberry Road, Anchorage, AK, 99518
- Or contact NMFS at: 1-800-304-4846 (option 2) or www.fakr.noaa.gov/ram/subsistence/halibut.htm