ECOSYSTEM

Climate and Oceanography Update

STATUS REPORT

Stephani Zador Elizabeth Siddon Ellen Yasumiishi

NPFMC Groundfish and Crab Plan Teams September 16, 2019

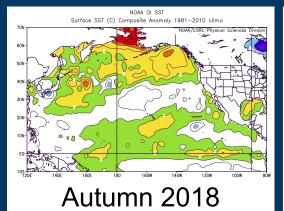


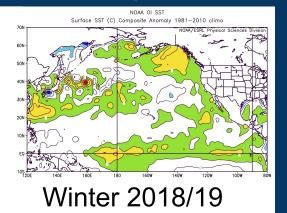


- 2019 climate and oceanography
- 2020 sea surface temperature forecasts

Sea Surface Temperature Anomalies

Warmth in north delayed freezing

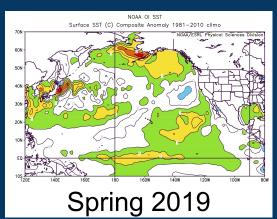


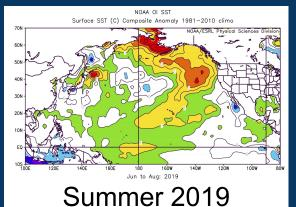


Bond

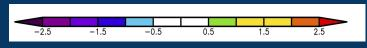
Modulation of temps, weak El Niño

Warm in EBS





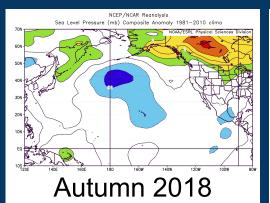
Increase in warming in EBS/GOA and PNW. Beginning positive PDO pattern

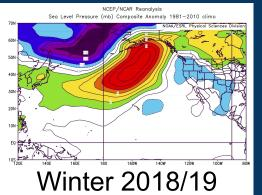


Sea Level Pressure Anomalies

Bond

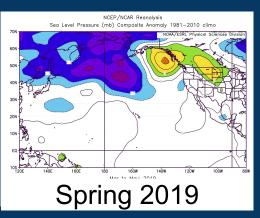
Suppressed storminess in GOA, related to development of warm SSTs

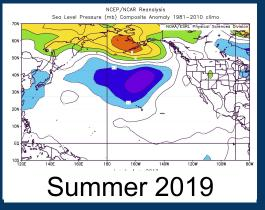




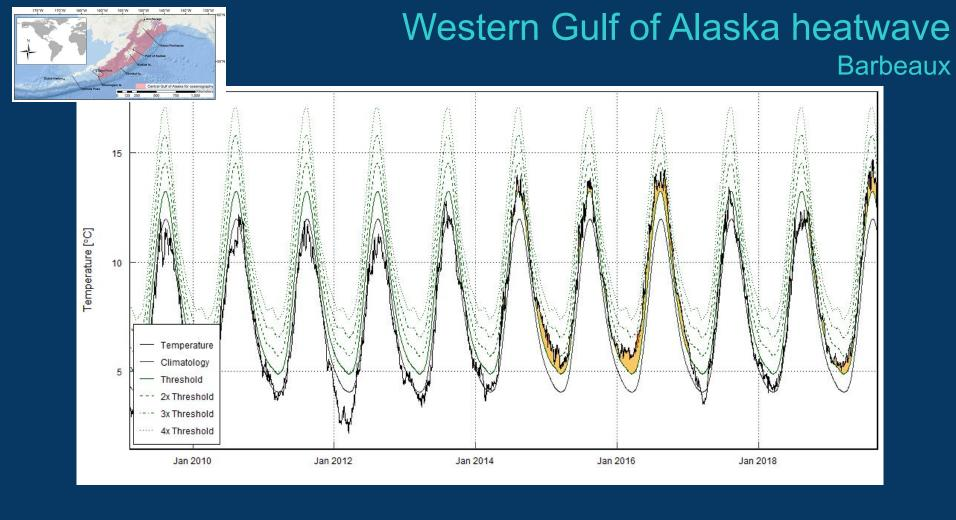
Highly unusual pattern with El Niño.
Strong S wind across Bering (2nd winter)

Promoted continuation of warm flow from S into EBS and WGOA



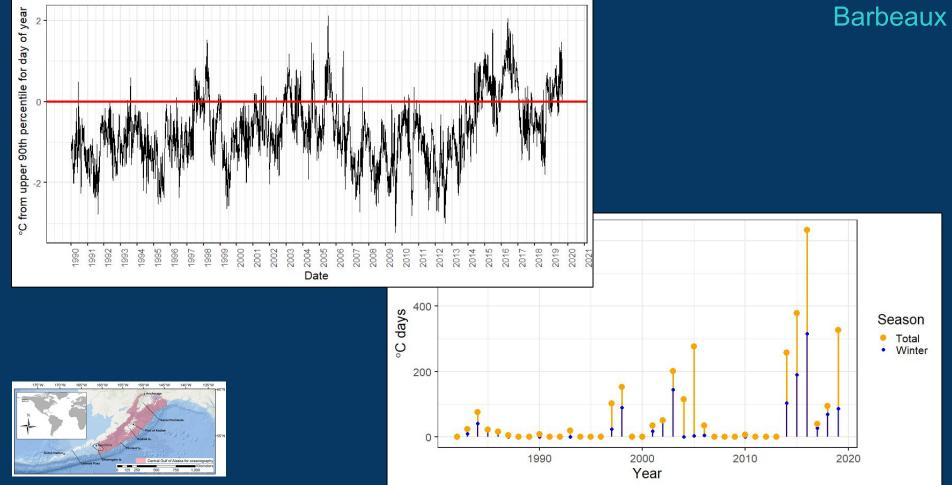


Suppressed storminess in BS/GOA, contributing to warmth

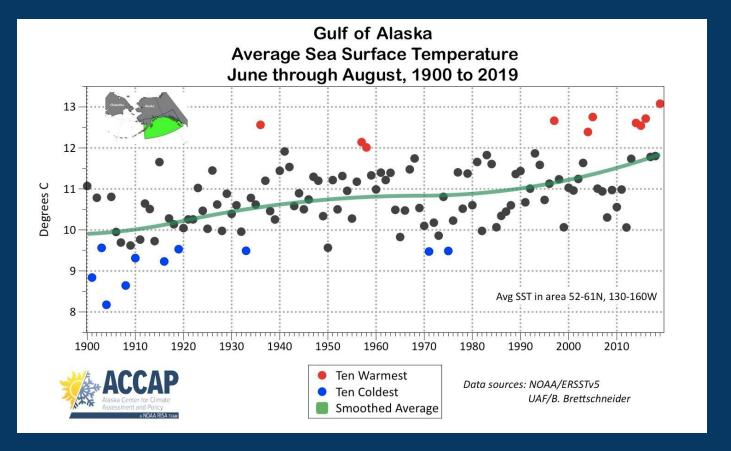


Western Gulf of Alaska heatwave





GOA Sea Surface Temperatures Thoman

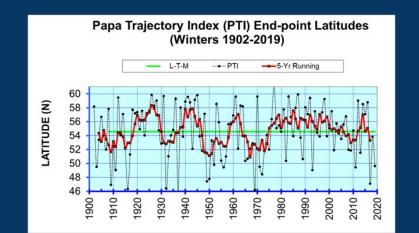


GOA Ocean Surface Currents – PAPA Trajectory Index

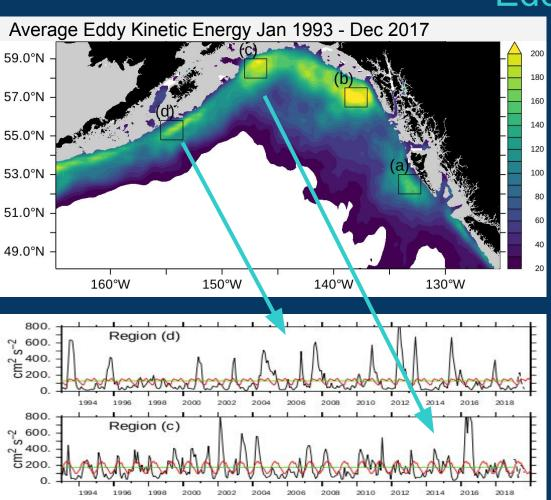
- 2019 PTI reflects wind shift from westerly to southerly
- Since 2005, ~5 yr periodicity

Stockhausen

- Simulated surface drifter released from Ocean Station PAPA Dec 1 for 90 days
- 2014-2016 trajectories similar (S wind anomalies, heatwave years)
- Directionality reflects wind patterns



Eddies in the Gulf of Alaska



Seasonal cycles:

Ladd

- (c) High EKE in spring (d) High EKE in fall
- (c) Strong persistent eddy in

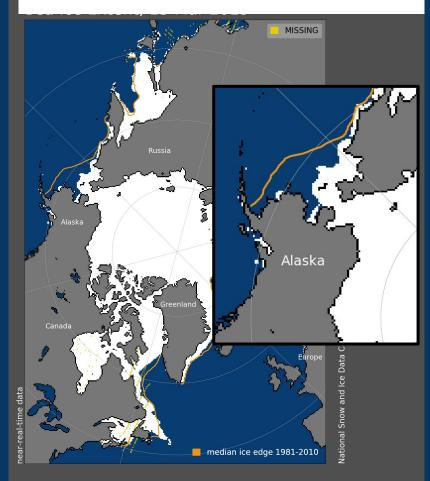
(d) Currently average

2016, currently average

E GOA: influenced by winds (climate and gap scale)

W GOA: influenced by propagation and intrinsic variability

Maximum Sea ice extent, 13 Mar 2019

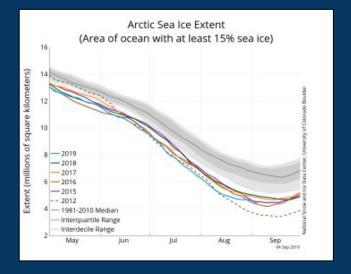


Arctic sea ice extent National Snow and Ice Data Center

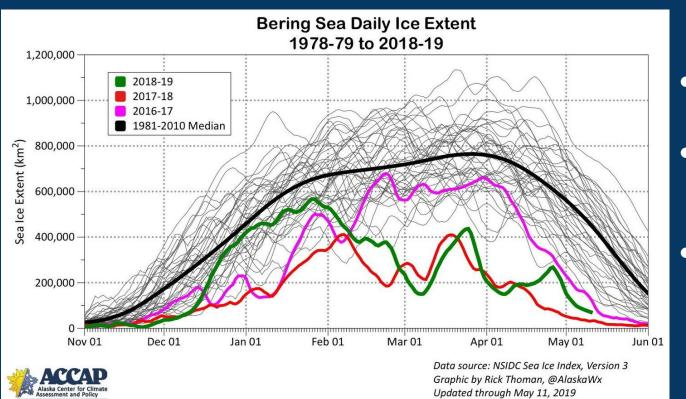
2019 on track with record low year (2012)



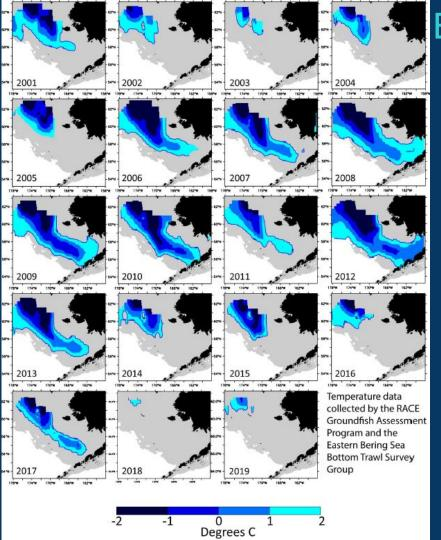




Bering Sea sea ice extent Thoman, Bond

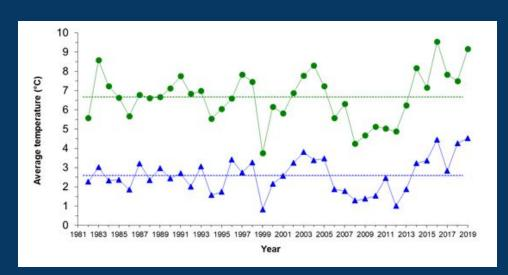


- Delayed freeze-up in Chukchi
- Late Dec cold, northerly winds increased ice
- Southerly winds in Feb during ice retreat, rather than typical advance

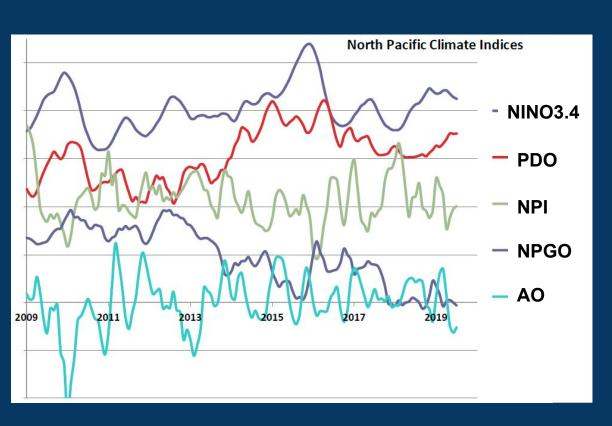


EBS cold pool and temperatures Overland, Ladd, Britt

- Second smallest cold pool in summer 2019
- Surface and bottom temps during the BT survey warm, similar to 2016



Climate Indices Bond



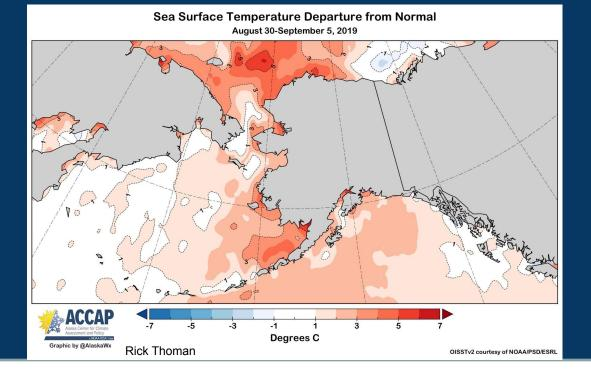
NINO3.4 - Weak to moderate El Niño event

PDO transition to positive, but not necessarily start of extended period

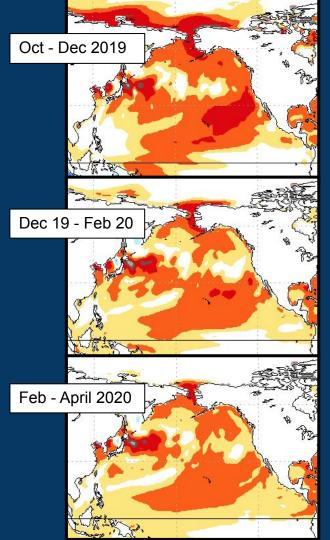
NPI reflects mostly high SLP in Aleutian Low area

NPGO implies weak west-wind drift in ENP and reduced flow into GOA

AO reflects high pressure in the Arctic



2020 Sea Surface Temperature Forecasts



SST Projections from the National Multi-Model Ensemble Bond

- Previous projections were warm, but not warm enough
- Projected continuation of warmth but reduced magnitude
- Warmest north of Kuroshio Extension
- Neutral ENSO projected

