NIOSH Update: Safety and Health in Alaska's Commercial Fishing and Seafood Processing Industries

Presented to the North Pacific Fishery Management Council April 4, 2018

Samantha Case Laura Syron







Center for Maritime Safety and Health Studies







- Brings focus to safety and health needs for maritime workers in:
 - Commercial fishing
 - Seafood processing
 - Aquaculture
 - Marine terminals
 - Shipyards
 - Marine transportation
- Works to understand problems and how to reduce them
- Collaborates with industry and workers



Outline

- Commercial fishing
 - Fatalities in the US and AK
 - Recent and ongoing projects
- Seafood processing
 - Offshore processing in AK
 - Onshore processing in AK
- Plans for 2018



Commercial Fishing Safety Research and Design Program

Epidemiology







Engineering







Health Communication









Collecting Data for Analysis

Marine casualty occurs



Coast Guard or local law enforcement investigates

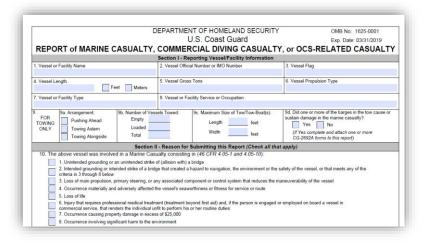


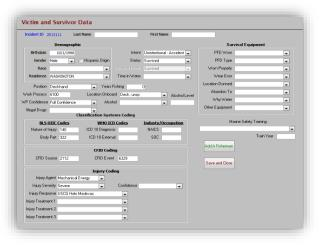
NIOSH reviews reports



Information entered into database

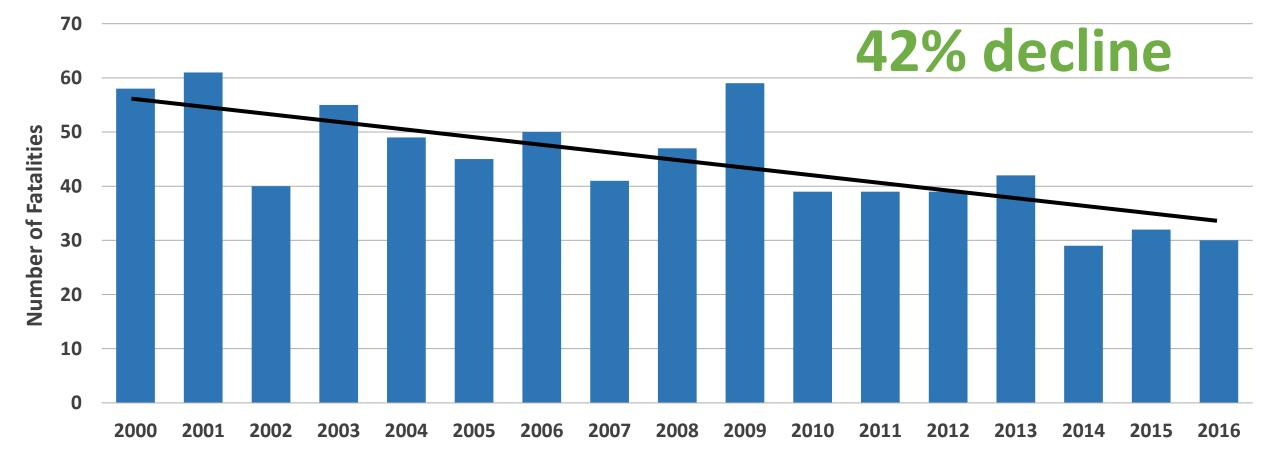






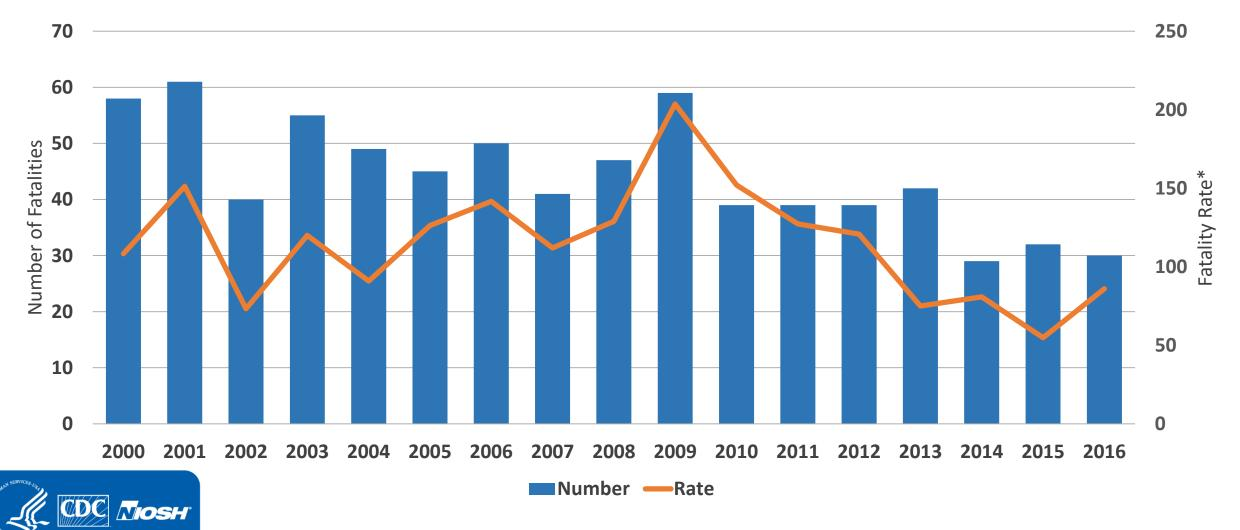


US Commercial Fishing Fatalities, 2000-2016 (755 Total)

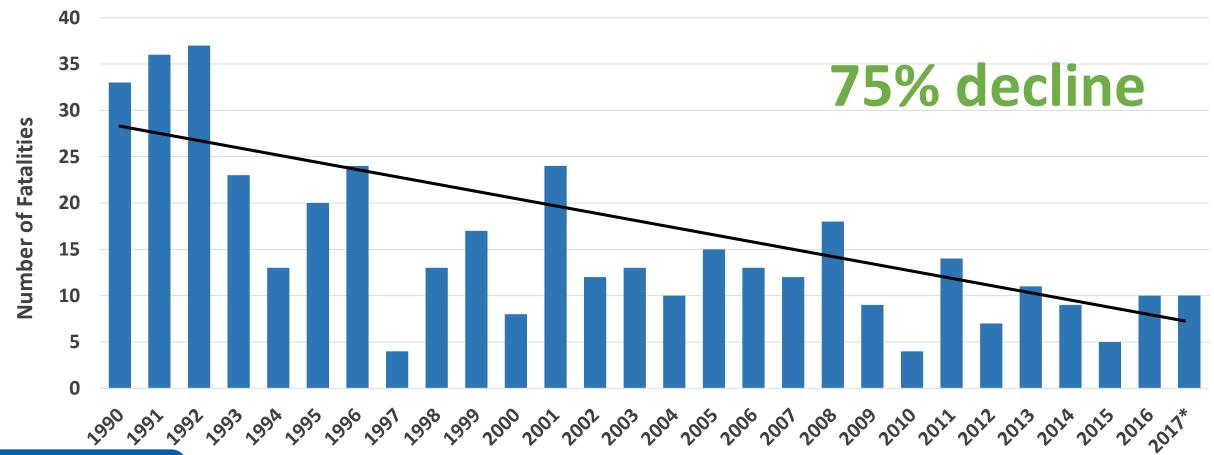




US Commercial Fishing Fatalities, 2000-2016 (755 Total)




Alaska Commercial Fishing Fatalities, 1990—2017 (424 Total)



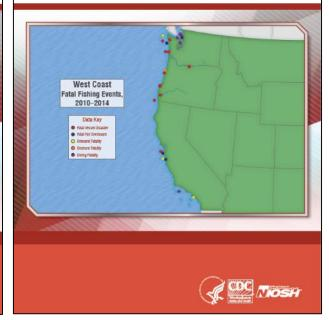


Updated Regional Summaries

Commercial Fishing Fatality Summary
■ Alaska Region ■

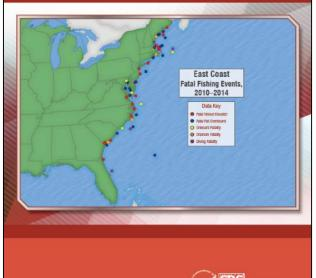


Commercial Fishing Fatality Summary
■ West Coast Region ■




Commercial Fishing Fatality Summary

• East Coast Region •



Commercial Fishing Fatality Summary

Gulf of Mexico Region





Surviving Fishing Vessel Sinkings



During 2000-2014:

- 187 fishing vessels sank or capsized in AK
- 617 total crewmembers were at risk



Surviving Fishing Vessel Sinkings

Prevent the sinking

- Avoid severe weather
- Ensure watertight integrity
- Maintain vessel's stability

Maintain lifesaving equipment

- Immersion suit
- Life raft
- VHF radio/EPIRB

Train and drill

- Take a marine safety training class
- Conduct monthly drills









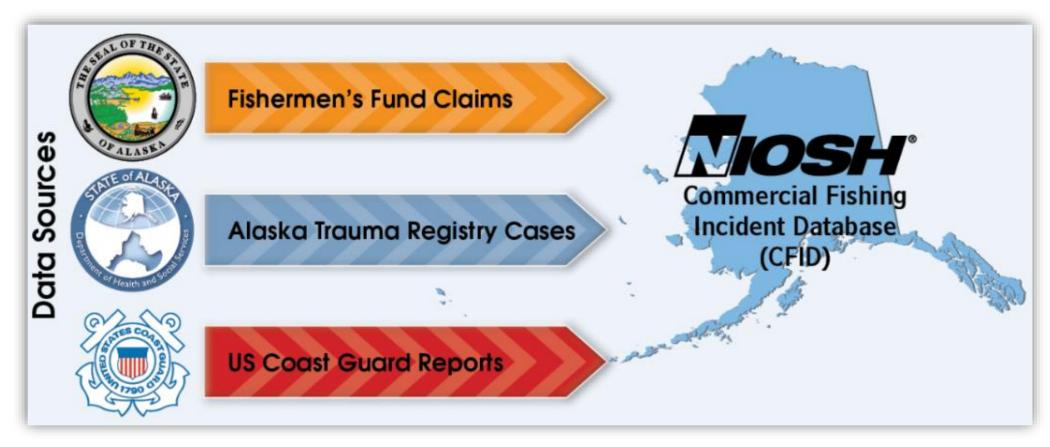
New Study to Increase E-Stop Adoption

- Capstan winch can cause fractures, amputations, even death
- Emergency stop device licensed for commercial use in 2007
- Available as retrofit and with new hydraulic winches
- Only ~2% of the Pacific Northwest seine fleet has an e-stop – why?





New Study to Investigate Nonfatal Injuries and Illnesses





Alaska's seafood processing industry





Outline

- Why research this industry?
- Study #1: Offshore processors
- Study #2: Onshore plant workers
- General conclusions



Why research Alaska's seafood processing industry?



High-hazard industry

Offshore regulators





Onshore regulator

State of Alaska
Occupational Safety
and Health Section

- All 3 regulators have:
 - Classified the seafood processing industry as high-hazard
 - Local emphasis programs

High-risk for injuries & illnesses

Fatalities in 2016

- NIOSH: Alaska Occupational Injury Surveillance System
 - No fatalities among offshore processors
 - 5 fatalities in onshore plants

Nonfatal injuries & illnesses in 2016

- BLS & State of Alaska: Survey of Occupational Injuries and Illnesses
 - All-industry rate: 39 per 1,000 FTEs
 - Broad "food manufacturing" industry rate: 88 per 1,000 FTEs
 - Seafood processing: > 90% of all food manufacturing workers



Importance of prevention

- Nonfatal conditions can be severe and result in:
 - Medical costs
 - Lowered productivity
 - Lost worktime and wages
 - Lowered quality of life
 - Disability







Study # 1



Traumatic injuries among offshore processors, 2010 – 2015:

Analysis of US Coast Guard Reports





Results

- During 2010 2015:
 - One fatality
 - 304 nonfatal injuries
 - Average of 51 nonfatal injuries reported per year

- Unable to calculate injury rates for processors
 - Lack of workforce data by occupation



Nonfatal injury severity (n=296)

Serious 22 (8%) Professional medical treatment required.

Ex: Hand amputation; de-gloving; serious burns; broken ribs

Moderate 116 (39%) Professional medical treatment <u>may be</u> required.

Ex: Amputated finger; dislocated joint; severe sprain/strain

Minor

158 (53%)

No professional medical treatment required.

Ex: Cuts; bruises; sprain/strain



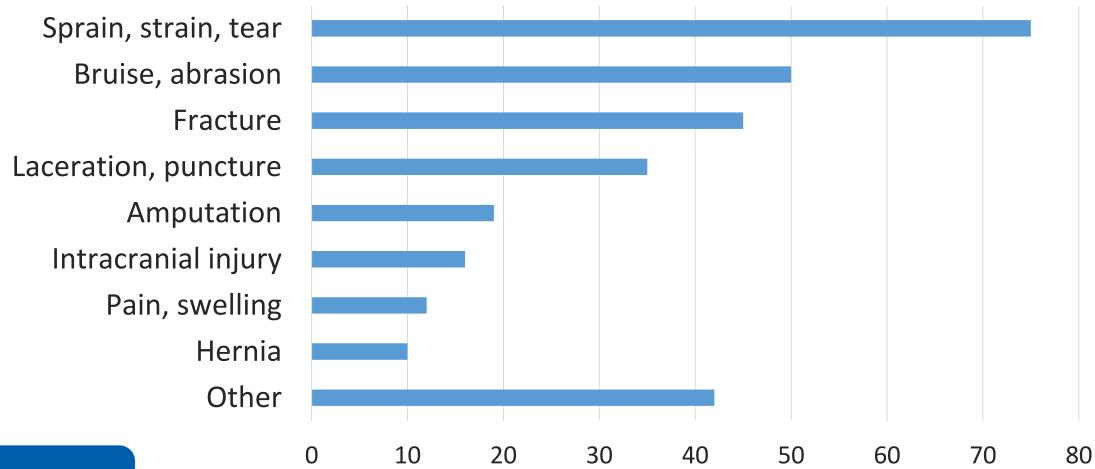
Injury response (n=181)

- Coast Guard medical evacuation (8)
- Vessel returned to shore immediately (16)
- Vessel moored, to clinic immediately (21)
- Initial treatment on vessel, followed by:
 - Clinical treatment (68)
 - Continuing work (59)
 - Returning home (9)



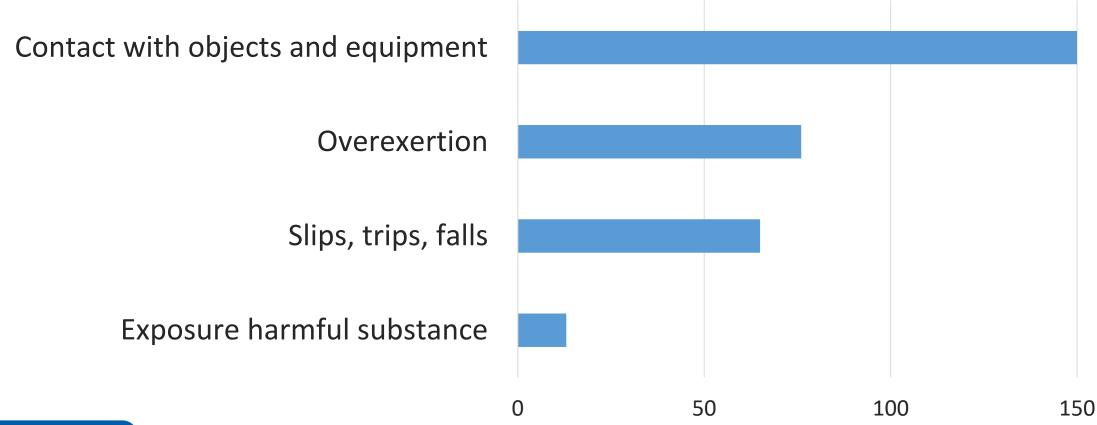


Nature of injury (n=304)





Event/exposure resulting in injury (n=304)





Body part affected (n=304)

Shoulder, Arm, Hand 122 (40%)

Back, Chest, Abdomen **75** (25%)

Leg, Foot **54** (18%)



Multiple Parts 11 (3%)

Body Systems 3 (1%)



Study # 2



Injuries and illnesses among onshore workers, 2014 - 2015:

Analysis of workers' compensation claims





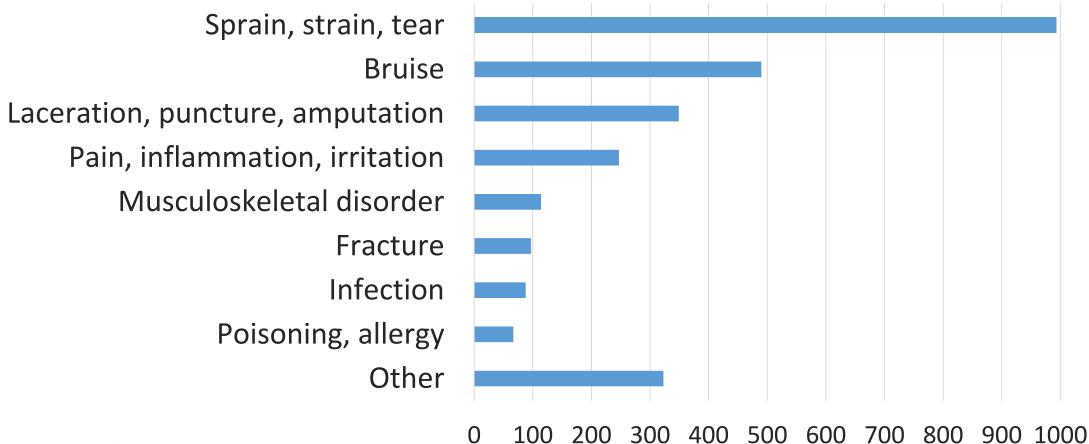
Workers' compensation claims: Nonfatal injuries/illnesses in Alaska, 2014 and 2015

	# Claims	Average annual claim rate per 1,000 workers
All industries	37,240	44
Onshore seafood processing	2,889	63

Rate Ratio: 1.42 (95% CI: 1.37 - 1.48)



Nature of injury or illness (n=2,768)





Event/exposure resulting in injury or illness (n=2,738)

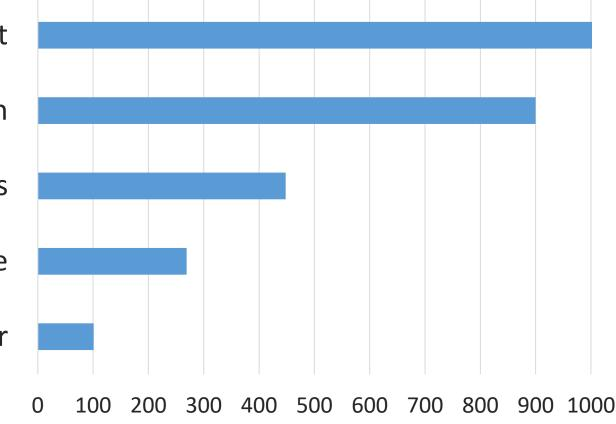
Contact with objects and equipment

Overexertion, repetitive motion

Slips, trips, falls

Exposure harmful substance

Other





Body part affected (n=2,829)

Shoulder, Arm, Hand 1,212 (43%)

Back, Chest, Abdomen 578 (20%)

Leg, Foot **511** (18%)

Head, Face, Neck **355** (13%)

Multiple Parts 108 (4%)

Body Systems **65** (2%)



General Conclusions



Hazards to target for injury & illness prevention

- Vessels
 - 1. Overexertion from lifting and lowering
 - 2. Struck by: Equipment and falling boxes
 - 3. Slips, trips, and falls
 - 4. Caught in machinery

- Onshore plants
 - 1. Overexertion from lifting, lowering, pushing, and pulling
 - 2. Struck by: Trays, fish (fresh/frozen), and boxes/bags
 - 3. Slips, trips, and falls
 - 4. Exposure to harmful substances
 - 5. Repetitive motion



- Preventing musculoskeletal injuries to workers' upper extremities (e.g., sprains, strains, tears, MSDs) is paramount
- Ergonomic solutions could be developed, implemented, and evaluated





Plans for 2018

Develop products

Expand partnerships

Promote safety solutions





