Climate Change Scenario Planning

A brief overview

Dr. Kirstin Holsman NOAA AFSC, Seattle, usa



TERGOVERNMENTAL PANEL ON CLIMATE CHARGE WMG

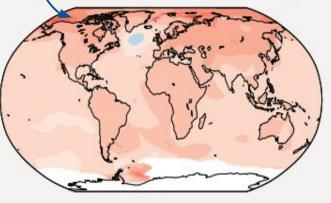
Warming in the Arctic is 2-3 x global average

1.07°C of "Global mean warming" = Warming of 2-3°C in the Arctic

"Arctic Amplification"

a) Annual mean temperature change (°C) at 1 °C global warming

Warming at 1 °C affects all continents and is generally larger over land than over the oceans in both observations and models. Across most regions, observed and simulated patterns are consistent. Observed change per 1 °C global warming



INTERGOVERNMENTAL PANEL ON Climate change

Check for updates

communications

earth & environment

ARTICLE

https://doi.org/10.1038/s43247-022-00498-3 OPEN

The Arctic has warmed nearly four times faster than the globe since 1979

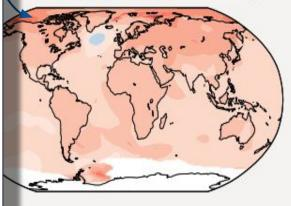
Mika Rantanen⊚^{1⊠}, Alexey Yu. Karpechko¹, Antti Lipponen⊚², Kalle Nordling^{1,3}, Otto Hyvärinen¹, Kimmo Ruosteenoja¹, Timo Vihma⊚¹ & Ari Laaksonen^{1,4}

In recent decades, the warming in the Arctic has been much faster than in the rest of the world, a phenomenon known as Arctic amplification. Numerous studies report that the Arctic is warming either twice, more than twice, or even three times as fast as the globe on average. Here we show, by using several observational datasets which cover the Arctic region, that during the last 43 years the Arctic has been warming nearly four times faster than the globe, which is a higher ratio than generally reported in literature. We compared the observed Arctic amplification ratio with the ratio simulated by state-of-the-art climate models, and found that the observed four-fold warming ratio over 1979–2021 is an extremely rare occasion in the climate model simulations. The observed and simulated amplification ratios are more consistent with each other if calculated over a longer period; however the comparison is obscured by observational uncertainties before 1979. Our results indicate that the recent four-fold Arctic warming ratio is either an extremely unlikely event, or the climate models systematically tend to underestimate the amplification.

lobal average "Arctic Amplification"

100

served change per 1 °C global warming

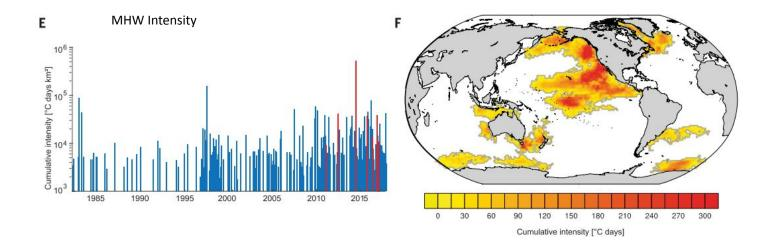


https://www.nature.com/articles/s43247-022-00498-3

Climate change : Marine Heatwaves

"We show that the occurrence probabilities of the duration, intensity, and cumulative intensity of most documented, large, and impactful MHWs have increased more than 20-fold as a result of anthropogenic climate change."

Pre-industrial (0°C GWL) = once every 100-1,000 y 1.5°C global warming = once every 10 - 100 y 3.0°C global warming = once every 1 - 10 y



High-impact marine heatwaves attributable to human-induced global warming Laufkötter et al. Science 369 (6511), 1621-1625. DOI: 10.1126/science.aba0690

[supporting effective adaptation] "to climate change depends on society's ability & willingness to anticipate the change, recognise its effects, plan to accommodate its consequences, & implement a coordinated portfolio of informed solutions" -- IPCCWGII Chp.3



Why do scenario planning now?

To gather & organize the information, tools, & support for navigating future change



What can be done? **Prediction, Planning, Preparing**



Holsman et al. in prep.

What can be done? Prediction, Planning, Preparing



Holsman et al. in prep.

Scenario planning can help support effective climate change adaptation Scenario planning can help support effective climate change adaptation

What is Scenario Planning?

- "Scenario planning is a strategy organizations use to consider possible future events so they can develop effective and relevant long-term plans."
- "Scenario planning differs from forecasting because it considers trend analyses and **qualitative** data in addition to examining **quantitative** data and past events."
 - "Regular and consistent scenario planning can help organizations allocate resources successfully, mitigate risks and decrease production costs."

https://www.indeed.com/career-advice/career-development/scenario-planning

Scenario planning

(figure from NPS)

Traditional planning

- Assumes the future will resemble the past
- Assumes high certainty in our ability to accurately predict the future
- Encourages a precise characterization of the future
- Leaves managers vulnerable to surprises in situations of high uncertainty

Scenario planning

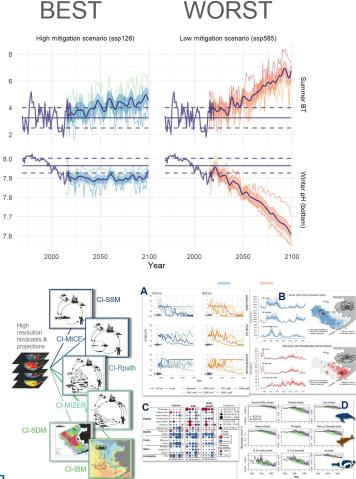
- Assumes the future will likely differ from the past
- Recognizes uncertainty and asks "what might happen?" in a rigorous and structured way
- Encourages broad and open-minded exploration of future possibilities and surprises
- Helps managers identify strategies that are robust to uncertainty



https://www.nps.gov/articles/000/overcoming-analysis-paralysis-through-better-climate-change-scenario-planning.htm

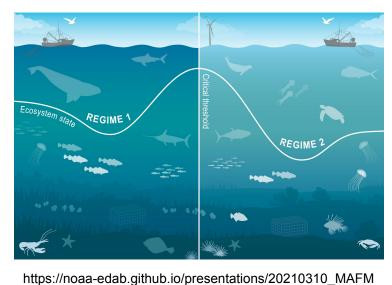
- **Quantitative scenarios:** The quantitative scenario approach looks at the best and worst cases by altering variables, assuming that key variables identified have fixed relationships.
- **Operational scenarios:** Operational, or event-driven, scenarios look at the effects a circumstance may have on an organization.
- **Normative scenarios:** Normative scenarios are a goal-oriented type of scenario planning often used to help organizations reach their desired operation.
- **Strategic management scenarios:** Also referred to as "alternative futures," this type of scenario focuses on the environment where decisions are made.
- **Probability-based scenarios:** Probability-based scenarios look at trends to determine the likelihood an event may occur.
- **Interactive scenarios:** Interactive scenarios describe the interaction with select variables or parties in a competitive "gaming" atmosphere.

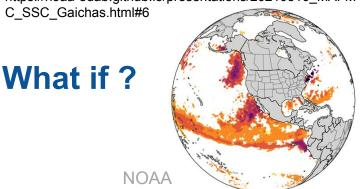
https://www.indeed.com/career-advice/career-development/scenario-planning



- **Quantitative scenarios:** The quantitative scenario approach looks at the best and worst cases by altering variables, assuming that key variables identified have fixed relationships.
- **Operational scenarios:** Operational, or event-driven, scenarios look at the effects a circumstance may have on an organization.
- **Normative scenarios:** Normative scenarios are a goal-oriented type of scenario planning often used to help organizations reach their desired operation.
- **Strategic management scenarios:** Also referred to as "alternative futures," this type of scenario focuses on the environment where decisions are made.
- **Probability-based scenarios:** Probability-based scenarios look at trends to determine the likelihood an event may occur.
- **Interactive scenarios:** Interactive scenarios describe the interaction with select variables or parties in a competitive "gaming" atmosphere.

https://www.indeed.com/career-advice/career-development/scenario-planning






- **Quantitative scenarios:** The quantitative scenario approach looks at the best and worst cases by altering variables, assuming that key variables identified have fixed relationships.
- **Operational scenarios:** Operational, or event-driven, scenarios look at the effects a circumstance may have on an organization.
- **Normative scenarios:** Normative scenarios are a goal-oriented type of scenario planning often used to help organizations reach their desired operation.
- **Strategic management scenarios:** Also referred to as "alternative futures," this type of scenario focuses on the environment where decisions are made.
- **Probability-based scenarios:** Probability-based scenarios look at trends to determine the likelihood an event may occur.
- Interactive scenarios: Interactive scenarios describe the interaction with select variables or parties in a competitive "gaming" atmosphere.

https://www.indeed.com/career-advice/career-development/scenario-planning

How do we get to our target(s)?

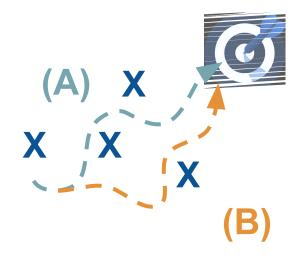


- **Quantitative scenarios:** The quantitative scenario approach looks at the best and worst cases by altering variables, assuming that key variables identified have fixed relationships.
- **Operational scenarios:** Operational, or event-driven, scenarios look at the effects a circumstance may have on an organization.
- **Normative scenarios:** Normative scenarios are a goal-oriented type of scenario planning often used to help organizations reach their desired operation.
- **Strategic management scenarios:** Also referred to as "alternative futures," this type of scenario focuses on the environment where decisions are made.
- **Probability-based scenarios:** Probability-based scenarios look at trends to determine the likelihood an event may occur.
- Interactive scenarios: Interactive scenarios describe the interaction with select variables or parties in a competitive "gaming" atmosphere.

https://www.indeed.com/career-advice/career-development/scenario-planning

Given different futures...

How do we get to our target(s)?



Participatory and inclusive approaches



Holistic solutions emerge from a plurality of perspectives

Keywords: Ecosystem-based management Participatory research Conceptual models Directed graphs Stakeholder enzagement The Barents Sea ecosystem components and services are under pressure from climate change and other anthropogenic impacts. Following an Ecosystem-based management approach, multiple simultaneous pressures are addressed by using integrative strategies, but regular prioritization of key issues is needed. Identification of such priorities is typically done in a 'scoping' phase, where the characterization of the social-ecological system is defined and discussed. We performed a scoping exercise using an open and flexible multi-stakeholder approach to build conceptual models of the Barents Sea social-ecological system. After standardizing vocabulary, a complex hierarchical model structure containing 155 elements was condensed to a simpler model structure containing a maximum of 36 elements. To capture a common understanding across stakeholder groups, inputs from the individual group models were compiled into a collective model. Stakeholders' representation of the Barents Sea social-ecological system is complex and often group specific, emphasizing the need to include social scientific methods to ensure the identification and inclusion of key stakeholders in the process. Any summary or simplification of the stakeholders' representation neglects important information. Some commonalities are highlighted in the collective model, and additional information from the hierarchical model is provided by multicriteria analysis. The collective conceptual stakeholder model provides input to an integrated overview and strengthens prioritization in Ecosystem-based management by supporting the development of qualitative network models. Such models allow for exploration of perturbations and can inform cross-sectoral management trade-offs and priorities

- Explore multiple conceptualizations of the system
- Don't aim for consensus
- No need to "drop" information
- Can be used to identify maladaptation
- Shared solutions emerge

Mikkelsen et al. in 2023 https://doi.org/10.1016/j.ocecoaman.2023.106724

Scenario Planning

Scenario Planning: An Introduction for Fishery Managers

Kathryn M. Frens and Wendy E. Morrison



U.S. Department of Commerce National Oceanic and Atmospheric Administration National Marine Fisheries Service

NOAA Technical Memorandum NMFS-OSF-9 July 2020 "Scenario planning is a flexible tool that has potential to help fisheries managers plan for a future that is full of uncertainty by **working with the uncertainty** rather than attempting to reduce it."

"Stakeholder engagement is at the core of scenario planning, and confers benefits that transcend the planning process."

"Inclusion of a **diverse group of stakeholders contributes a broad knowledge base** to the project and helps open lines of communication to various groups in the community."

"The ongoing nature of implementation means that all the **results of a scenario planning project may not be realized for a long time.** Scenario planning should be viewed as a long-term investment in resources management."

https://media.fisheries.noaa.gov/2020-09/OSF9%20_508_9.11.pdf

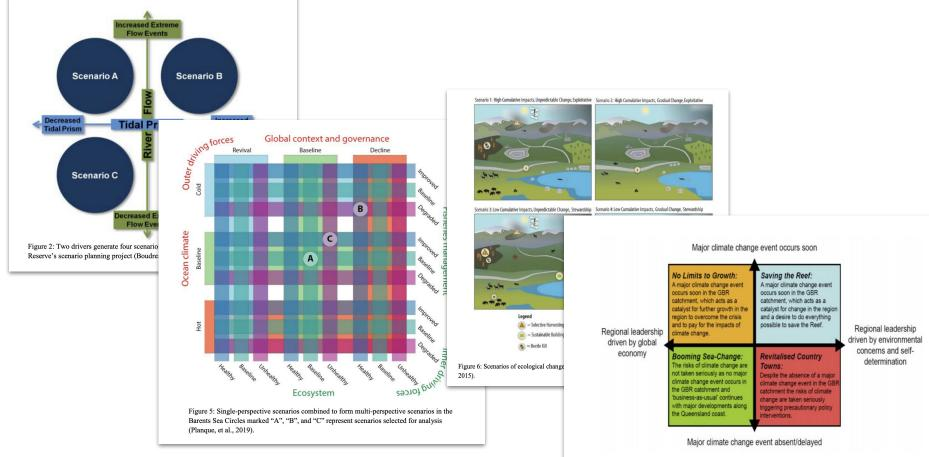
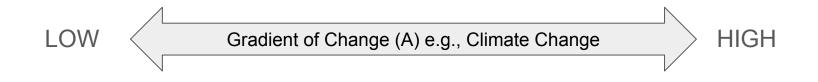
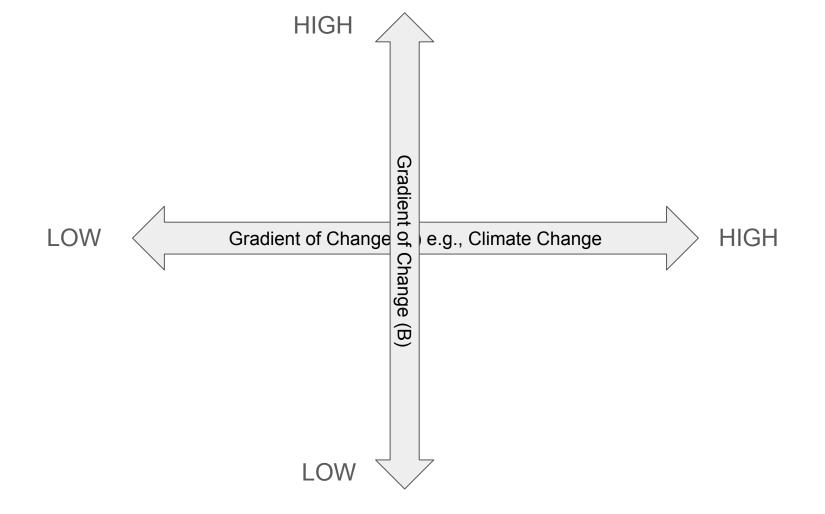


Figure 3: Two drivers combined to form four possible futures for the Great Barrier Reef catchment (Bohnet, Bohensky, Gambley, & Waterhouse, 2008).

https://media.fisheries.noaa.gov/2020-09/OSF9%20_508_9.11.pdf





Higher (inclusive) EBM

EBM

High amount of EBM Lower predictability High amount of EBM High predictability

Lower predictability/ High Climate Change

Predictability

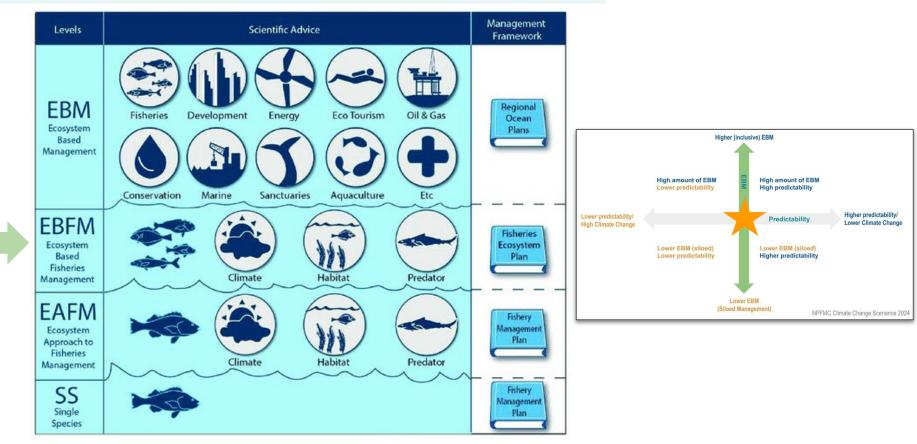
Higher predictability/ Lower Climate Change

Lower EBM (siloed) Lower predictability Lower EBM (siloed) Higher predictability

Lower EBM (Siloed Management)

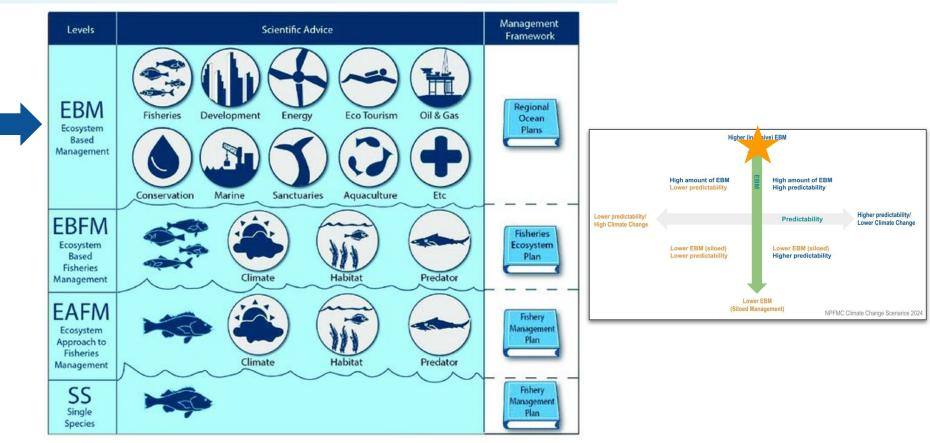
NPFMC Climate Change Scenarios 2024

Ecosystem Based Management



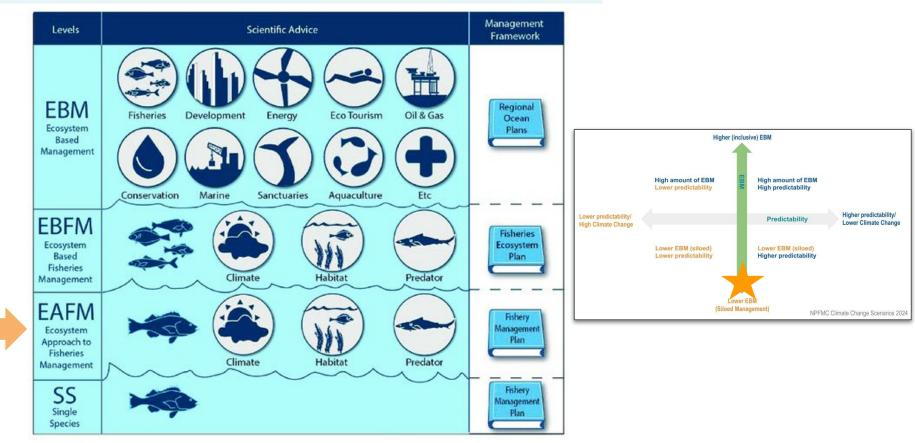
Dolan et al. 2016 https://doi.org/10.1093/icesjms/fsv242

Ecosystem Based Management



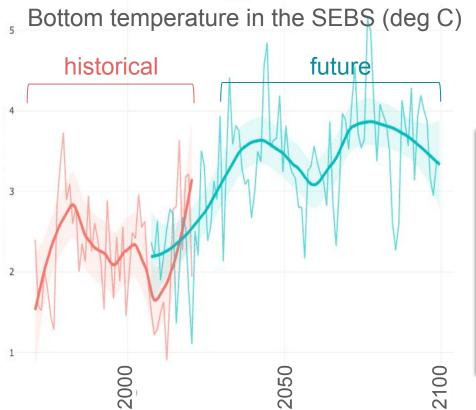
Dolan et al. 2016 https://doi.org/10.1093/icesjms/fsv242

Ecosystem Based Management

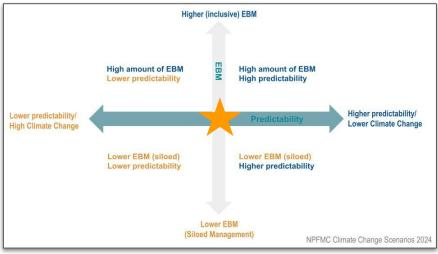


Dolan et al. 2016 https://doi.org/10.1093/icesjms/fsv242

Future climate conditions



Med. warming (RCP45) & medium predictability



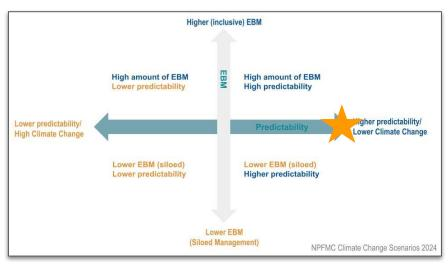
https://kkh2022.shinyapps.io/ACLIM2_indices/

Future climate conditions

historical future 3 2 2100 2000 2050

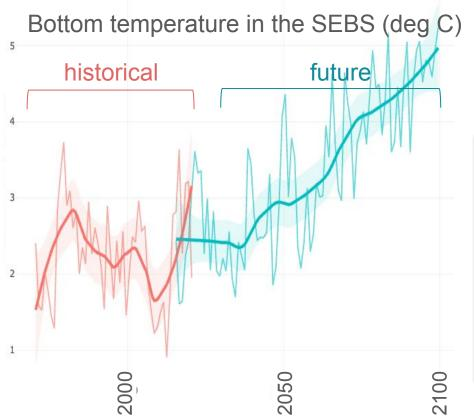
Bottom temperature in the SEBS (deg C)

Lower warming (SSP126) & higher predictability

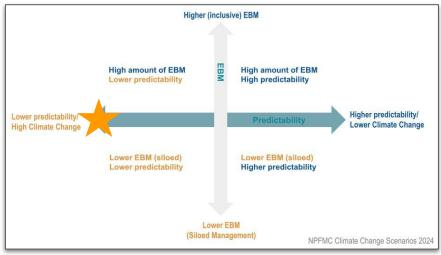


https://kkh2022.shinyapps.io/ACLIM2_indices/

Future climate conditions



High warming (SSP585) & lower predictability



https://kkh2022.shinyapps.io/ACLIM2_indices/

Step 1: Sce

Scenario 1: Current trajectory

Some progress toward ecosystem-based fisheries management (EBFM), significant climate change impacts, and moderate predictive capabilities

Climate change continues to disrupt ecosystems and fisheries. The management tools and policies in place are similar to those used in 2024. Forecasting and planning improve but capacity for adaptation varies widely across fisheries.

Step 2: Consider the best case scenario...

Scenario 2: Best of both worlds

Highly effective and inclusive ecosystem-based management (EBM), lowest potential climate change impacts, and strong predictive capabilities

While there are periodic climate shocks and extreme events, there are strong predictive capabilities, effective consideration of interactions between stocks and ocean users, and more lead time for planning.

Step 3: Now, consider if climate change impacts are severe...

Scenario 3: EBM and rapid change

Highly effective and inclusive ecosystem-based management (EBM), high climate change impacts, and low predictive capabilities

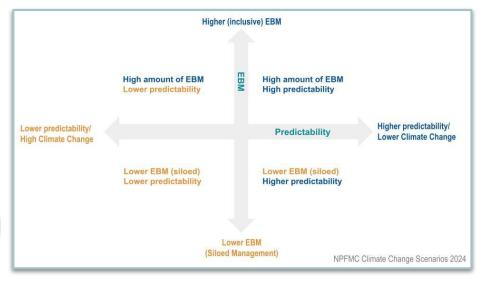
Managers are able to practice effective ecosystem-based management but climate change impacts are more severe than in Scenario 2. As a result, predictive capabilities are low and management is reactive.

Step 4: Now, consider if management is siloed...

Scenario 4: Siloed management and high challenges

Sector and stock specific management focus, extreme climate change impacts, and low predictive capabilities

Extreme climate events and market shocks are common and predictive capabilities are low. Management is reactive and focused on individual stocks, sectors, and fleets. The rapid rate of change creates instability for fisheries and communities.



Scenario 1: Current trajectory

Some progress toward ecosystem-based fisheries management (EBFM), significant climate change impacts, and moderate predictive capabilities

Climate change continues to disrupt ecosystems and fisheries. The management tools and policies in place are similar to those used in 2024. Forecasting and planning improve but capacity for adaptation varies widely across fisheries.

Step 2: Consider the best case scenario...

Scenario 2: Best of both worlds

Highly effective and inclusive ecosystem-based management (EBM), lowest potential climate change impacts, and strong predictive capabilities

While there are periodic climate shocks and extreme events, there are strong predictive capabilities, effective consideration of interactions between stocks and ocean users, and more lead time for planning.

Step 3: Now, consider if climate change impacts are severe...

Scenario 3: EBM and rapid change

Highly effective and inclusive ecosystem-based management (EBM), high climate change impacts, and low predictive capabilities

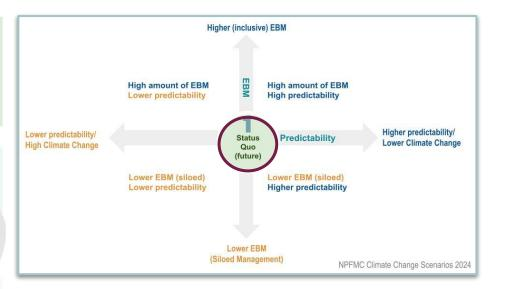
Managers are able to practice effective ecosystem-based management but climate change impacts are more severe than in Scenario 2. As a result, predictive capabilities are low and management is reactive.


Step 4: Now, consider if management is siloed...

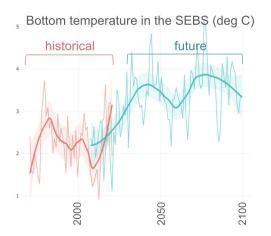
Scenario 4: Siloed management and high challenges

Sector and stock specific management focus, extreme climate change impacts, and low predictive capabilities

Extreme climate events and market shocks are common and predictive capabilities are low. Management is reactive and focused on individual stocks, sectors, and fleets. The rapid rate of change creates instability for fisheries and communities.







2

Scenario 1: Current trajectory

Some progress toward ecosystem-based fisheries management (EBFM), significant climate change impacts, and moderate predictive capabilities

Climate change continues to disrupt ecosystems and fisheries. The management tools and policies in place are similar to those used in 2024. Forecasting and planning improve but capacity for adaptation varies widely across fisheries.

Step 2: Consider the best case scenario...

Scenario 2: Best of both worlds

Highly effective and inclusive ecosystem-based management (EBM), lowest potential climate change impacts, and strong predictive capabilities

While there are periodic climate shocks and extreme events, there are strong predictive capabilities, effective consideration of interactions between stocks and ocean users, and more lead time for planning.

Step 3: Now, consider if climate change impacts are severe...

Scenario 3: EBM and rapid change

Highly effective and inclusive ecosystem-based management (EBM), high climate change impacts, and low predictive capabilities

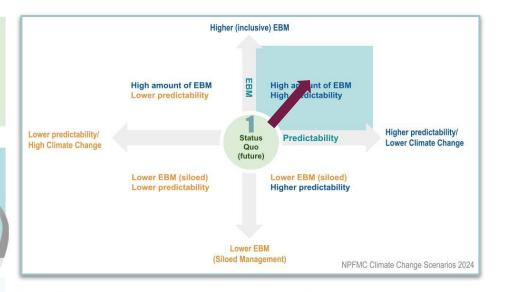
Managers are able to practice effective ecosystem-based management but climate change impacts are more severe than in Scenario 2. As a result, predictive capabilities are low and management is reactive.

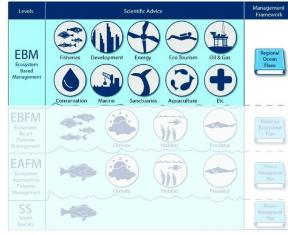
Step 4: Now, consider if management is siloed...

Scenario 4: Siloed management and high challenges

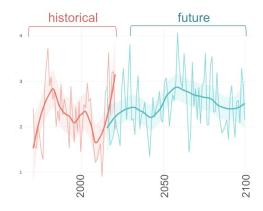
Sector and stock specific management focus, extreme climate change impacts, and low predictive capabilities

Extreme climate events and market shocks are common and predictive capabilities are low. Management is reactive and focused on individual stocks, sectors, and fleets. The rapid rate of change creates instability for fisheries and communities.





Bottom temperature in the SEBS (deg C)



2

3

Scenario 1: Current trajectory

Some progress toward ecosystem-based fisheries management (EBFM), significant climate change impacts, and moderate predictive capabilities

Climate change continues to disrupt ecosystems and fisheries. The management tools and policies in place are similar to those used in 2024. Forecasting and planning improve but capacity for adaptation varies widely across fisheries.

Step 2: Consider the best case scenario...

Scenario 2: Best of both worlds

Highly effective and inclusive ecosystem-based management (EBM), lowest potential climate change impacts, and strong predictive capabilities

While there are periodic climate shocks and extreme events, there are strong predictive capabilities, effective consideration of interactions between stocks and ocean users, and more lead time for planning.

Step 3: Now, consider if climate change impacts are severe...

Scenario 3: EBM and rapid change

Highly effective and inclusive ecosystem-based management (EBM), high climate change impacts, and low predictive capabilities

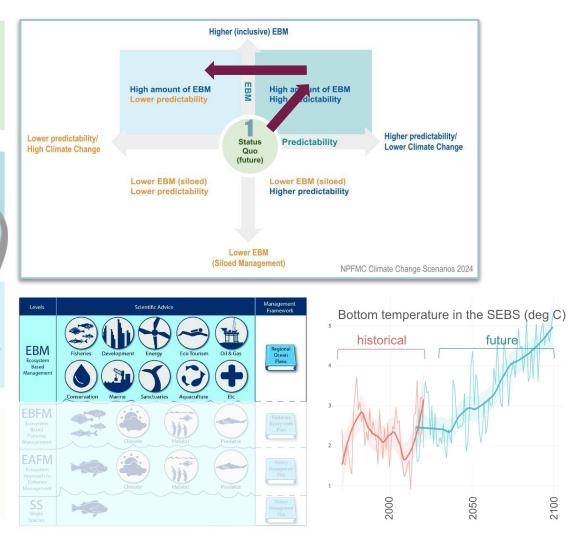
Managers are able to practice effective ecosystem-based management but climate change impacts are more severe than in Scenario 2. As a result, predictive capabilities are low and management is reactive.

Step 4: Now, consider if management is siloed...

Scenario 4: Siloed management and high challenges

Sector and stock specific management focus, extreme climate change impacts, and low predictive capabilities

Extreme climate events and market shocks are common and predictive capabilities are low. Management is reactive and focused on individual stocks, sectors, and fleets. The rapid rate of change creates instability for fisheries and communities.



2

3

Scenario 1: Current trajectory

Some progress toward ecosystem-based fisheries management (EBFM), significant climate change impacts, and moderate predictive capabilities

Climate change continues to disrupt ecosystems and fisheries. The management tools and policies in place are similar to those used in 2024. Forecasting and planning improve but capacity for adaptation varies widely across fisheries.

Step 2: Consider the best case scenario...

Scenario 2: Best of both worlds

Highly effective and inclusive ecosystem-based management (EBM), lowest potential climate change impacts, and strong predictive capabilities

While there are periodic climate shocks and extreme events, there are strong predictive capabilities, effective consideration of interactions between stocks and ocean users, and more lead time for planning.

Step 3: Now, consider if climate change impacts are severe...

Scenario 3: EBM and rapid change

Highly effective and inclusive ecosystem-based management (EBM), high climate change impacts, and low predictive capabilities

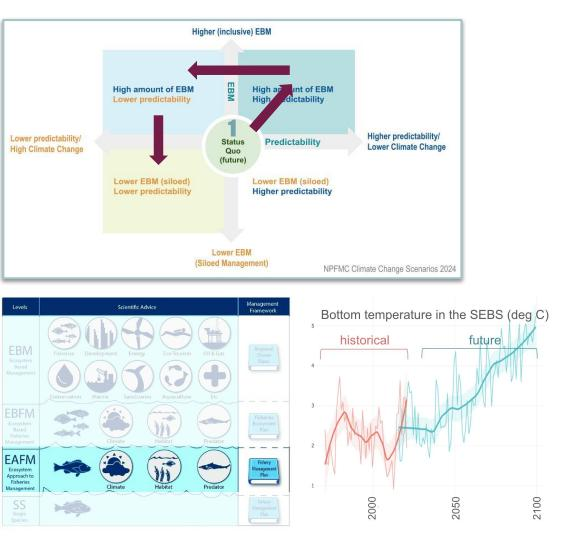
Managers are able to practice effective ecosystem-based management but climate change impacts are more severe than in Scenario 2. As a result, predictive capabilities are low and management is reactive.

Step 4: Now, consider if management is siloed...

Scenario 4: Siloed management and high challenges

Sector and stock specific management focus, extreme climate change impacts, and low predictive capabilities

Extreme climate events and market shocks are common and predictive capabilities are low. Management is reactive and focused on individual stocks, sectors, and fleets. The rapid rate of change creates instability for fisheries and communities.



How should I prepare?

- Bring your personal expertise and experiences to the workshop.
- **Come ready to share** ideas, brainstorm, listen to others, and connect dots in terms of possible mutual challenges and shared solutions.
- Plan to generate a diversity of considerations and responses (consensus is not the goal) to inform tradeoffs and design.



Discussion questions during the workshop:

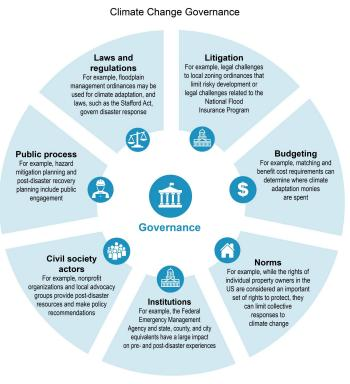
From your perspective:

- 1. What does climate resilience look like in each scenario?
- 2. What are the challenges to climate resilience?
- 3. What management tools and approaches could help?
- 4. What scientific tools and information could help?
- 5. What other assets and opportunities could help support climate resilience? (E.g., diverse knowledge sources, collaborative approaches, community and industry-led initiatives).
- 6. How can the Council support a robust and inclusive process for climate readiness planning?shocks

https://meetings.npfmc.org/CommentReview/DownloadFile?p=8e6125f5-7062-416d-aa00-66971dcf6c8b.pdf&fileName=Scenarios%20 and%20 Discussion%20 Guide.pdf&fileName=Scenarios%20 and%20 Discussion%20 Biscussion%20 Guide.pdf&fileName=Scenarios%20 and%20 Discussion%20 Biscussion%20 Biscussion%

What will we do with the outcomes?

- The results of discussions will be used to help connect dots and map out tools, policies, and information resources to help respond to and plan for climate change (from emergency response to long-term portfolio planning).
- With information organized for the Council (management), Agency, Fisheries, Communities, Individuals/families



https://nca2023.globalchange.gov/all-figures/#10

Types of Management Actions

Catch Quotas: Specify overfishing limits (OFL), allowable biological catch levels (ABC), and total allowable catch (TAC)

Gear Types and Seasons: identification of legal gear types, and seasons to distribute harvest in time to avoid ger conflicts, reduce bycatch and marine mammal interactions

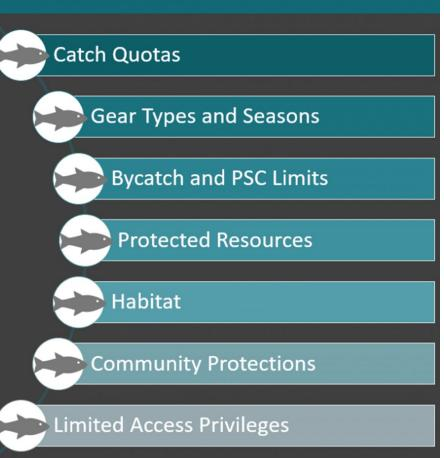
Bycatch and PSC: Bycatch and prohibited species catch limits, time/ area/gear type closures

Protected Resources: Time and area closures to protect critical areas, prey species limitations

Habitat: Description and identification of essential fish habitat for all managed species, gear/area closures to protect key areas

Community Protections: Harvest quota set asides for communities, regional delivery restrictions

Limited Access Privileges: Create limited access programs, sector allocations, rationalization privileges




What will we do with the outcomes?

- The results of discussions will be used to help connect dots and map out tools, policies, and information resources to help respond to and plan for climate change (from emergency response to long-term portfolio planning).
- With information organized for the Council (management), Agency, Fisheries, Communities, Individuals/families

Types of info. that may be identified may include (not limited to):

- Information on-ramps to enhance response and predictability
- Management measures to increase flexibility
- Scientific tools to increase predictability and characterize risks or benefits of alternative actions
- Governance, and teams to increase inclusive discussions and navigate climate shocks and potential climate conflicts
- Communication & processes to increase information exchange
- Financing tools to increase flexibility & response & help navigate climate shocks



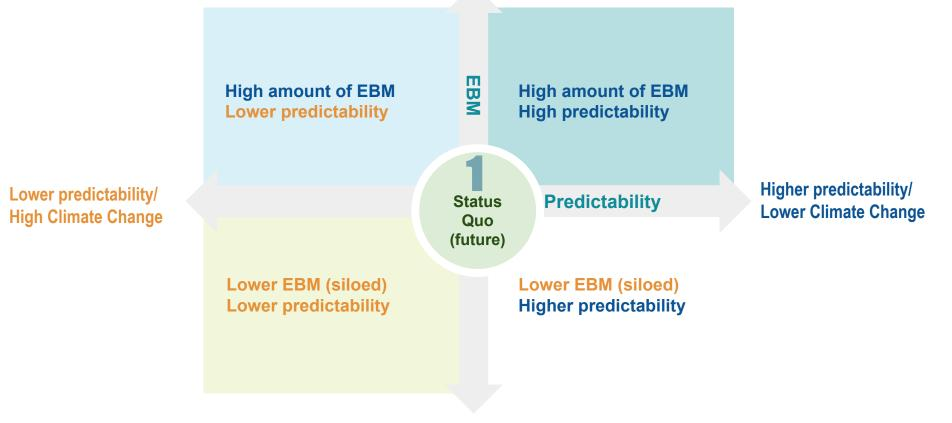
https://nca2023.globalchange.gov/all-figures/#10

QUESTIONS?

- Aanda

EXTRA SLIDES

Higher (inclusive) EBM



Lower EBM (Siloed Management)

NPFMC Climate Change Scenarios 2024

EXAMPLES OF SCENARIO PLANNING FRAMEWORKS

Scenario Planning: An Introduction for Fishery Managers

Kathryn M. Frens and Wendy E. Morrison



U.S. Department of Commerce National Oceanic and Atmospheric Administration National Marine Fisheries Service

NOAA Technical Memorandum NMFS-OSF-9 July 2020

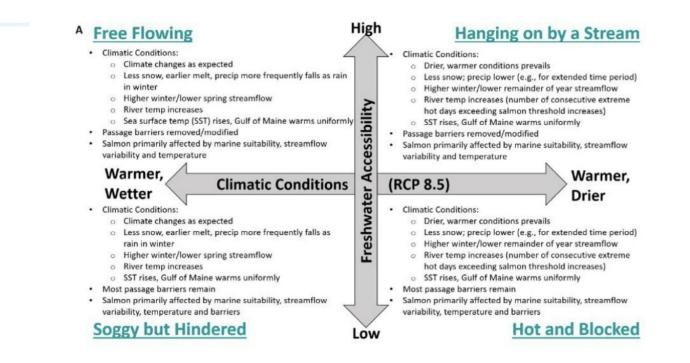


Figure 7: Climate conditions combined with freshwater accessibility produce four scenarios for Gulf of Maine salmon (Borgaard, et al., 2019).

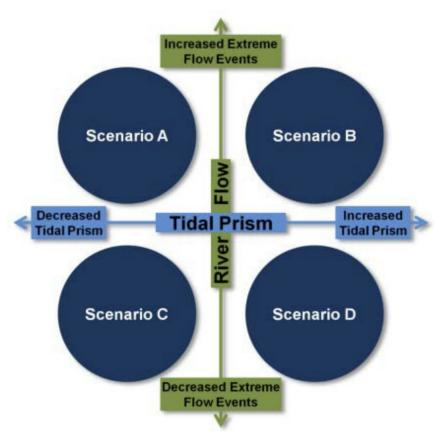


Figure 2: Two drivers generate four scenarios for Tijuana National Estuarine Research Reserve's scenario planning project (Boudreau, Crooks, Goodrich, & Lorda, 2016).

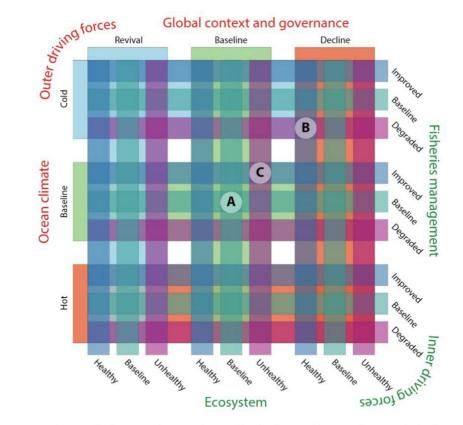
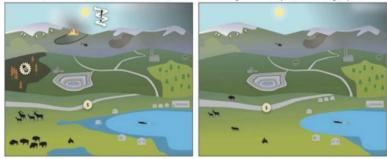


Figure 5: Single-perspective scenarios combined to form multi-perspective scenarios in the Barents Sea Circles marked "A", "B", and "C" represent scenarios selected for analysis (Planque, et al., 2019).

Scenario 1: High Cumulative Impacts, Unpredictable Change, Exploitative Scenario 2: High Cumulative Impacts, Gradual Change, Exploitative



Scenario 3: Low Cumulative Impacts, Unpredictable Change, Stewardship Scenario 4: Low Cumulative Impacts, Gradual Change, Stewardship

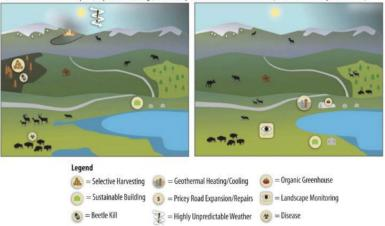


Figure 6: Scenarios of ecological change selected for analysis in the Yukon (Beach & Clark, 2015).

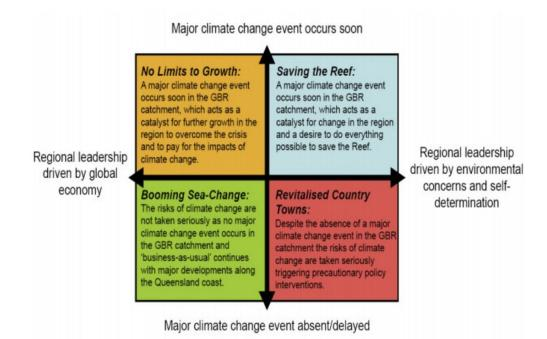
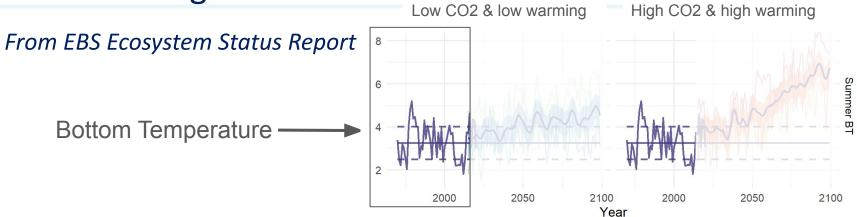
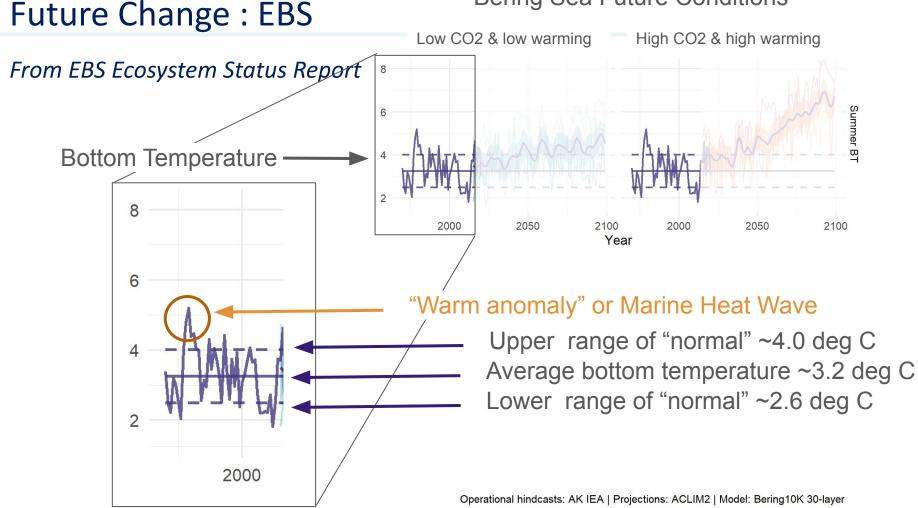


Figure 3: Two drivers combined to form four possible futures for the Great Barrier Reef catchment (Bohnet, Bohensky, Gambley, & Waterhouse, 2008).

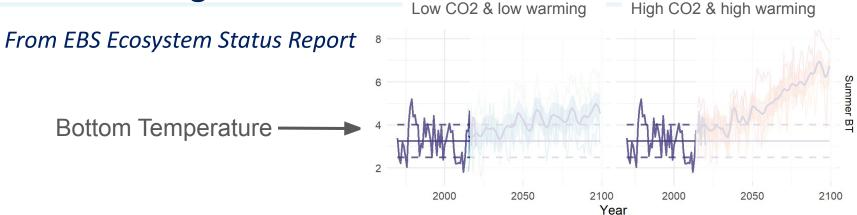
Bering Sea Future Conditions



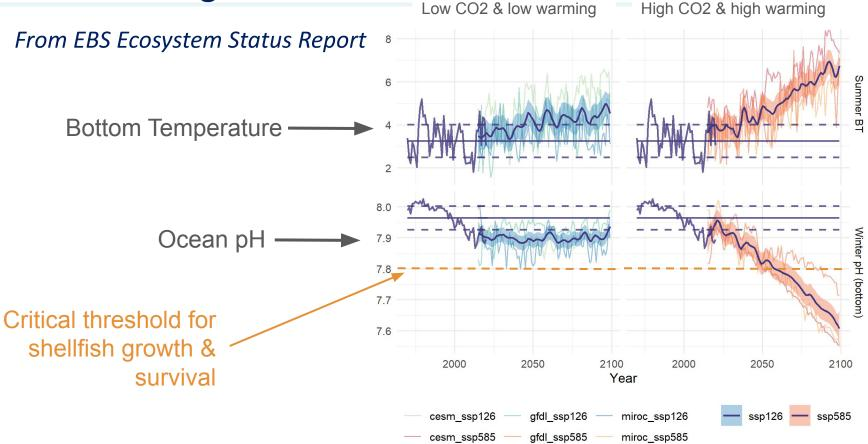
Bering Sea Future Conditions



Bering Sea Future Conditions



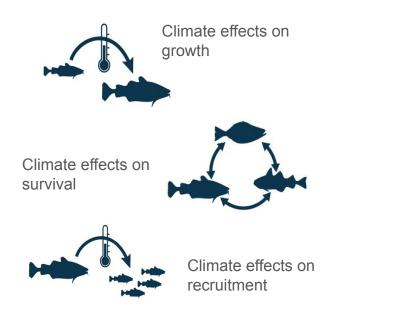
Bering Sea Future Conditions



Operational hindcasts: AK IEA | Projections: ACLIM2 | Model: Bering10K 30-layer

Bering Sea Spawning Biomass

BSAI Multispp. Assessment



Holsman et al. 2022. Multispecies stock assessment for the EBS. NPFMC https://apps-afsc.fisheries.noaa.gov/Plan_Team/2022/EBSmultispp.pdf

Future = No change in climate 9 6 3 No fishing Spawning biomass (million t) 0.4 11 1.1 0.3 0.2 0.1 $F = F_{ABC^*}$ 0.6 0.4 0.2 1975 2000 2025 2050 2075 2100

Bering Sea Spawning Biomass

0.2

1975

2000

2025

2050


2075

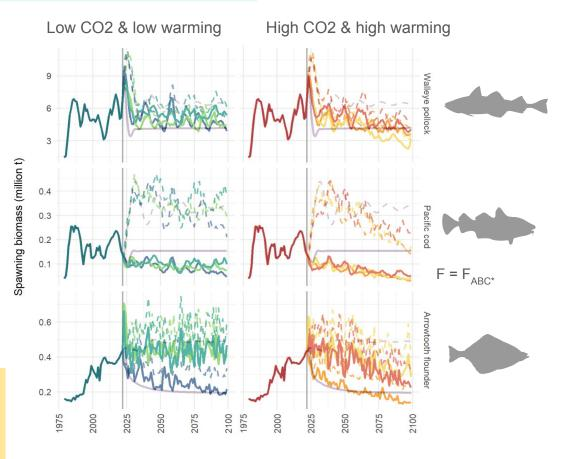
2100

High CO2 & high warming BSAI Multispp. Assessment 9 Nalleye polloc Climate effects on 6 growth 3 Spawning biomass (million t) Assumes no 0.4 adaptation in fish or 0.3 Climate effects on fishery (status quo) 0.2 survival 0.1 $\cdot \mathsf{F}_{\mathsf{ABC}^*}$ F = Arrowtooth flound 0.6 Climate effects on recruitment 0.4

Holsman et al. 2022. Multispecies stock assessment for the EBS. NPFMC https://apps-afsc.fisheries.noaa.gov/Plan Team/2022/EBSmultispp.pdf

Bering Sea Spawning Biomass





Bering Sea Spawning Biomass

