

Outcomes of the 100th Session of the IPHC Annual Meeting (AM100)

NPFMC meeting Agenda item B8 8 February 2024



100th Session of the IPHC Annual Meeting (AM100)

- 22 26 January 2024
- Held in Anchorage, AK, USA (Hybrid)
- 241 attendees: 6 Commissioners, 14 advisors/experts, and 221 members of the public (124 in-person and 97 remote).
- AM100 webpage:

<u>https://www.iphc.int/meetings/100th-session-of-</u> <u>the-iphc-annual-meeting-am100/</u>

	HAL	IBUT COMMISSION
		IPHC-2024-AM100
	D	
		00 th Session of the IPHC Annua
	Meeting (AM10	(0)
	Anchorage, Alaska, U	U.S.A., 22-26 January 2024
	σ,	
	Commis	
	Canada	United States of America
	Paul Ryall	Jon Kurland
	Neil Davis	Robert Alverson
	Peter DeGreef	Richard Yamada
	Executive	
	David T. Wi	lison, Ph.D.
DISTRIBUTION:		BIBLIOGRAPHIC ENTRY
Participants in the Session		IPHC 2024. Report of the 100th Session of the IPHe
Members of the Commissio IPHC Secretariat	on	Annual Meeting (AM100). Anchorage, Alaska, U.S.A 22-26 January 2024.
ii ii Occicialiat		IPHC-2024-AM100-R, 55 pp.



2024 Adopted mortality limits (TCEYs)

IPHC Regulatory Area	Million Pounds	Tonnes	% change from 2023	
Canada Total: 2B	6.47	2,934.74	-4.57%	_
USA: 2A	1.65	748.43	0.00%	decrease from 2023 =
USA: 2C	5.79	2,626.30	-1.03%	4.57%
USA: 3A	11.36	5,152.81	-5.96%	
USA: 3B	3.45	1,564.89	-5.99%	Fishing
USA: 4A	1.61	730.28	-6.94%	intensity =
USA: 4B	1.25	566.99	-8.09%	F _{52%}
USA: 4CDE	3.70	1,678.29	-3.90%	
USA: Total	28.81	13,068.00	-4.57%	
Total: IPHC Convention Area	35.29	16,007.27	-4.57%	Slide 3

Detailed 2024 projections, by sector

	2A	2 B	2C	3A	3B	4A	4B	4CDE	Total
Commercial discards	0.11	0.18	NA	NA	0.24	0.04	0.01	0.08	0.66
O26 Non-directed discards	0.08	0.29	0.06	0.25	0.22	0.27	0.14	1.55	2.86
Recreational	NA	0.03	1.07	0.99	0.01	0.01	0.00	0.00	2.09
Subsistence	NA	0.41	0.25	0.12	0.01	0.00	0.00	0.01	0.81
Total non-FCEY	0.18	0.91	1.37	1.36	0.47	0.33	0.16	1.64	6.42
Commercial discards	NA	NA	0.11	0.54	NA	NA	NA	NA	0.66
Recreational	0.61	0.83	0.81	1.89	NA	NA	NA	NA	4.14
Subsistence	0.02	NA	NA	NA	NA	NA	NA	NA	0.02
Commercial landings	0.83	4.73	3.50	7.56	2.98	1.28	1.09	2.06	24.03
Total FCEY	1.47	5.56	4.42	10.00	2.98	1.28	1.09	2.06	28.86
							4C FCEY	0.92	
							4D FCEY	0.92	
							4E FCEY	0.22	
TCEY	1.65	6.47	5.79	11.36	3.45	1.61	1.25	3.70	35.28
U26 Non-directed discards	0.00	0.04	0.00	0.18	0.09	0.13	0.01	1.11	1.56
Total	1.65	6.51	5.79	11.54	3.54	1.74	1.26	4.81	36.84

INTERNATIONAL PACIFIC

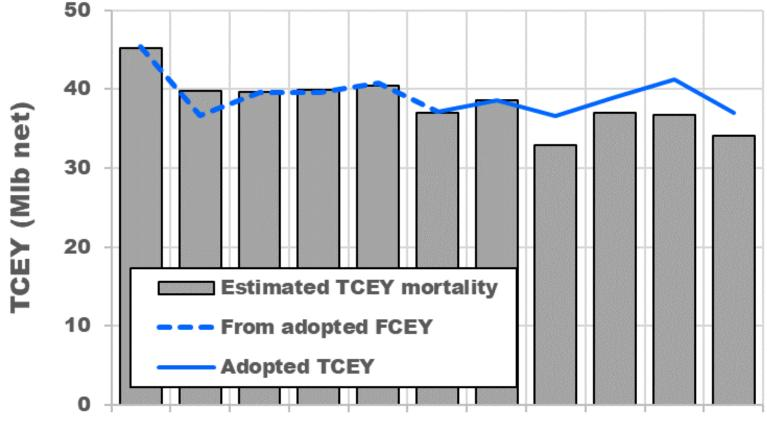
HALIBUT COMMISSION

Stock assessment data summary

- Data trends: FISS down 2-4% (numbers/pounds), fishery down 12%
- Important age classes:
 - The 2012 year-class represented the largest component of fishery and FISS catches in 2023.
 - Both 2012 and 2014 year-classes are estimated to be smaller than 2005, with weak year-classes from 2006-2011
 - Possible 2016-2018 year-classes, but no clear information yet
- Biology: weight-at-age is stable to increasing
- Spawning biomass: low biomass relative to the last 30 years, trend is nearly flat
- Fishing intensity: 2023 was the lowest in recent years ($F_{52\%}$)



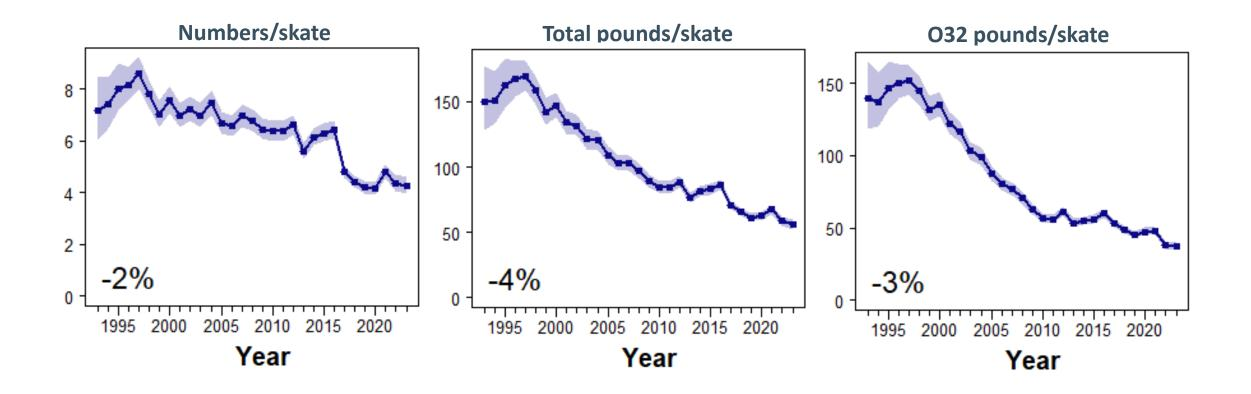
Recent mortality and mortality limits (TCEYs)



2013 2014 2015 2016 2017 2018 2019 2020 2021 2022 2023

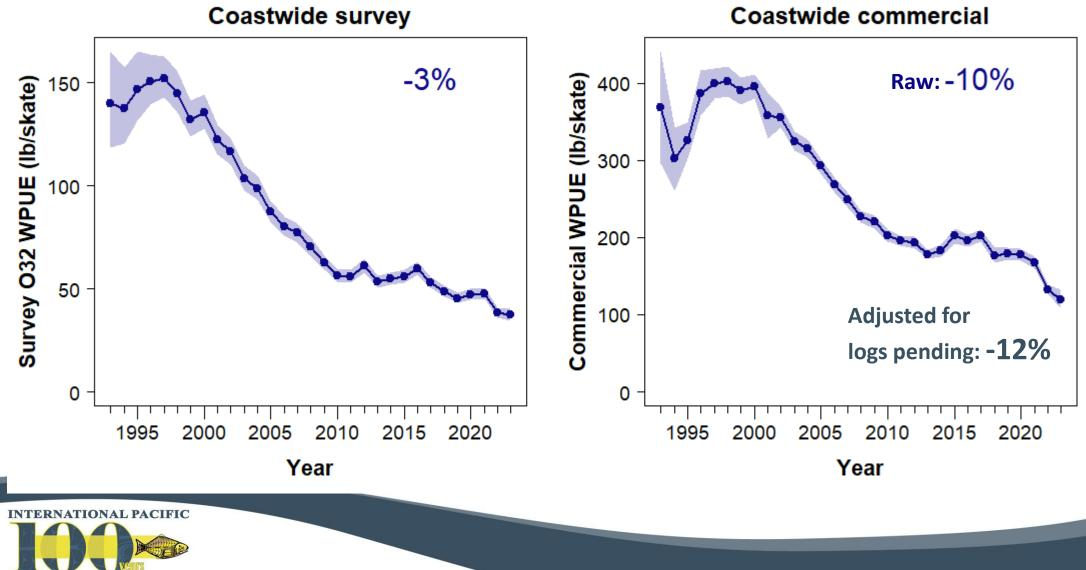


Coastwide FISS trends



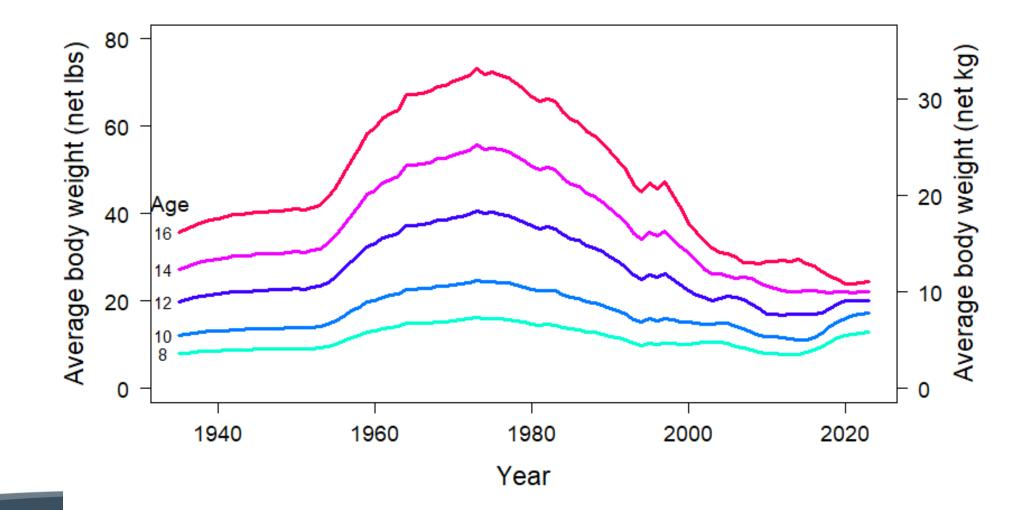


FISS and Fishery– Weight-Per-Unit-Effort

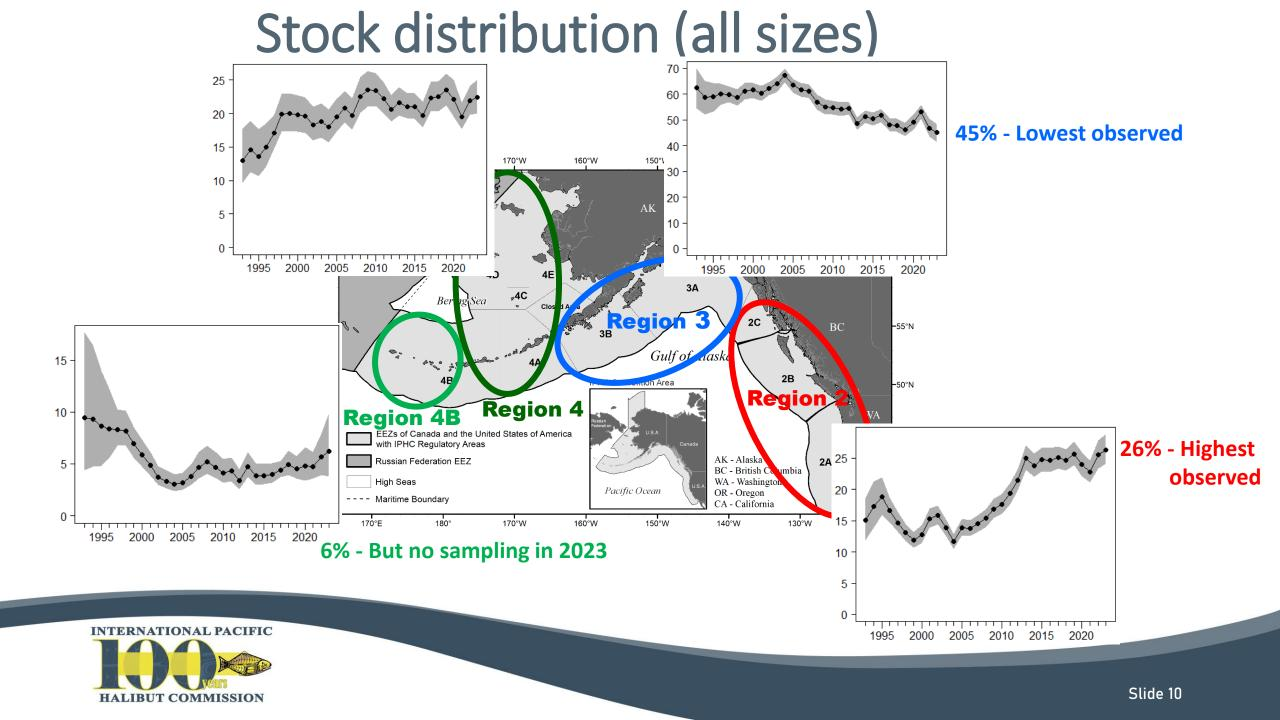


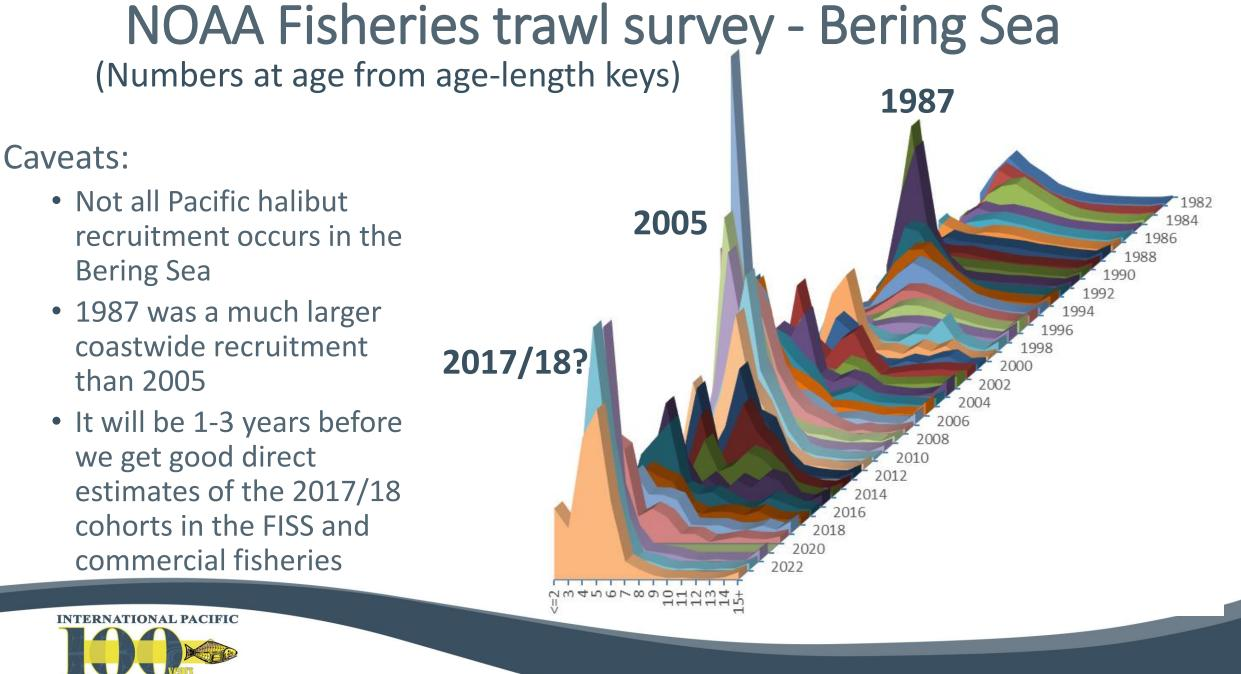
HALIBUT COMMISSION

Female coastwide weight-at-age



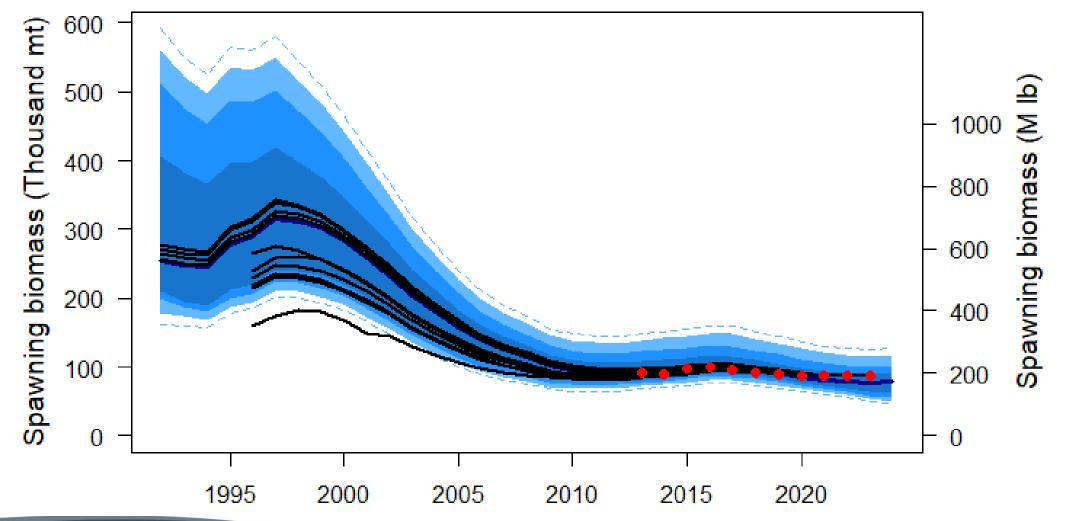
INTERNATIONAL PACIFIC





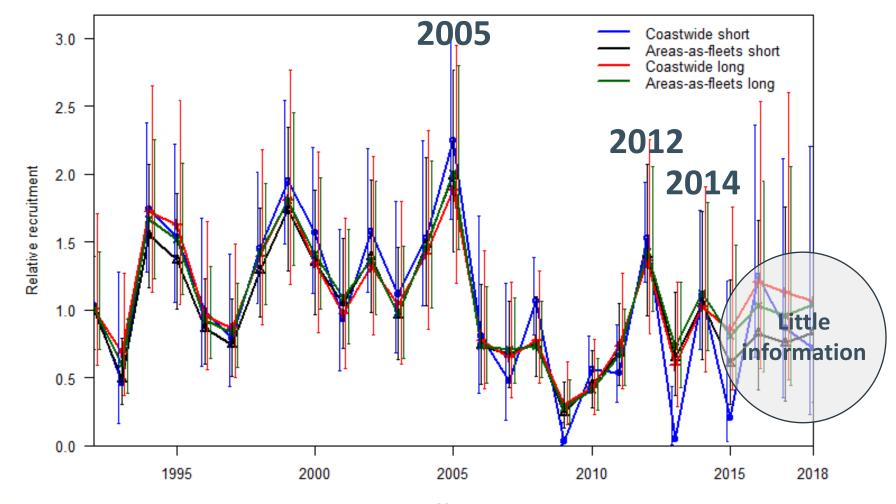
HALIBUT COMMISSION

Comparison to previous assessments



HALIBUT COMMISSION

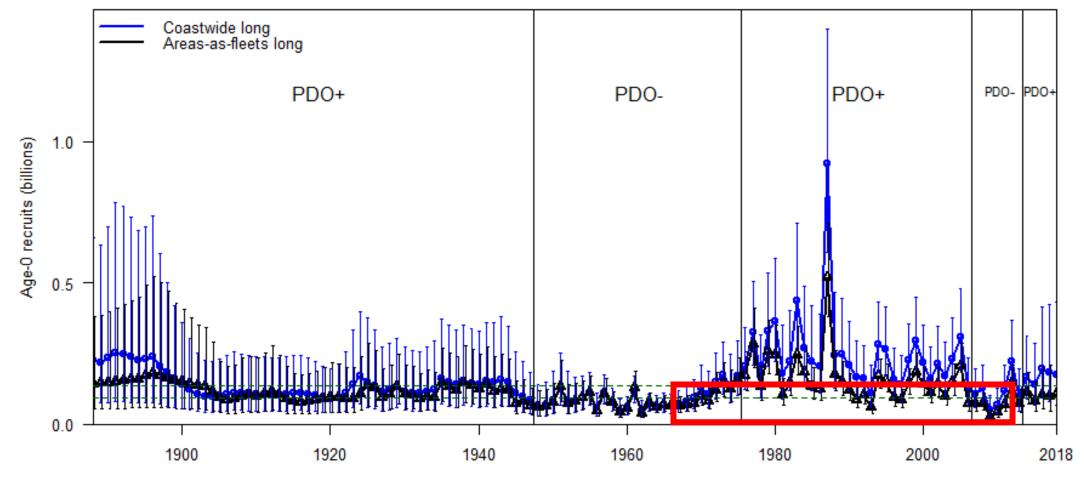
Relative recruitment estimates



Year



Historical recruitment estimates



Year

INTERNATIONAL PACIFIC

Projection summary

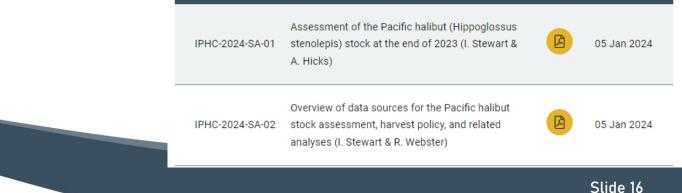
- Adopted coastwide mortality limit of 35.29 Mlbs has a 41% chance of a decrease in spawning biomass over the next three years
 - *Status quo* mortality (36.97 Mlbs) would have resulted in a 45% chance of further decline
- Adopted mortality limit corresponds to an $F_{52\%}$ level of fishing intensity
- Projected trends rely heavily on the 2012 year-class continuing to mature at historical rates (from 42% mature to 80% mature over the next 3 years)
- Biomass and productivity are currently low relative to the long-term average; this is likely to persist in the near term



For more data and assessment information

Summary for AM100:

- <u>IPHC-2024-AM100-10</u>
- Data overview and stock assessment for Pacific halibut (<u>Hippoglossus</u> <u>stenolepis</u>) at the end of 2023 (I. Stewart, A. Hicks, R. Webster, D. Wilson)
- <u>IPHC-2024-AM100-12</u>
- Stock projections and harvest decision table for 2024-2026 (I. Stewart & A. Hicks)
- Assessment and data overview documents are available through the stock assessment page of the IPHC's <u>website</u>: Document Title PDF Availability





100th Session of the IPHC Annual Meeting (AM100)

Other decisions:

- Fishing periods and timings
- Update and alignment of log requirements
- Charter management measures in IPHC Regulatory Areas 2C and 3A



2024 Commercial Fishing Periods

The Commission **ADOPTED** fishing periods for 2024:

Commercial fishing for Pacific halibut in all IPHC Regulatory Areas may begin no earlier than 06:00 local time on 15 March and must cease at 23:59 local time on 07 December.



Update and alignment of log requirements

- 1. Logs that were not collected previously by the Commission are required to be submitted within 30 days following the end of the fishing season.
- 2. Data must be recorded by set and include location coordinates.
- 3. The hook-and-line logbook previously provided by the Petersburg Vessel Owners Association is no longer listed as an approved logbook.
- 4. All logbook entries must be written clearly and legibly.
- 5. IPHC will now accept electronic logbooks that are approved by NOAA Fisheries.
- 6. IPHC is also authorized to approve electronic equivalents to the IPHC logbook. Pilot program is scheduled for 2024.



2024 Charter Management Measures

For IPHC Regulatory Area 2C:

- one fish bag limit with size limit of less than or equal to 40 inches or greater than or equal to 80 inches from 1 February to 14 July, and less than or equal to 36 inches or greater than or equal to 80 inches from 15 July to 31 December, closed on any Friday from 19 July to 13 September.

For IPHC Regulatory Area 3A:

- two-fish bag limit with one fish of any size and a second fish less than or equal to 28 inches, Wednesdays closed to retention of Pacific halibut, one trip per vessel, one trip per CHP per day, and no annual limit



Looking ahead

- The Commission **accepted** the offer by Canada to host the 101st Session of the IPHC Annual Meeting in British Columbia, at a location to be announced, from 27 to 31 January 2025.
- Management Strategy Advisory Board (MSAB19): 1-3 May, Seattle.
- Scientific Review Board (SRB024): 18-20 June, Seattle.



100th Session of the IPHC Annual Meeting (AM100)



HALIBUT COMMISSION

IPHC-2024-AM100-R

• AM100 webpage: <u>https://www.iphc.int/meetings/100th-session-</u> <u>of-the-iphc-annual-meeting-am100/</u>

Report of the 100th Session of the IPHC Annual Meeting (AM100)

Anchorage, Alaska, U.S.A., 22-26 January 2024

Commissioners

Canada United States of America Paul Ryall Jon Kurland Neil Davis Robert Alverson Peter DeGreef Richard Yamada

Executive Director

David T. Wilson, Ph.D.

DISTRIBUTION: Participants in the Session Members of the Commission IPHC Secretariat BIBLIOGRAPHIC ENTRY IPHC 2024. Report of the 100th Session of the IPHC Annual Meeting (AM100). Anchorage, Alaska, U.S.A. 22-26 January 2024. IPHC-2024-AM100-R, 55 pp.

Page 1 of 55




The Treaty

- The IPHC Convention was signed on 2 March 1923 (by both Contracting Parties), ratified by the US Senate on 31 May 1924, then by the President on 4 June 1924, and finally by Great Britain on 21 July 1924.
- Ratifications were exchanged on 21 October 1924 and proclaimed on 22 October 1924.
- The convention came into force on the date of **exchange**, 21 October 1924.
- US President: Calvin Coolidge King of England: George V







The IPHC will turn 100 on 21 October 2024



