

NOAAFISHERIES

Alaska Fisheries
Science Center

Joint Groundfish Plan Team meeting report

Jim Ianelli and Chris Lunsford (GOA co-chairs)

Sara Cleaver (GOA coordinator)

Steve Barbeaux and Kalei Shotwell (BSAI co-chairs)

Diana Stram (BSAI coordinator)

November 2022

Joint Meeting of the Groundfish Plan Teams for the Gulf of Alaska (GOA) and Bering Sea Aleutian Islands (BSAI) MINUTES

November 14-18, 2022 Hybrid Meeting: Seattle, Washington, AFSC

BSAI Groundfish Plan Team Members:

Steve Barbeaux	AFSC REFM (co-chair)	Kirstin Holsman	AFSC REFM
Kalei Shotwell	AFSC REFM (co-chair)	Phil Joy	ADF&G
Cindy Tribuzio	AFSC ABL (vice chair)	Andy Kingham	AFSC FMA
Diana Stram	NPFMC (coordinator)	Beth Matta	AFSC REFM
Caitlin Allen Akselrud	AFSC RACE	Andrew Seitz	UAF
Mary Furuness	NMFS AKRO	Michael Smith	AFSC REFM
Allan Hicks	IPHC	Jane Sullivan	AFSC ABL
Lisa Hillier	WDFW		

GOA Groundfish Plan Team Members:

Jim Ianelli	AFSC REFM (co-chair)	Nat Nichols	ADF&G
Chris Lunsford	AFSC ABL (co-chair)	Cecilia O'Leary	AFSC GAP
Sara Cleaver	NPFMC (coordinator)	Andrew Olson	ADF&G
Kristan Blackhart	NMFS OS&T	Jan Rumble	ADF&G
Obren Davis	NMFS AKRO	Paul Spencer	AFSC REFM
Craig Faunce	AFSC FMA	Marysia Szymkowiak	AFSC REFM
Lisa Hillier	WDFW	Ben Williams	AFSC ABL
Pete Hulson	AFSC ABL	Kresimir Williams	AFSC RACE
Sandra Lowe	AFSC REFM		



Joint Plan Team Meeting overview and agenda

Overview

Date: November 14th

Place: Seattle and online

Agenda

- Sablefish
- Working group
- Economic update

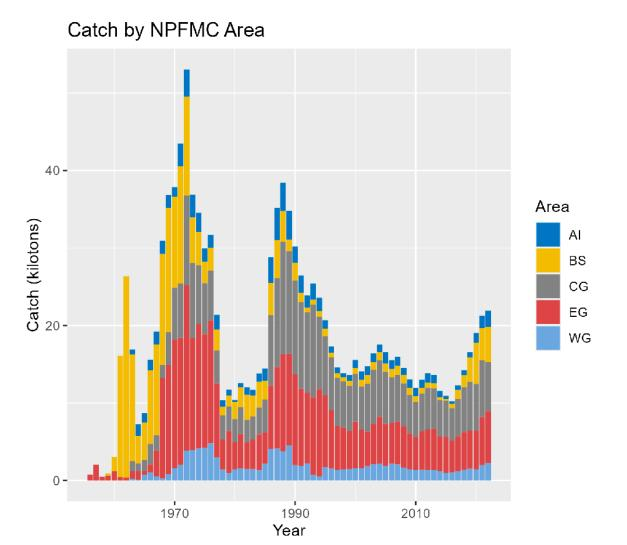
Include spatial management policy reviewed at Sept PT/Oct Council meetings

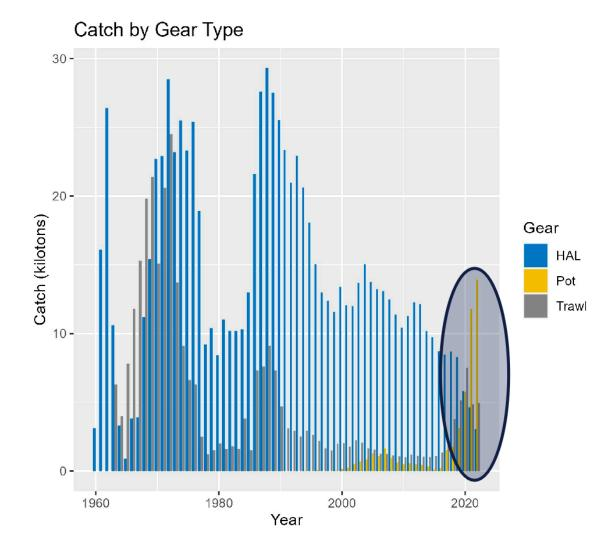


Data

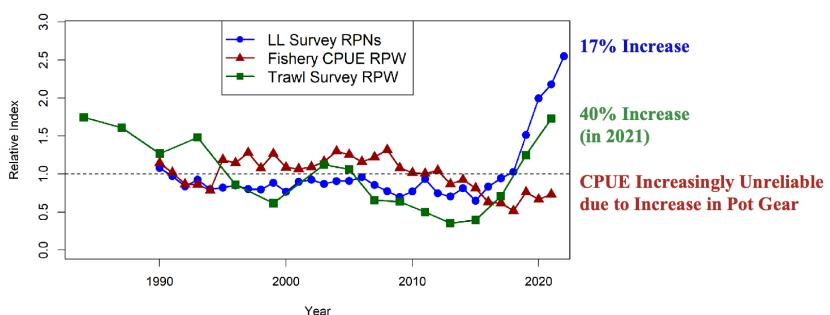
Data	Years		
Catch	1960 – 2022		
Catch	1960 – 2022		
Catch-per-unit-effort (CPUE)	1964 – 1981		
CPUE, length	1990 – 2021		
Age	1999 – 2021		
Length	1990, 1991, 1999, 2005 – 2021		
RPNs, length	1979 - 1994		
Age	1981, 1983, 1985, 1987, 1989, 1991, 1993		
RPNs, length	1990 – 2022		
Age	1996 – 2021		
	1984, 1987, 1990, 1993, 1996, 1999, 2003,		
Biomass index	2005, 2007, 2009, 2011, 2013, 2015, 2017,		
	2019, 2021		
	1984, 1987, 1990, 1993, 1996, 1999, 2003,		
Lengths	2005, 2007, 2009, 2011, 2013, 2015, 2017,		
	2019, 2021		
	Catch Catch Catch Catch-per-unit-effort (CPUE) CPUE, length Age Length RPNs, length Age RPNs, length Age RPNs, length Age Biomass index		

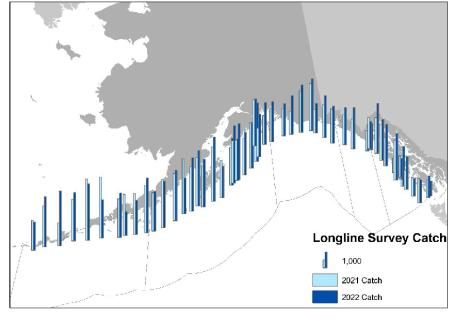
Catch in pot gear increasing rapidly





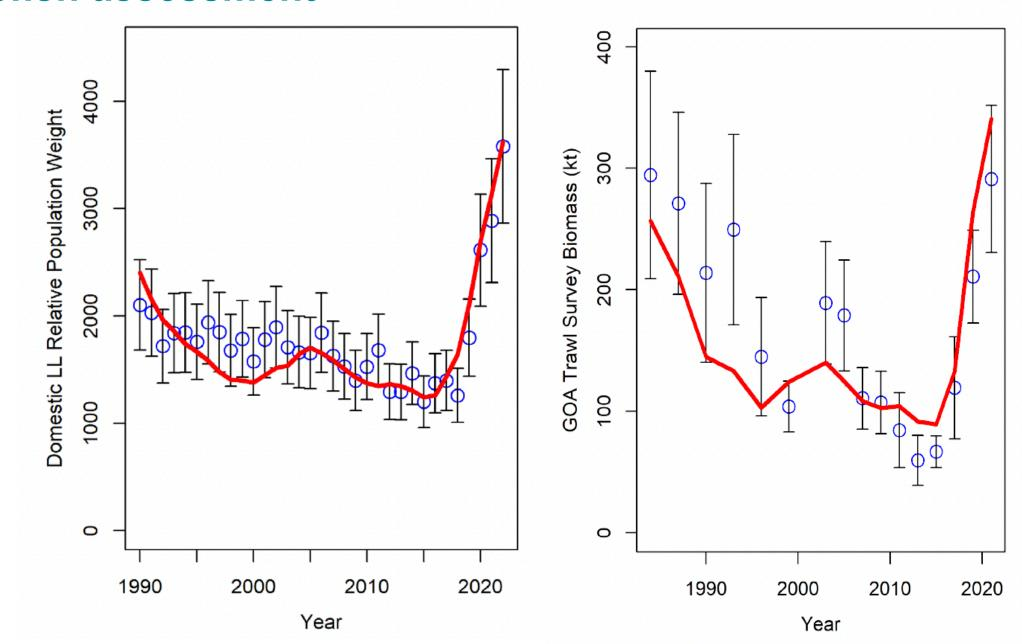
- Longline survey abundance continues increase
- BSAI constitutes > 50% of survey biomass in 2022





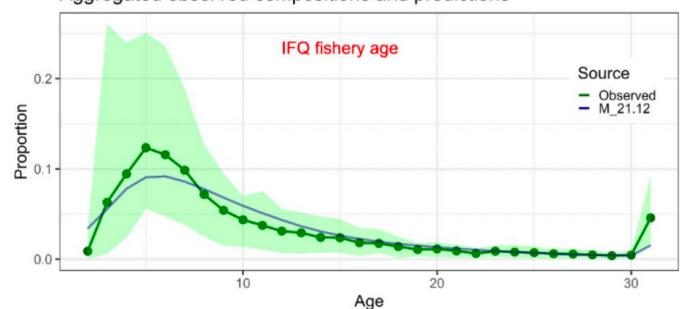


Fits to indices



Fits to composition data





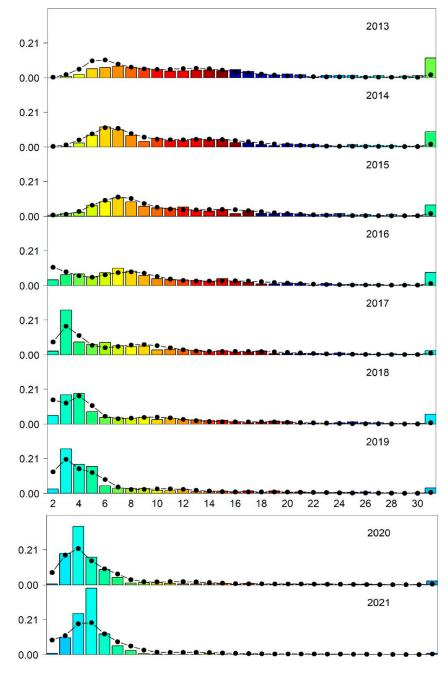
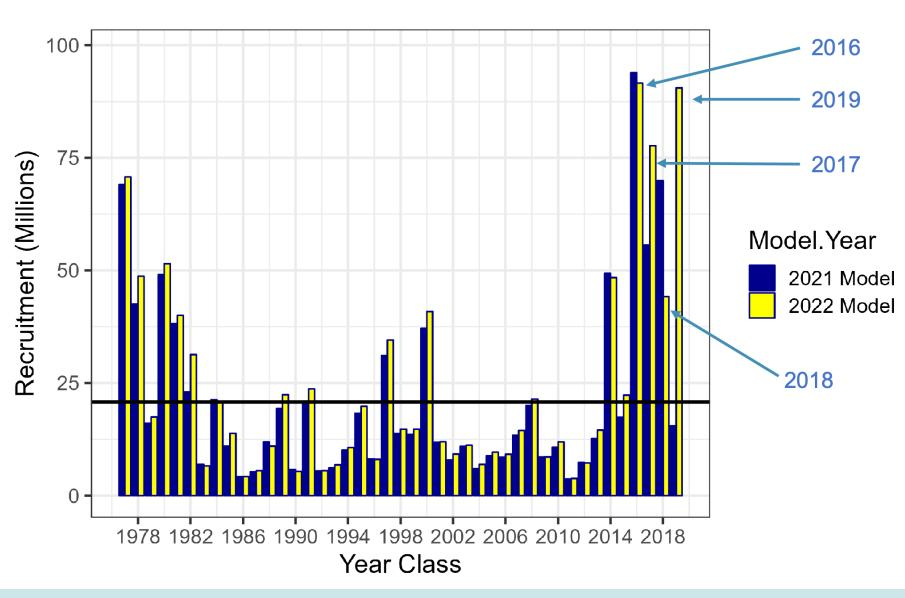


Figure 3.16 (cont.). Domestic fixed gear fishery age compositions. Bars are observed frequencies and lines are predicted frequencies.

Recruitment

2016 largest on record? 2017 & 2019 big too... (but 2019 highly uncertain)





Summary:

- SSB increasing
- 2023 ABC = 40,502 t (3rd highest catch, if full ABC taken)

Apportionment:

- Incremental based on 5-year average survey biomass proportions
- Year 3 (75%) of the SSC 4-year stair step



Sablefish assessment- Summary Table

	As est	imated or	As estimated or		
	specified <i>last</i> year for		recommended this year for		
	(mode	1 21.12):	(model 21.12):		
Quantity/Status	2022*	2023*	2023*	2024*	
M (natural mortality rate, estimated)	0.100	0.100	0.105	0.105	
Tier	3a	3a	3a	3a	
Projected total (age 2+) biomass (t)	574,599	582,536	678,562	675,058	
Projected female spawning biomass	128,789	153,820	159,788	186,126	
(t)					
$B_{100\%}$	295,351	295,351	305,595	305,595	
$B_{40\%}$	118,140	118,140	122,238	122,238	
$B_{35\%}$	103,373	103,373	106,958	106,958	
$ F_{OFL} $	0.094	0.094	0.096	0.096	
$maxF_{ABC}$	0.080	0.080	0.081	0.081	
$ F_{ABC} $	0.080	0.080	0.081	0.081	
OFL (t)	40,839	42,948	47,857	49,040	
OFL _w (t)**	40,432	42,520	47,390	48,561	
max ABC (t)	34,863	36,670	40,861	41,876	
ABC (t)	34,863	36,670	40,861	41,876	
ABC _w (t)**	34,521	36,318	40,502	41,539	
	As determined <i>last</i> year		As determined this year		
Status	for:		for:		
	2020	2021	2021	2022	
Overfishing	No	n/a	No	n/a	
Overfished	n/a	No	n/a	No	
Approaching overfished	n/a	No	n/a	No	



Sablefish

The Teams

- Agreed with author recommendations with apportionment strategy from SSC
- Noted a concern about the declining proportion of the population residing in the age plus group over time in the fishery age composition
- Recommended an evaluation of trends in abundance of the plus age group from the longline survey and fixed gear fishery (plus group in absolute abundance instead of proportions)
- Noted a potential issue of CPUE fishery composition data scaled to catch rather relative abundance
 - Given CPUE study, this might be considered



Sablefish

Author recommended 2023 ABC (with whale depredation adjustments and assuming a 75% stair step).

Area	AI	BS	WG	CG	WY*	EY*	Total
2022 ABC	6,486	5,305	3,821	10,008	3,179	6,064	34,863
2023 ABC	8,892	8,450	4,533	9,972	2,970	6,044	40,861
2019 - 2021 avg. depredation	6	21	51	52	63	147	340
Ratio 2023:2022 ABC	1.37	1.59	1.19	1.00	0.93	1.00	1.17
Deduct 3 year adjusted average	-8	-33	-60	-51	-60	-147	-359
**2023 ABC _w	8,884	8,417	4,473	9,921	2,910	5,897	40,502
Change from 2022 ABC _w	37%	60%	20%	0%	-15%	4%	17%

^{*}Before 95:5 hook and line: trawl split between WY and EY/SE shown below.



^{**}ABCw is the author recommended ABC that accounts for whale depredation.

Working group discussions

The Teams requested the SSC recommend the AFSC (and ADF&G, where appropriate) to consider two proposals for working groups:

- 1) a WG focused on data-limited/Tier 6 methods, and
- 2) A working group that addresses current policies affecting harvest control rules and develop new approaches for accounting for changes in ecosystems related to climate change, including the exploration of environmental data to help inform recruitment.

The Teams noted there are projects already funded that may be of benefit to both of these working group objectives and encourage researchers to work together on these issues.



Risk tables

Joint Teams discussed risk table issues:

Application varies across assessments

Rationales were reviewed and judged as reasonable



Economic SAFE chapter

SSC Review in Feb 2023

- Teams received a presentation, noted accessibility of data and information
- Intro-sections of BSAI and GOA SAFEs contain summary of relevant changes in conditions



2014: Spatial Management Policy adopted by Council

- 1. As soon as preliminary scientific information indicates that further stock structure separation or other spatial management measures may be considered, the stock assessment authors, plan teams (groundfish, crab, scallop), and SSC should advise the Council of their findings and any associated conservation concerns.
- 2. With input from the agency, the public, and its advisory bodies, the Council (and NMFS) should identify the economic, social, and management implications and potential options for management response to these findings and identify the suite of tools that could be used to achieve conservation and management goals. In the case of crab and scallop management, ADF&G needs to be part of this process.
- 3. To the extent practicable, further refinement of stock structure or other spatial conservation concerns and potential management responses should be discussed through the process described in recommendations 1 and 2 above.
- 4. Based on the best information available provided through this process, the SSC should continue to recommend OFLs and ABCs that prevent overfishing of stocks.



Council motion to amend policy (October 2022)

 If the application of the spatial management policy did not result in the Council adopting management changes, the authors and the Plan Teams should continue to monitor and the SSC should advise the Council if there are associated conservation concerns and any changes in the scale of concern, if identified, during the next full assessment cycle.

