Ecosystem Status Report: Eastern Bering Sea 2023

Elizabeth Siddon

North Pacific Fishery Management Council December 2023





With contributions from:

Anna Abelman, Grant Adams, Donald M. Anderson, Alexander G. Andrews III, Kerim Aydin, Steve Barbeaux, Cheryl Barnes, Lewis A.K. Barnett, Sonia Batten, Shaun W. Bell, Nick Bond, Emily Bowers, Caroline Brown, Thaddaeus Buser, Matt Callahan, Louisa Castrodale, Patricia Chambers, Patrick Charapata, Daniel Cooper, Bryan Cormack, Jessica Cross, Curry J. Cunningham, Lukas DeFilippo, Andrew Dimond, Lauren Divine, Sherri Dressel, Kathleen Easley, Lisa Eisner, Jack Erickson, Evangeline Fachon, Ed Farley, Thomas Farrugia, Emily Fergusson, Sarah Gaichas, Adrian Gall, Jeanette Gann, Sabrina Garcia, Sulli Gibson, Colleen Harpold, Ron Heintz, Tyler Hennon, Kirstin K. Holsman, Kathrine Howard, Tom Hurst, Jim Ianelli, Timothy Jones, Phil Joy, Robb Kaler, Kelly Kearney, Esther Kennedy, David Kimmel, Geoffrey M. Lang, Scott I. Large, Ben Laurel, Elizabeth Lee, Kathi Lefebvre, Emily Lemagie, Aaron Lestenkof, Jackie Lindsey, W. Christopher Long, Andrew Magel, Jacek Maselko, Sara Miller, Todd Miller, Natalie Monacci, Calvin W. Mordy, James Murphy, Jens M. Nielsen, Trevor Niksik, Clare Ostle, Jim Overland, Johanna Page, Melanie Paquin, Emma Pate, Robert Pickart, Darren Pilcher, Cody Pinger, Bianca Prohaska, Patrick H. Ressler, Felipe Restrepo, Jon Richar, Sean Rohan, Natalie Rouse, Matthew Rustand, Gay Sheffield, Kalei Shotwell, Elizabeth Siddon, Kevin Siwicke, Scott Smeltz, Mason Smith, Brooke Snyder, Adam Spear, Ingrid Spies, Phyllis Stabeno, Raphaela Stimmelmayr, Robert Suryan, Rick Thoman, James Thorson, Rodney Towell, Stacy Vega, Terese Vicente, Vanessa von Biela, Muyin Wang, Jordan Watson, George A. Whitehouse, Kevin Whitworth, Alexis Will, Megan Williams, Ellen M. Yasumiishi, Stephani Zador, and Molly Zaleski



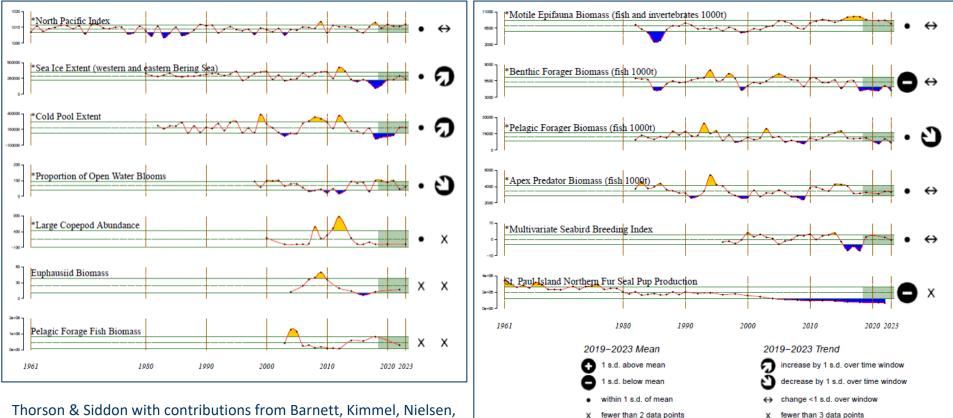
Outline

- Risk table scores
- Noteworthy Topic
- Ecosystem assessment
 - Southeastern Bering Sea
 - Northern Bering Sea

Ecosystem Considerations for Risk Tables

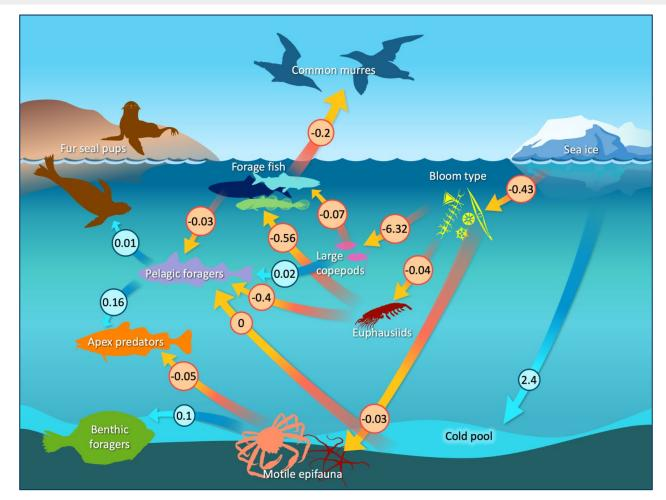
	Pollock Level 2	Multiple indicators of primary and secondary productivity show adverse signals borne out in continued declining trends in juvenile and adult fish condition.
	Yellowfin sole Level 2	Multiple indicators across the same trophic level are present in the consistent declines in fish condition for flatfishes. In addition, there are bottom-up concerns for prey availability.
	Pacific cod (+ESP Level 1	ESR + ESP indicators together suggest no increased concern for the stock at this time.
	Sablefish +ESP Level 1	ESR + ESP indicators together suggest no increased concern for the stock at this time. <i>Note:</i> impact of juvenile sablefish in the EBS ecosystem remains unknown.
	Skates Level 1	Proper evaluation of risk is difficult for a data-limited stock. However, available data suggests no increased concern for the stock at this time.
	Octopus Level 1	Proper evaluation of risk is difficult for a data-limited stock. However, available data suggests no increased concern for the stock at this time.

Quantifying Linkages Among Report Card Indicators



Thorson & Siddon with contributions from Barnett, Kimmel, Nielsen, Ressler, Rohan, Rustand, Thoman, Towell, Whitehouse, and Yasumiishi and methods development with Andrews and Large

Quantifying Linkages Among Report Card Indicators



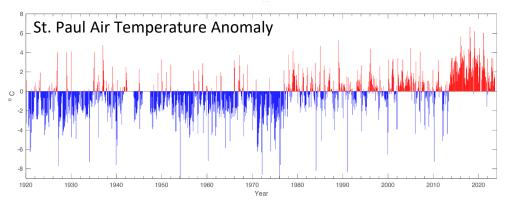
Thorson et al.

Ecosystem Assessment

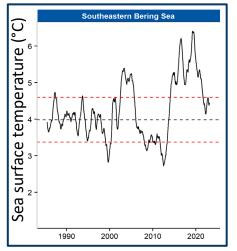


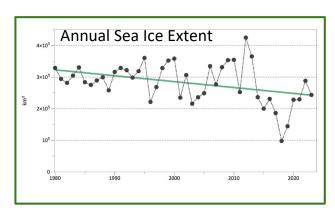
SEBS

The Bering Sea has **cooled** relative to the recent warm stanza (2014-2021), but largely **remains warmer** than average

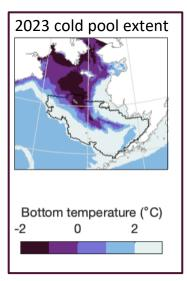


- Sea surface temperatures are **within 1SD** of the 30-year mean (1985-2014).
- Annual sea ice extent increased, but similar low ice years prior to 2010.
- Cold pool extent was average.



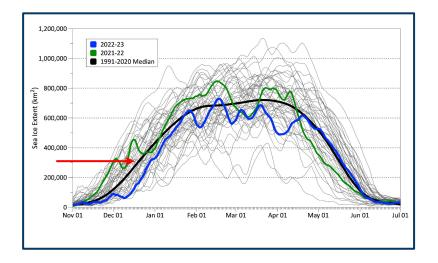


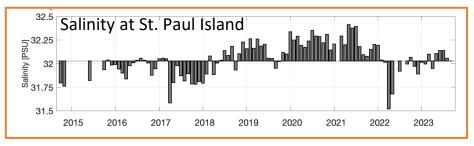
Overland & Wang, Lemagie & Callahan, Thoman, Kearney

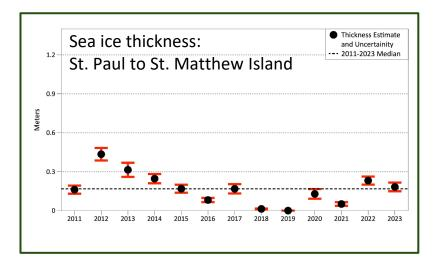




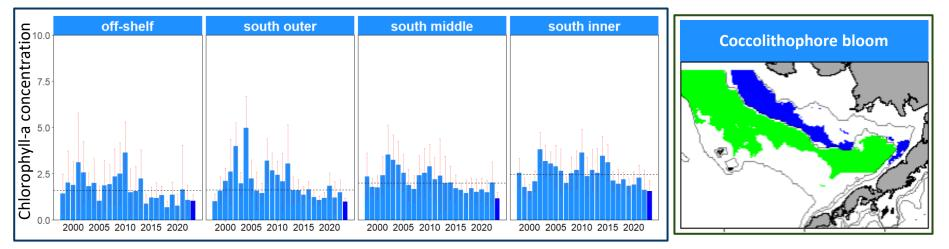
Sea ice dynamics impact the vertical stratification of the water column, which impacts biological dynamics

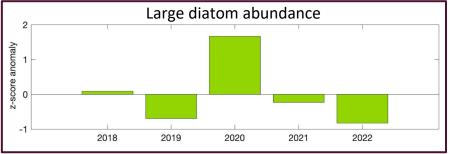






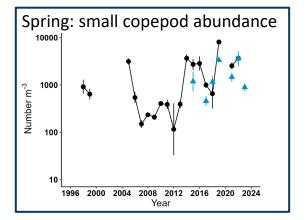
- Delayed freeze-up due to warm SSTs.
- Sea ice thickness at time series median (2011-2023).
- Salinity increased during the warm stanza (lack of freshwater input from sea ice melt), but that trend slowed since 2022.
- * Stratification index planned for 2024.



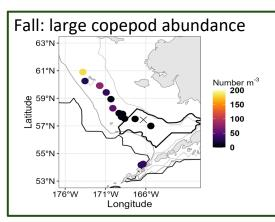


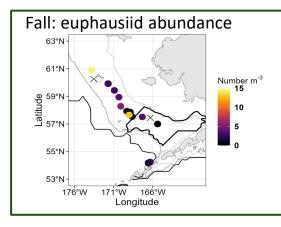
- Chlorophyll-a concentrations were among the **lowest** across sub-regions.
- Coccolithophore bloom was **highest** in the time series (1997–2023).
- Large diatoms from the continuous plankton recorder (CPR) show a **declining trend** 2020–2022.

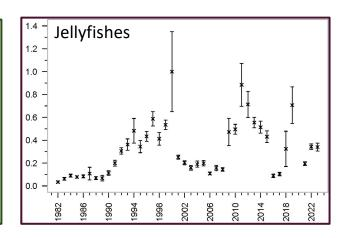
Nielsen et al., Nielsen & Eisner, Ostle & Batten



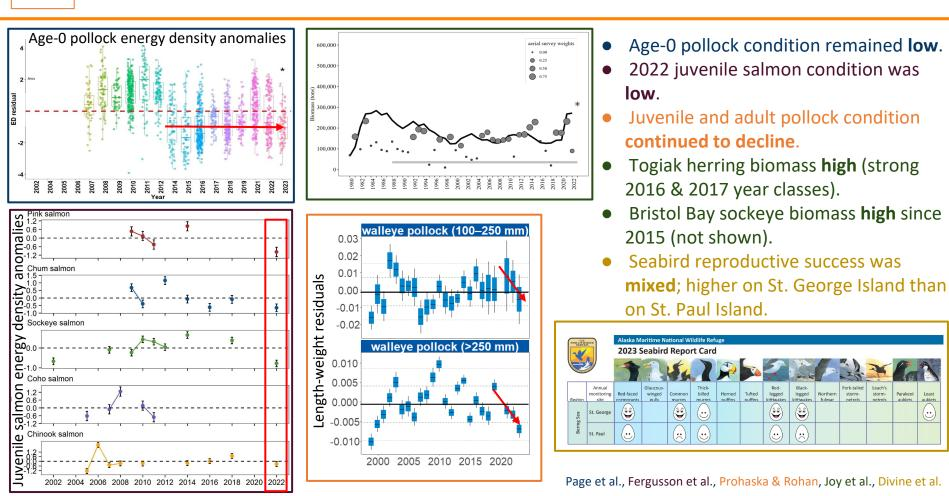
- Spring: moderate abundance of small copepods; low abundance and low lipid content of large copepods and euphausiids.
- Fall: **moderate** abundance of small copepods continued; abundance of large copepods and euphausiids **low, but increased** south to north.
- Jellyfish abundance was **average**; competitors with plankton-feeders.



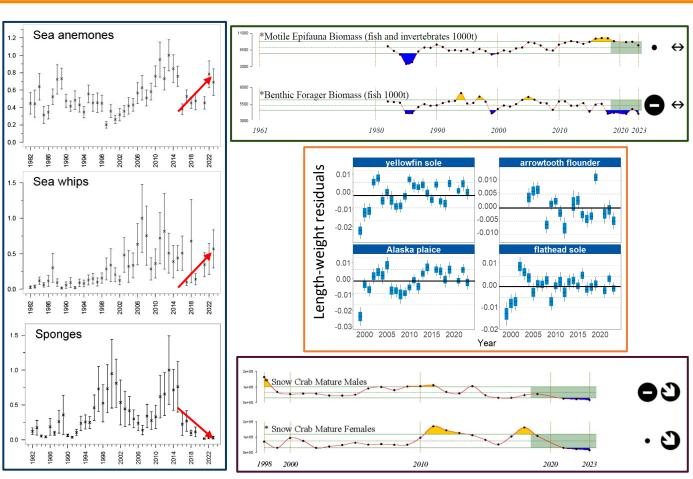




Kimmel et al.



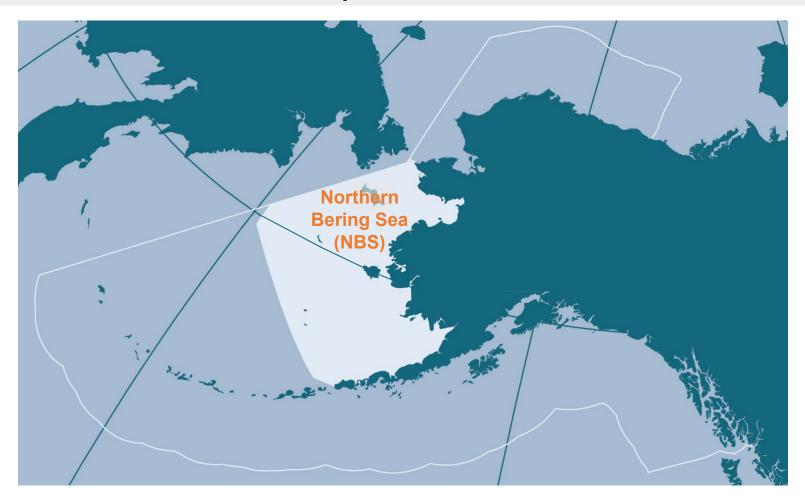
SEBS Direct and indirect measures of benthic productivity were mixed, but largely showed declines



- Structural epifauna trends were mixed.
- Motile epifauna declined since 2017, but above time series mean (1982–2023).
- Echinoderms have increased, crabs have decreased.
- Benthic foragers remain below the mean.
- Flatfishes may be experiencing prey limitations.
- Several crab stocks showed biomass **declines** in 2023.

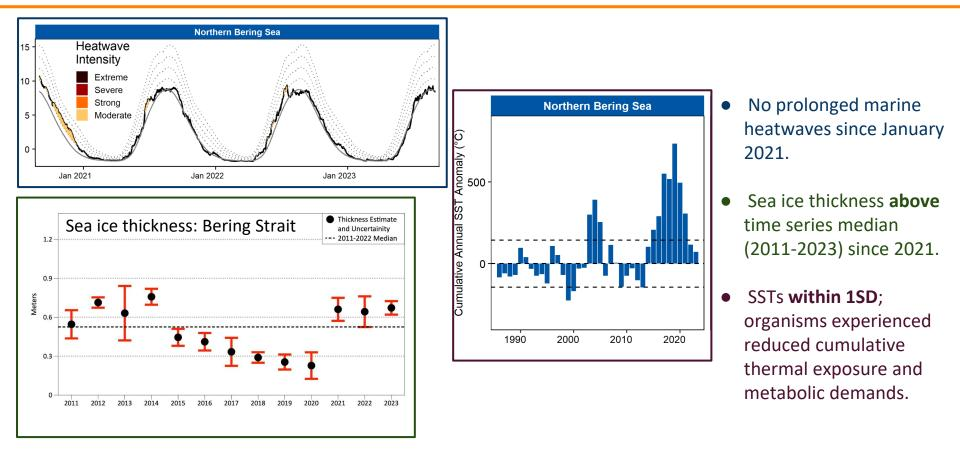
Buser, Whitehouse, Prohaska & Rohan, Richar

Ecosystem Assessment

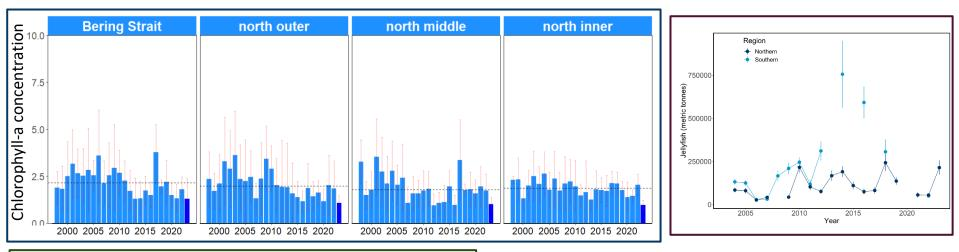


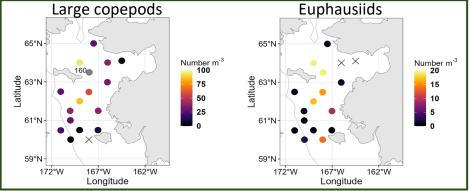
NBS

Northern Bering Sea also transitioned to more average physical conditions since 2021; Biological response has differed from the southeastern shelf ecosystem



Primary productivity was low; Zooplankton abundance was higher, especially for euphausiids

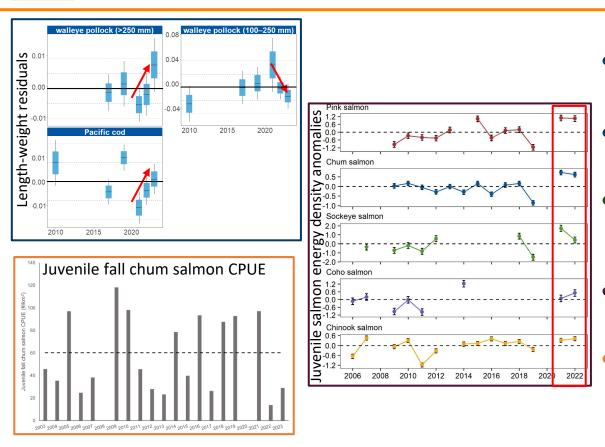




- Chlorophyll-a concentrations among the **lowest** across sub-regions.
- Hot spots of large copepods and euphausiids observed around St. Lawrence Island.
- Jellyfish, potential competitors for zooplankton prey, increased over the NBS shelf.

Nielsen et al., Kimmel et al., Yasumiishi et al.

NBS



- Adult pollock condition highest in time series; juvenile pollock decreased since 2021.
- Pacific cod condition increased to average in 2023.
- Qualitative observations from St. Lawrence Island indicated that **seabirds did well** in 2023.
- In 2022, juvenile salmon condition was positive for all species in the NBS.
- Slight increases were observed in juvenile Chinook and chum salmon indices in 2023.

FACTORS AFFECTING 2023 YUKON & KUSKOKWIM CHUM SALMON RUNS AND SUBSISTENCE HARVESTS

SALMON LIFECYCLE



Subsistence Use Communities

PARENT SPAWNERS & EGGS 2018-2019 2019 poor forage conditions

during MHW, 2019 returning parents also experienced premature mortality associated with low water levels and warm river temperatures.





MARINE JUVENILES Summer EBS and winter GOA 2019-2021

2019 empty stomachs and poor juvenile salmon condition in EBS associated with MHW; GOA winter MHW 2019; 2020-2021 temperatures return to more average conditions in the GOA and EBS.





OBSERVED IMPACTS TO SUBSISTENCE HARVESTS*

"There's the dimate change part, there's bycatch and things like that. And then not only the ocean life, but also what's heapening in our synawning rivers. The health of those because of climate change: too much snow, not enough snow; too cold, too warm. How different everything is changing. I think there's a lot of things that come into play."

"2019 was a very bad year. We were finding a lot of dead fish because the water was getting very warm, and there was a lot of bacteria in the water. That's really unusual."


"There were more chums in the river [in 2023] and people were catching more; but when compared to the past 40 years and even just 10 years ago, there were far less chums in the river running and being caught by the people now. We should not pretend that this season's slight increase means the chum run has significantly improved."

"When the churn sturns were good, it was just stink, and fish were everywhere. I don't think people realize the importance they have to the ecosystem. The river's health, the plants. I think of all the bears, and if they have no fish, they're eating berries; but that's not going to hold them off, so they have to eat more baby moose; and then we get back to where we are still: trying to conserve moose up here."

"This used to be a chum river. In the old days, [their] uses were multifold. We ate them and our dogs ate them. And I still think of what the old people say: You use them, they will come back in numbers."

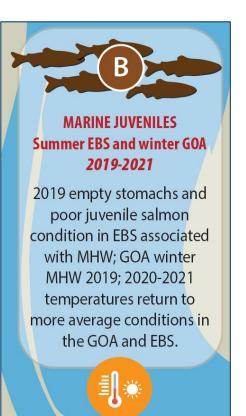
*Observations are kept anonymou

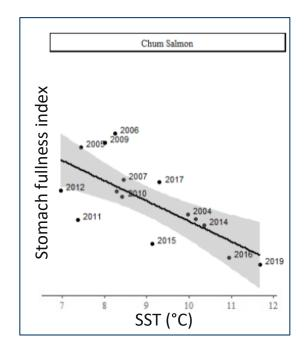
INDICES OF CHUM SALMON RUN SIZE OVER TIME



Contributors:

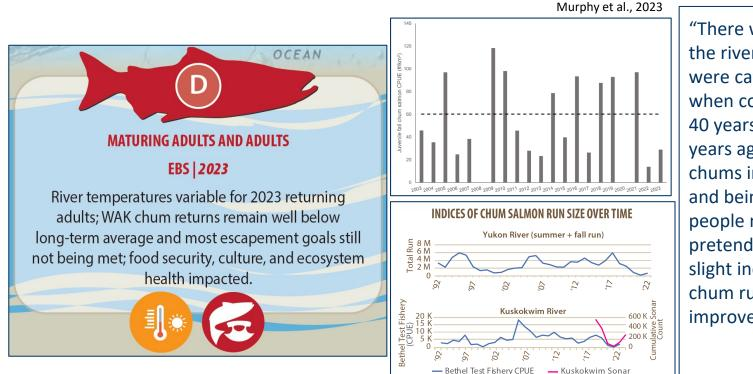
Whitworth, Vicente, Magel, Howard, von Biela, Williams, and Chambers





Siddon, 2022; Ferriss and Zador, 2022; Murphy et al., 2021; Burril et al., 2018 "There's the climate change part, there's bycatch and things like that. And then not only the ocean life, but also what's happening in our spawning rivers. The health of those because of climate change; too much snow, not enough snow; too cold, too warm. How different everything is changing. I think there's a lot of things that come into play."

> Kuskokwim River Inter-Tribal Fish Commission, 2023

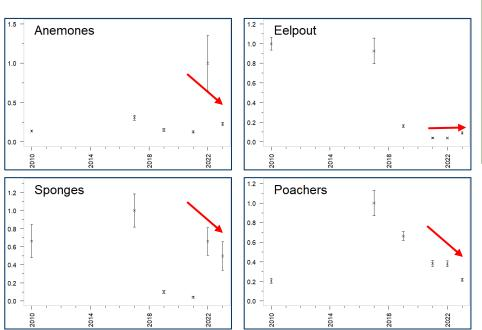


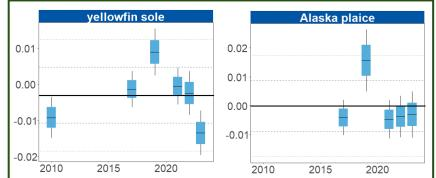
"There were more chums in the river [in 2023] and people were catching more; but when compared to the past 40 years and even just 10 years ago, there were far less chums in the river running and being caught by the people now. We should not pretend that this season's slight increase means the chum run has significantly improved."

> Kuskokwim River Inter-Tribal Fish Commission, 2023

NBS

Direct and indirect measures of benthic productivity were mixed, but largely showed declines





- Anemone biomass **low** in 2023.
- Sponges more variable; biomass **moderate** in 2023.
- Continued **low** biomass of eelpouts in 2023.
- Continued **declining** trend in poachers since 2017.
- Yellowfin sole condition **decreased** to time series low in 2023.
- Alaska plaice condition remained just **below** the time series average.

The Bering Sea has cooled relative to the recent warm stanza (2014-2021), but largely remains warmer than average *Cumulative thermal stress is lower; species distributions and predator/prey interactions are impacted by cold pool extent*

SOUTHEASTERN BERING SEA: AN ECOSYSTEM IN TRANSITION

Metrics indicate poor primary productivity while secondary productivity was moderate to low *Potential bottom-up limitations throughout the food web*

Integrated measures of pelagic productivity were mixed

Cumulative impacts of thermal exposure & prey limitations during extended warm phase; Potential competitive pressure from large year classes (i.e., Togiak herring, Bristol Bay sockeye salmon)

Metrics of benthic productivity were mixed, but largely showed declines Echinoderms (i.e., brittle stars) continue to do well; multiple crab stocks continue to show declines

NORTHERN BERING SEA: SOME SIGNS OF RECOVERY IN THE PELAGIC SYSTEM

Biological response has differed from the southeastern shelf ecosystem Faster ecological response to cooler conditions

Primary productivity was low; secondary productivity was higher, especially for euphausiids Improved bottom-up conditions relative to the southern shelf

> Integrated measures of pelagic productivity were mixed Some signs of recovery, though several salmon stocks still well below average

Measures of benthic productivity were mixed, but largely showed declines Understanding drivers and impacts of changes in benthic community in the NBS remains limited