BSAI Crab Management

NSRKC specs and Crab Plan Team Report

Agenda Item C-1 February 2019

BSAI Crab Plan Team:

Katie Palof (ADF&G-Juneau), Co-Chair

Martin Dorn (NOAA Fisheries/AFSC-Seattle), Co-Chair

Ben Daly (ADF&G-Kodiak), Vice-Chair

Diana Stram (NPFMC), Outgoing Coordinator

Jim Armstrong (NPFMC), Incoming Coordinator

Bill Bechtol (UAF)

Ginny Eckert (UAF/UAS)

Brian Garber-Yonts (NOAA Fisheries/AFSC-Seattle)

Krista Milani (NOAA Fisheries/AKRO-Juneau)

André Punt (Univ. Of Washington)

Shareef Siddeek (ADF&G-Juneau)

Buck Stockhausen (NOAA Fisheries/AFSC-Seattle)

Cody Szuwalski (NOAA Fisheries/AFSC-Seattle)

Miranda Westphal (ADF&G-Dutch Harbor)

Vacant (ADF&G)

Vacant (AFSC Kodiak)





January 2019 Crab Plan Team Report

- No NMFS/NOAA staff (~half of CPT)
 - Constrained agenda
 - Issues moved to May:
 - Snow crab PSC limit
 - VAST SMBKC and other
 - SMBKC rebuilding
 - Tanner crab
 - Economic SAFE
- Membership:
 - Bob Foy
 - Martin Dorn and Katie Palof provisional Co-chairs
 - Ben Daly (ADF&G) Chair at Jan CPT meeting
 - 2 vacancies (NMFS & ADF&G)

January 2019 Crab Plan Team Report

- NSRKC final OFL/ABC
 - fishery & Research
- GMACS update
- SMBKC rebuilding plan
- AIGKC model update
- Tanner MSE
- Other NSEDC
 - NSSP plant tour,
 - Winter NSRKC thru-the-ice fishery

BSAI Crab Stocks Management Timing

Aleutian Islands golden king crab
Pribilof Islands golden king crab
Western Aleutian Islands(Adak)*
red king crab
Pribilof Islands blue king crab*

Assessed in May/June

Now on triennial cycle, next assessment in 2020

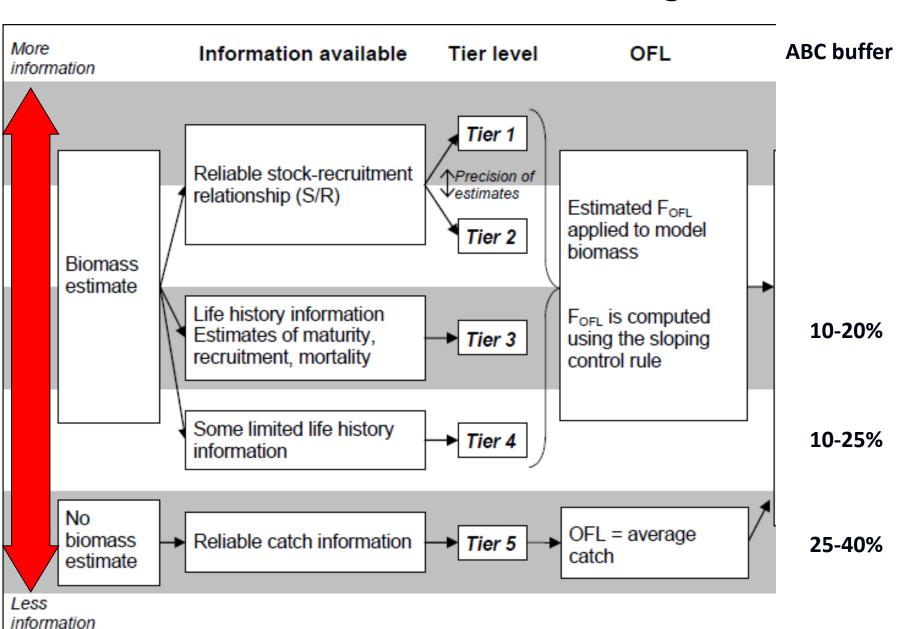
EBS snow crab
Bristol Bay red king crab
Tanner crab
Pribilof Islands red king crab
St. Matthew blue king crab

Assessed in September/October

Norton Sound red king crab



BSAI Crab Stocks Management



Norton Sound red king crab

- Northern most red king crab fishery
- Entire life-history in < 40m depth
- Many life-history details unknown ("borrowed" BBRKC)
- Commercial fishery since 1977
 - Winter commercial and subsistence (nearshore through ice)
 - Summer commercial (offshore)

NSRKC fisheries and data overview

(Justin Leon, ADF&G Nome)

Data sources:

- ADF&G trawl: ~ triennial, abundance / lengths
- ADF&G pot: 1981-2012 (most years), lengths
- Commercial (summer): June-Sept
 - 40 pot limit, most vessels 20-40 ft
 - Retained catch, CPUE, length comp data 1977-1990 + 1992-2018
 - Total catch data 2012-2018 (voluntary observer program started in 2012)
 - Discard data 1987-1990, 1992, 1994, 2012-2018
- Commercial (winter): Jan-April
 - Retained catch: 1978-2018
 - Retained lengths: 2015-2018
- Subsistence (year round)
 - 10 yr ave: 99 winter permits, 17 summer permits
 - Total and retained catch data 1976-2018
- Tagging
 - 1980-2018: biological data + recovery location
- Observer
 - summer (2012-2018), winter (2016-2018)

NSRKC fisheries and data overview (Justin Leon, ADF&G Nome)

Knowledge gaps:

- Natural mortality
- Stock-Recruitment relationship
- Female info
- Rearing grounds
- Stock structure inside closure line
- Tag recovery information
- Observer coverage (i.e., temporally and spatially proportional to harvest)

NSRKC biology overview

(Jenn Bell, ADF&G Nome)

Trawl survey spatial coverage

- Core area: 60 stations
- CPT recommendations on untrawled stations
 - Environmental covariates (temperature, bathymetry) to define strata
 - VAST

Male size at maturity

- Physiological mature assumed at 50 mm CL
- Borrowing from RKC studies around Kodiak
 - 91 mm CL
 - Based on ratio of male : female size at maturity
- Some NSRKC chela data, but more needed
 - especially at smaller size classes (50-100 mm CL)

NSRKC biology overview

(Jenn Bell, ADF&G Nome)

Where are the large males?

- Not in survey or fishery
- Model estimates high M for large size classes
- Alternative theories:
 - nearshore in summer (i.e., not in survey),
 - migrate out of fishing grounds

Observer program data collection

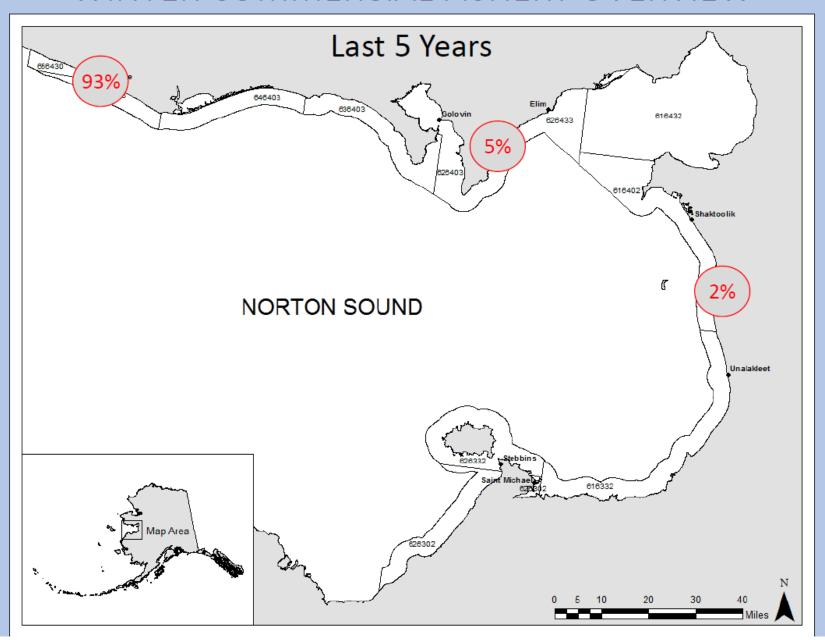
- Concerns
 - coverage (~1% of total pots)
 - small boats limit ability to host observers
- Idea: "Observer logbook": fisherman self-record data
- Retention rates
 - rings vs mesh

Norton Sound Red King Crab Final Stock Assessment

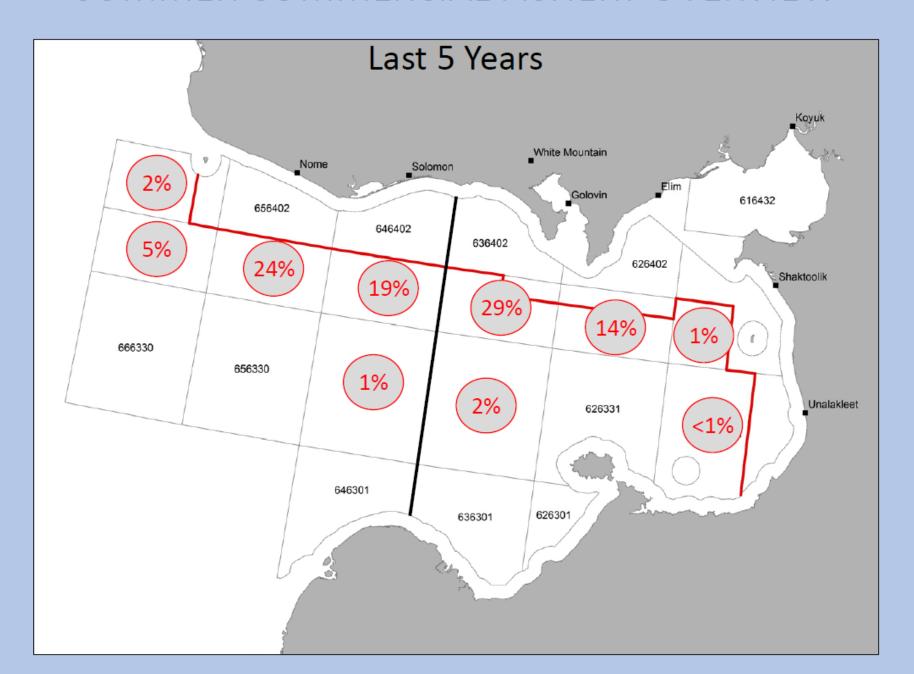


Toshihide "Hamachan" Hamazaki and Jie Zheng Alaska Department of Fish and Game

WINTER COMMERCIAL FISHERY OVERVIEW



SUMMER COMMERCIAL FISHERY OVERVIEW

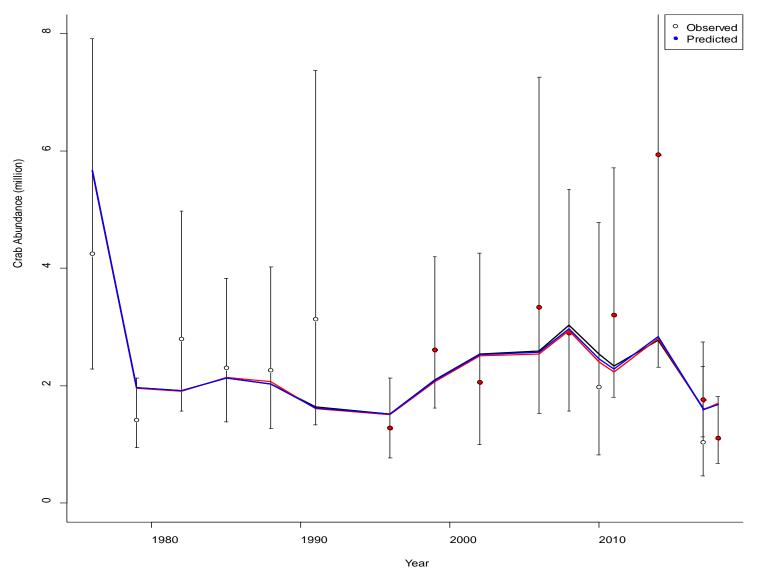


White circles: NMFS survey

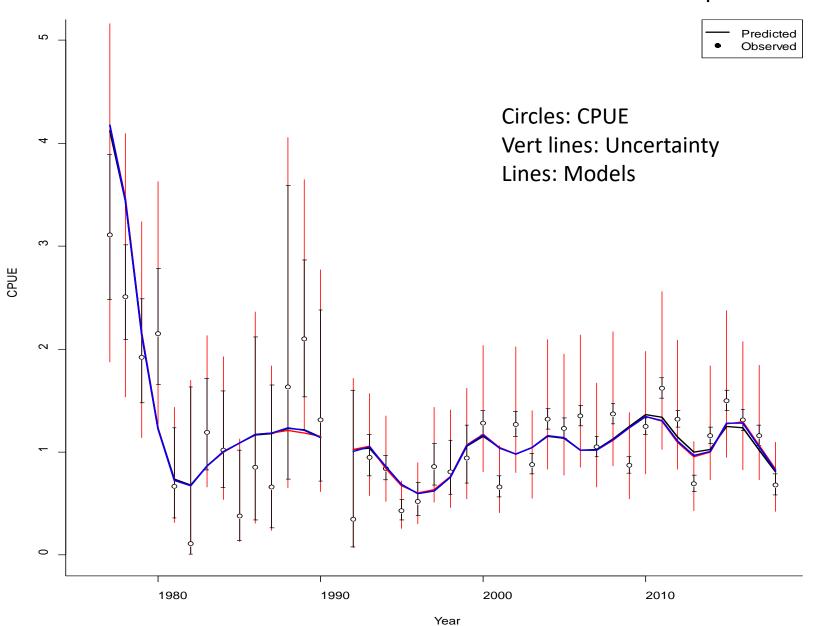
Red circles: ADF&G survey

Lines: models
Trawl survey crab abundance

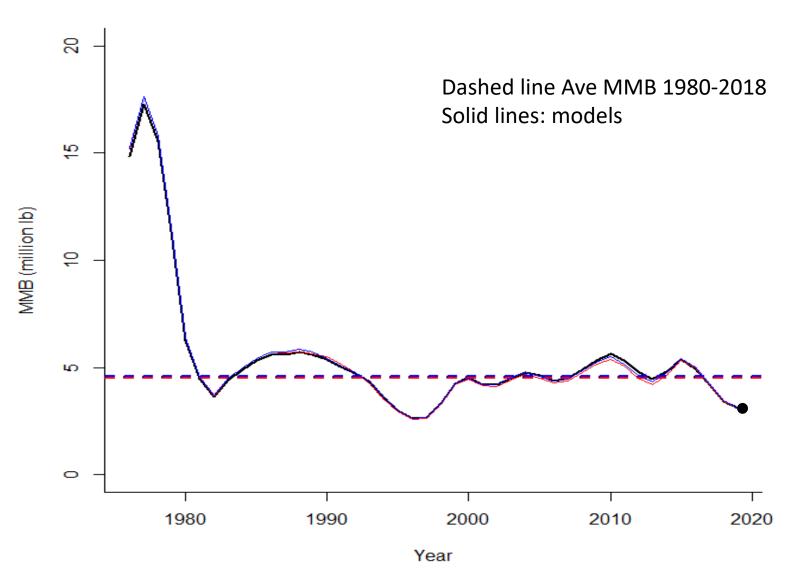




Summer commercial standardized cpue







Assessment Model Assumptions

	Immature	Mature	Legal
1	64-73		
2	74-83		
3	84-93		
4		94-103	
5			104-113
6			114-123
7			124-133
8			≥ 134

- M = 0.18 for LC 1-6, higher mortality of classes 7 and 8
- Same selectivity and catchability for New and Old Shells
- Discard mortality = 0.2
- Fishery harvests occur instantly:
 - Winter fishery: Feb 01: Nov May
 - Summer fisher: July 01: Jun Sept
- Winter catch selectivity = winter pot survey selectivity

CPT Discussion: model scenarios

Catch selectivity:

- Base model
 - Retained catch fixed
 - Total catch estimated
- 8 model scenarios
 - Estimate for total catch and retention
- Discard data
 - 1987-1994 data
- Two periods
 - pre and post super exclusive (1994)

CPT model recommendations

Authors recommend model: 18.2b

 (estimates retention selectivity for winter and summer fisheries including 2012-2018 total catch length comp data, 1987-1994 discard length comp data, and 2015-2018 winter commercial retained length-shell comp data)

CPT concurred

- **OFL** = 110 t
 - Retained catch OFL
- **ABC** = 20% buffer = 90 t
 - Consistent with
 - CPT recommendation January 2015
 - Other Tier 4 stocks (SMBKC)
 - High survey CV
 - Survey frequency (triennial)

Stock Status

- 2018 total catch = 150 t
- 2018 OFL = 200 t
- Overfishing did not occur
- 2018 MSST = 1.09 thousand t
- 2018 MMB = 1.85 thousand t
- Stock is not overfished
- 2019 MSST = 1.03 thousand t
- 2019 MMB = 1.41 thousand t
- Stock not approaching overfished status

CPT recommendations

- ADF&G trawl survey biomass estimates
 - VAST
- Sensitivity analysis on mark-recapture data
- Survey Q for NOAA and ADF&G trawl surveys.
- Chela-carapace length data
- CIE recommendations (e.g., jittering).

CPT Discussion: Tier 4 vs Tier 3

- Uncertainties:
 - High *M* at 2 largest size bins:
 - emigration vs mortality
 - Lack of male maturity data
- Tier 3 OFL = 1.86 Mlb
 - 7.75 x Tier 4 OFL of 0.24 Mlb
 - Large M for large crabs
- Length dependent OFL
 - Did not discuss
- Full CPT not present discuss broadly
- Not appropriate to elevate to Tier 3 at this time

Current status:

- Used for last two SMBKC assessments
- Being considered for application to data for the BBRKC OFL/ABC setting in Sept 2019
- Much of the coding done and tested
- Needs extension to allow for terminal molt (needed for snow + Tanner)
- Can use instantaneous or continuous F (this was improved from previous versions)

Updates since fall 2018

- Instantaneous mortality corrected
- Additional selectivity options
- Retention and growth (all selected in the CTL file)
- Data only in DAT file, all specification via CTL file
- OFLs can be computed using crab harvest control rules
- Projections undertaken and all base models converge with low final maximum gradients and there is no evidence for differentiability issues

High priority next steps:

- MCMC sampler output
- Final check for entire program
- Calculation of reference points (Tier 3 and 4; F35%)
- Calculation of OFLs
- Creating a forecast file

Medium priority next steps:

- Labels (e.g. MALES instead of 1)
- Sex- and length-class-specific basal M
- Fished and unfished initial size-structure option
- Graphical summaries
- Testing Pribilof Island red king crab
- Updating SMBKC and BBRKC assessments
- Technical appendix for model specifications

Other recommendations:

- Implementing the AIGKC and NSRKC assessments in GMACs
- Implementing terminal molt in the snow and Tanner crab assessments

For May 2019 CPT meeting:

- Bridging analysis for BBRKC to make sure no issues arise in the results
- Assuming there are no problems, the BBRKC assessment will be conducted in GMACS for CPT evaluation at the September 2019 CPT meeting
- The next stock assessment to be conducted in GMACS is Pribilof Islands red king crab

AIGKC (M.S.M. Siddeek et al., ADF&G)

Issues for 2019/2020 (and beyond) assessments

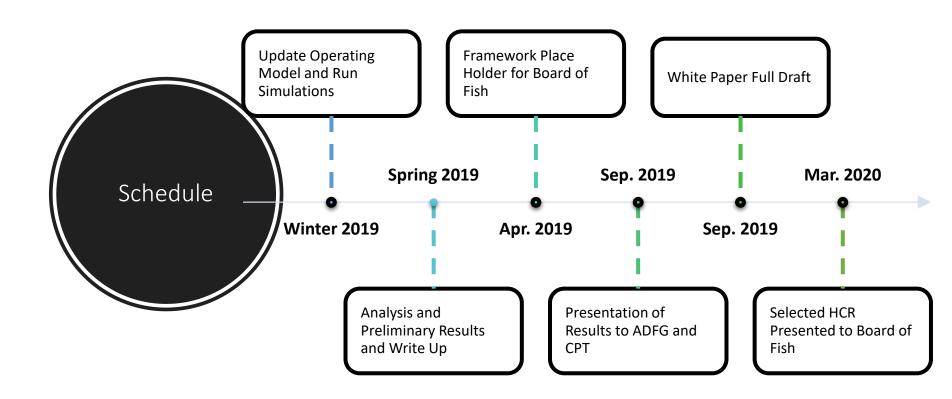
- Timing of data for OFL/ABC setting
- Chela data re-analyses for estimating size at maturity
- Industry cooperative survey data
- Area*Year interactions in CPUE standardization
- Spatial modeling via VAST
- Retrospective analyses
- Jittering

Tanner crab MSE

(Maddison Shipley, UW)

- Developing MSE for masters thesis
- Evaluate 7 state harvest policies: MMB, MFB, LMB considered
- Discussed simulation structure for projections
- Performance metrics: conservation, economic
- Finalizing harvest policy scenarios and performance metrics for spring simulations

Tanner MSE timeline



When would the SSC like to see a presentation on the MSE?

Norton Sound Economic Development Corporation's (NSEDC) office visit

Presentation/discussion regarding on NSEDC interests and activities by several of their staff:

- Tyler Rhodes, Wes Jones, John Baker, Ashley Dunker, Dawn Wehde and Renae Ivanoff
- Adam Bockman, Simon Kinneen
- Salmon, halibut, and red king crab fisheries.
- Chum and coho salmon hatchery program, releases in Snake River
- Community support
 - employment, access to fishery resources, fuel needs, small business support,
 education and other social benefits, financial assistance.
- Winter commercial red king crab fishery in Norton Sound
 - live market to Korea, harvested through sea ice:
 - air temperature, wind, and ice melt must be properly dealt with to maintain a high product quality.

St Lawrence blue king crab (not included in the Federal FMP).

Norton Sound Seafood Products plant tour

- Staff (Josh Osborne) gave overview of plant activities
- Employ approx. 40 people in summer
- Red king crab live or frozen
- Hold up to 12,000 lbs live crab
- Output up to 30,000 lbs frozen crab per day
- Live crab
 - Almost all to Korea
- Frozen market crab
 - 2 market categories based on shell condition.
 - Almost all to Japan.
- Processing halibut
- Beginning to process Pacific cod.

Norton Sound Seafood Products plant tour







Winter through-the ice crab fishery viewing

Winter fishery demonstration: pot setting

Step 1: drive snowmachines onto sea ice

Step 2: cut a hole in the ice

Step 3: drop a crab pot in hole

Ice core sample: freeze thaw cycles, algae growth

The Team was exceptionally grateful to everyone that helped to facilitate the excursion!!!





