D1 Small Sablefish Release Staff Update, June 2023



Sara Cleaver, Council Staff

Action:

- 1. Review staff update paper
- 2. Provide direction on prioritizing next iteration of analysis



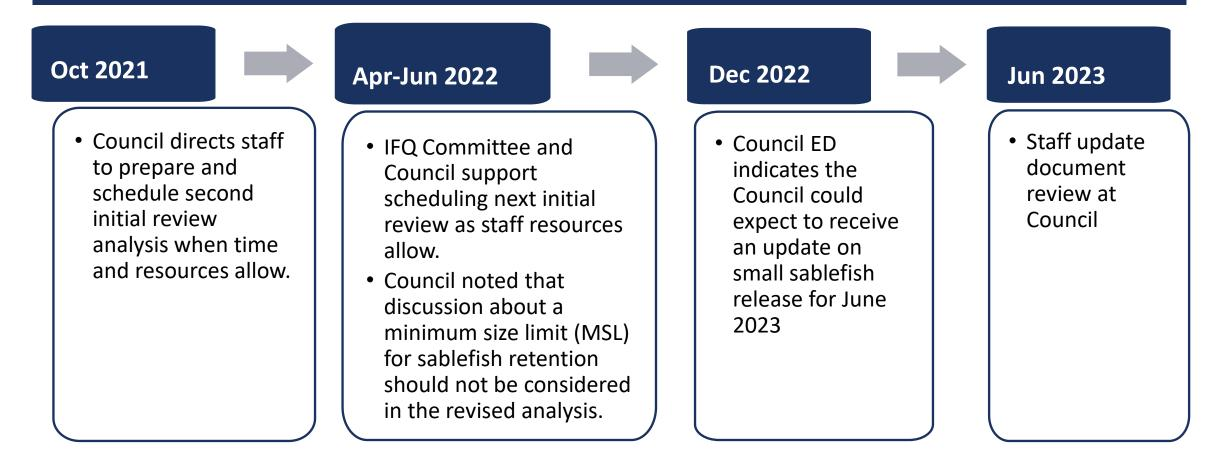


History of Action (p3)

Apr 2018	Oct 2018- Dec 2019	Dec 2019	Feb 2021	Apr 2021
 IFQ fishermen provide Council testimony regarding influx of small, low- value sablefish in catch. Council initiates a discussion paper on a proposal to release small sablefish. 	• Council reviews 3 discussion papers on the small sablefish release issue.	• Council adopts a purpose and need statement and develops alternatives to initiate analysis.	 Council receives initial review analysis SSC recommends additional analyses before final action Council postpones action until IFQ Committee can review analysis. 	 IFQ Committee considers small sablefish release a high priority.
				2



History of Action (cntd)







Purpose and Need, p5 Dec 2019



Large year classes of sablefish result in significant catches of small sablefish in the IFQ fixed gear fisheries. Small sablefish have low commercial value and current regulations require IFQ holders to retain all sablefish. Available data suggest that survival rates for carefully released sablefish are high. Operational flexibility to carefully release sablefish may increase the value of the commercial harvest and allow small fish to contribute to the overall biomass.

Alternatives, p5

Alternative 1, No Action

Under the No Action alternative, all regulations and FMP language related to a prohibition on discarding sablefish would remain intact.

Alternative 2, Allow Voluntary Careful Release of Sablefish in the IFQ Fishery

Eliminate the regulatory restrictions that prohibit release of sablefish caught by sablefish IFQ vessels as well as the FMP provision prohibiting discarding.

Element 1: DMRs

Apply a DMR to discarded sablefish of:

- 1. 5%
- 2. 12%
- 3. 16%
- 4. 20%

Sub-option: Select different DMRs for pot gear and hook and line gear

Element 2: Catch Accounting

Option 1: Sablefish discards will be estimated using observer and EM data with a DMR applied annually as part of the specifications process.

Option 2: Sablefish discards will be estimated pre-season based on AFSC longline survey encounter rates of sub-three pound sablefish with the DMR applied annually as part of the specifications process.

Element 3: Discard Mortality Accounting

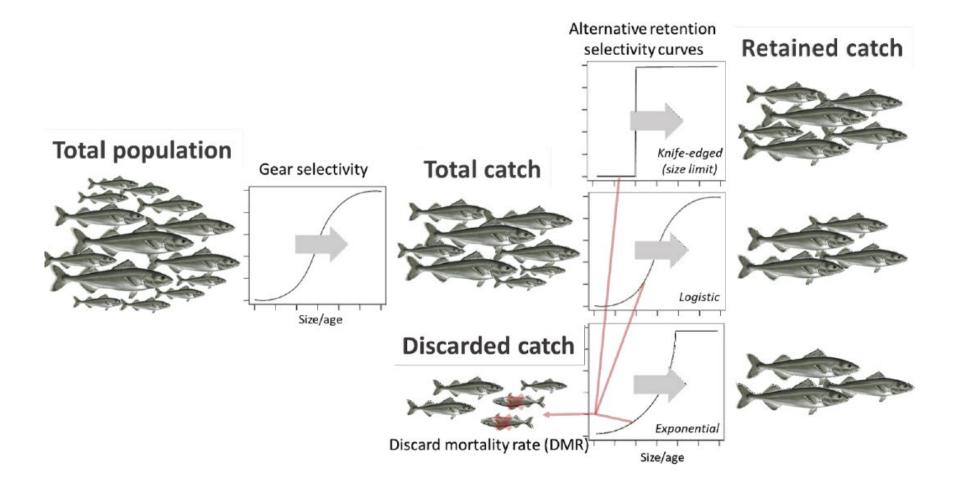
Sablefish discard mortality associated with the IFQ fishery will be accounted for in the stock assessment. The analysis should describe the potential implications of voluntary discards on the sablefish stock assessment and specifications process.

Element 4: Monitoring and Enforcement

The analysis should describe potential monitoring and enforcement provisions that could improve estimates of voluntary and regulatory discards.



Setting the Stage: Retention Selectivity







Summary of Findings from Initial Review Analysis (Feb 2021), p6

- Continued decline in market prices for smaller sablefish → poor economic conditions in fishery
- Stock related (spawning biomass) and economic (yield, ex-vessel value) impacts dependent upon size of fish discarded and DMR.
- Increasing harvest of large sablefish would put increasing pressure on spawning biomass.
- Voluntary discards would increase uncertainty in stock assessment, likely decrease in ABC
- Impacts vary based on management area based on differences in population size distribution





SSC Recommendations (February 2021) (p4)

The SSC concluded that there are two unresolved questions that are central to understanding the effects of the proposed amendment:

1. What is the impact on the age structure and overall productivity of the stock under different rates of discard mortality and for different gear and discard selectivity profiles?

2. What is the impact on the uncertainties in the stock assessment, and the required buffers in setting ABC, arising from knowledge gaps introduced by not knowing gear selectivity or discard selectivity and mortality in a mostly unobserved fishery?

"The SSC recognizes that this analysis provides the basis for a time-sensitive action, but the SSC concluded that the analysis does not fully address these questions and recommends that the draft amendment is not ready for final action"





JUNE 2023 UPDATE PAPER

- Changes in Stock Status
- Fishery and Market Updates
- Comparison of Yield Per Recruit / Knuckey Analyses
- Monitoring Considerations for Estimating Discards
- Discard Mortality Rate (DMR) Considerations
- Stock Assessment Considerations and Effects on Uncertainty
- Tradeoffs and Workload Considerations / Next Steps



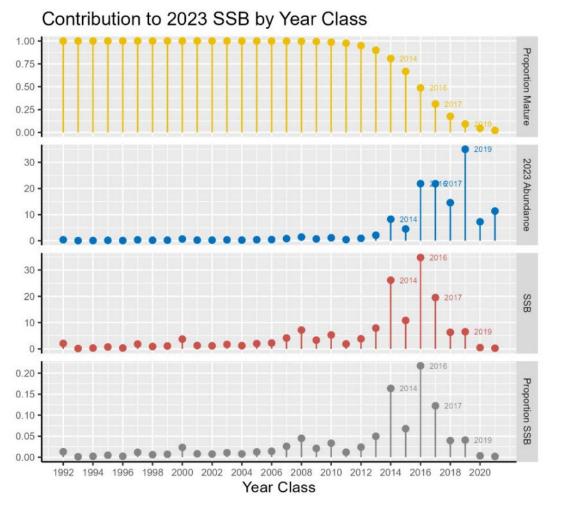




Stock Status Updates, p6

- similar increasing population trends as in 2021
- decline in older, fully mature fish and fully grown fish since 2011
- uncertainty for recent recruitment estimates, cohorts need to survive to maturity to ensure long-term productivity

Figure 2

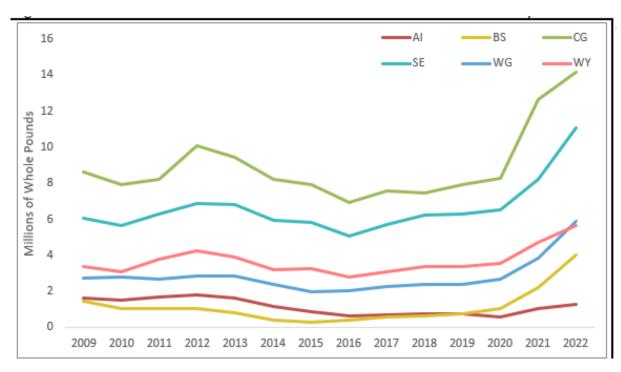




Fishery and Market Updates, p9

- Increasing shift from HAL to pots in response to whale depredation concerns
- Large increases in ABC and catch
- Catch/ABC is lower in recent years: in 2022, 63% of the total quota was harvested compared to 87% in 2016.

Figure 4, sablefish IFQ landings

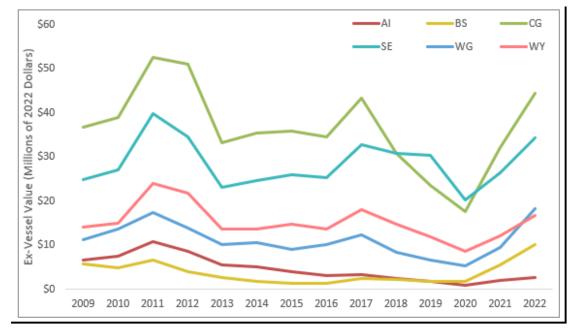






Fishery and Market Updates, cntd

Figure 4, ex-vessel value



Average Ex-vessel value per trip by management area in 2022 dollars. Source: ADFG/CFEC Fish Tickets, data compiled by AKFIN in Comprehensive FT.

Table 1

Year	AI	BS	CG	SE	WG	WY	All Areas
2010	\$79,801	\$28,953	\$63,857	\$49,768	\$76,253	\$71,891	\$59,350
2012	\$79,071	\$26,112	\$79,399	\$56,962	\$69,052	\$93,327	\$68,727
2013	\$65,182	\$21,384	\$49,161	\$40,748	\$50,041	\$61,640	\$47,107
2014	\$65,696	\$17,844	\$59,128	\$46,504	\$62,399	\$66,916	\$54,302
2015	\$56,272	\$17,031	\$61,057	\$46,401	\$48,536	\$65,770	\$53,326
2016	\$57,246	\$19,221	\$53,612	\$48,135	\$51,641	\$61,885	\$51,395
2017	\$59,528	\$30,700	\$64,334	\$54,758	\$67,321	\$82,503	\$62,053
2018	\$37,114	\$33,136	\$39,936	\$44,628	\$47,262	\$58,214	\$44,164
2019	\$27,685	\$23,623	\$34,888	\$44,038	\$43,123	\$43,892	\$39,390
2020	\$22,936	\$27,754	\$29,001	\$26,621	\$44,952	\$30,402	\$29,073
2021	\$42,524	\$51,450	\$52,201	\$31,586	\$86,882	\$40,321	\$43,466
2022	\$82,566	\$80,806	\$67,312	\$39,770	\$119,333	\$54,579	\$59,121
Total	\$58,936	\$32,877	\$54,223	\$43,186	\$62,922	\$59,260	\$50,879





Fishery and Market Updates, cntd

 Table 2
 Alaska-wide average sablefish processor size grade prices accessed from AKFIN on May 12, 2023 and includes landings data through April 2022. Data were limited to sablefish landed in the IFQ/CDQ management programs by pot and hook-and-line gear. Prices were weighted by catches within FMP subarea, in 2022 dollars. Note that data from 2023 are incomplete and may not be comparable to annual data in previous years.

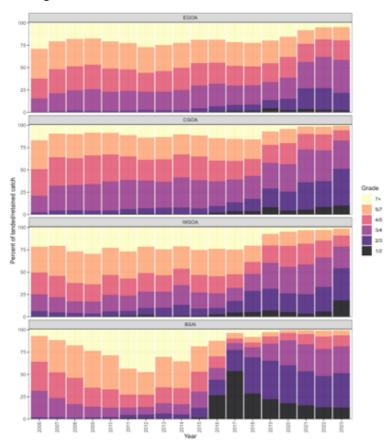
Year	Grade 1/2	Grade 2/3	Grade 3/4	Grade 4/5	Grade 5/7	Grade 7+
2015	\$4.30	\$4.46	\$5.74	\$6.67	\$8.21	\$9.49
2016	\$4.75	\$5.18	\$6.24	\$7.14	\$8.82	\$10.78
2017	\$5.33	\$6.28	\$7.64	\$8.79	\$10.04	\$11.37
2018	\$1.66	\$3.09	\$4.51	\$5.66	\$8.89	\$9.82
2019	\$1.60	\$2.43	\$3.42	\$4.56	\$7.46	\$8.77
2020	\$0.50	\$1.53	\$2.21	\$2.82	\$4.41	\$6.92
2021	\$1.09	\$2.30	\$2.94	\$3.39	\$4.49	\$6.71
2022	\$0.96	\$2.02	\$2.79	\$4.26	\$7.03	\$8.17
2023	\$0.64	\$1.29	\$1.84	\$2.63	\$5.49	\$6.73





Fishery and Market Updates, cntd

Figure 7 Sablefish processor size grade compositions (percent of landed catch by size grade) by management area. Each panel represents a management area processor size grade. Data accessed from the Alaska Fisheries Information Network (AKFIN) on May 12, 2023 includes landings data through April 2023. Note that data from 2023 are incomplete and may not be comparable to complete annual data in previous years. Data were limited to sablefish landed in the IFQ/CDQ management programs by pot and hook-and-line gear.







Comparison of YPR / Knuckey Analyses (p14)

NPFMC 2021

≤ 3lbs dressed weight = 4.76 lb fish (whole/round lbs)

=58 cm (22.8 in fork length, 24 in total length)

Grade 2/3 fish

Evaluated retention selectivity scenarios:

• Full retention, knife-edged (minimum size limit), logistic, exponential

DMRs between 5% and 100%

Knuckey

≤ 3 whole/round lbs = 1.9lb dressed =50cm fork length, 21 in total length Grade 2/3 fish Minimum size limit DMR of 11.7%



Both found under low DMRs and MSL, small increase in yield and fishery value under long-term average conditions



Monitoring Considerations for Estimating Discards (p15)

Ensuring accurate catch accounting in Council-managed fisheries

- To reduce waste and account for catch, Council recommended retention requirements for IFQ when it built the IFQ Program
- Requiring retention allows for accurate catch accounting and debiting of IFQ accounts
- Because full retention of sablefish is a fundamental design provision of the IFQ Program, monitoring and enforcement would need to be modified for accurate catch accounting and to collect fishery information necessary to estimate discards.





Monitoring Considerations for Estimating Discards (p16)

Estimating Discards in the Sablefish IFQ Program

- Accurate estimates of catch are needed for inseason mgmt. and assessment
- Majority come from observer data, which are limited in sablefish IFQ fishery (p16)
 - Observers collect # and size of fish on total (unsorted) catch. Current protocols do not allow for separate retained/discarded. Would require major changes to protocols at the cost of other monitoring priorities
 - EM data could provide # of fish discarded, but not size.
- Current assumption used is that weight distribution of discards is similar to that of retained catch. (due to full retention requirement).
 - Enables estimation of size distribution and amount of total fishery removals





Discard Mortality Rate (DMR) Considerations (p18)

Council alternatives (5, 12, 16, 20%) are proxy values assessed and described in previous discussion papers. Some of these are used by other agencies or regions.

None account for postrelease depredation by whales DMR for Alaska sablefish IFQ fishery would need to be scientifically established.





Requirements applicable to sablefish discarding in other regions/fisheries (Appendix 2)

Region	Management program		Regulations related to discarding (e.g., size limits, escape rings, application to quota)	At-sea monitoring	Port sampling
Alaska (federal waters)		Hook-and-	Mandatory full retention, no size limit, no discarding allowed		
Alaska (federal waters)	Individual Fishing Quota	Pot		Mix of zero coverage (<40 foot vessels), observers (target in 2022: 19%), and EM (target in 2022: 30%).	None
Alaska (state waters, Chatham Strait and Clarence Strait)	Share	Hook-and- line and Pot	Voluntary release, no size limit, 3.75" escape rings required on all pots, flea bitten or dead fish must be retained. "A permit holder must retain all visibly injured or dead sablefish. Sablefish that are not visibly injured or dead may be released unharmed, but the permit holder must record the live releases in a logbook by gear settings."	None	Yes during Mark-Recap years, as many landings as possible are sampled. For all other years, we sample Mon-Fri work hours.
British Columbia	Individual Transferable Quota	Pot	cm (approx. 21.65 in.). (Sablefish smaller than 55 cm fork length are released). No quota deductions applied to releases of sub-legal fish (0% DMR). Legal sized sablefish released= 100% DMR (100% of discards apply towards	EM. 10% of hauls are video reviewed and tested against logbooks. It is up to fishery manager discretion to determine if 100% video review is required.	100% dockside monitoring provided by third party service provider
British Columbia		Hook & Line	cm fork length are released). No quota deductions applied to releases of sub-legal fish (0% DMR). Legal sized sablefish released= 100% DMR (100% of discards apply towards quota). Exception is troll gear for which there is a DMR of	EM. 10% of hauls are video reviewed and tested against logbooks. It is up to fishery manager discretion to determine if 100% video review is required.	100% dockside monitoring provided by third party service provider

Region	Management program		Regulations related to discarding (e.g., size limits, escape rings, application to quota)	At-sea monitoring	Port sampling
West Coast	Limited Entry/Individ ual Fishing Quota	Trawl	Discarding allowed for all IFQ vessels except "shoreside whiting" vessels (land >50% hake/whiting) engaged in maximized retention. Maximized retention allows for the discard of minor operational amounts of catch at sea if the observer has accounted for the discard. All IFQ discards count towards quota with 100% mortality applied to fish < 28 cm (age-0 fish) and 50% mortality rate applied to fish >= 28 cm	100% observed with a human observer or EM. ~20% of EM trips also carry observer. Vessels 125 ft or longer engaged in at-sea processing (e.g., at-sea whiting catcher- processors and motherships) must carry two observers; all others must carry one.	100% dockside catch monitoring provided by third party service provider to verify landings, as well as generally less than 100% port sampling of biological data by DFW
West Coast	Limited Entry	Hook- and-line and Pot	Discarding allowed, discards count towards quota with 100% mortality applied to fish < 28 cm (age-0 fish) and 20% mortality rate applied to fish >= 28 cm	About 30% coverage on average with observer but varies depending on WCGOP capacity. Vessels 125 ft or longer engaged in at-sea processing must carry two observers; all others must carry one. VMS required when fishing in federal waters.	Generally less than 100% port sampling of biological data by the respective state departments of fish and wildlife
West Coast	Open Access	Hook- and-line	Discarding allowed, 100% mortality applied to observed discarded fish < 28 cm (age-0 fish) and 20% mortality rate applied to fish >= 28 cm	About 5% coverage on average with human observer but varies depending on WCGOP capacity. VMS required when fishing in federal waters.	Generally less than 100% port sampling of biological data by the respective state departments of fish and wildlife

Requirements applicable to sablefish discarding in other regions/fisheries (Appendix 2)



Stock Assessment Considerations / Effects on Uncertainty (p18)

- Under a voluntary release scenario:
 - Data from limited # of observed trips (see Table 3) may not be sufficient to provide an accurate estimate of discards
 - gets extrapolated to unobserved trips, leads to uncertainty in the assessment
 - Challenging to estimate the retention curve (#s/sizes of fish retained) without appropriate monitoring
- Minimum size limits can provide information on size of fish discarded.
- Shifting a portion of fishing effort to older population (larger fish) will likely require reductions in ABC to ensure no overharvesting.





Tradeoffs and Considerations (p20)

- Ability to estimate a retention selectivity curve is based on monitoring capabilities
 - changes to observer sampling would mean other data collections would be reduced.
- MSL could alleviate some of the needs for monitoring changes
- Expansion of EM could result in further loss of biological and length data
- Different scenarios of monitoring and discarding lead to differing levels of uncertainty in assessment
- Shifting effort to larger fish will require adjustments in ABC
- Current harvest control rules do not account for shifting fishery effort to larger, older fish





Next Steps for Council Action (p23)

Options (in no particular order):

- Direct staff to stop working on this potential management action.
- Redirect Alternative 2 to require discarding of sablefish smaller than a minimum size limit, which would need to be specified.
- Proceed with the current action, to evaluate a voluntary release option, and direct staff to bring back a second initial review analysis.
 - several options and decision points (see p23-24):
 - Extent of addressing SSC recs (redirect resources from other stock assessment related work)
 - Changes to monitoring protocols, or accept uncertainty within the stock assessment without backfilling data loss from unmonitored discards





Contributors & Reviewers

Chris Lunsford

Dr. Dan Goethel

Jane Sullivan

Jennifer Ferdinand


Jennifer Cahalan

Phil Ganz

Mason Smith

Alicia M. Miller

Diana Evans



Questions?

Sara Cleaver

Sara.cleaver@noaa.gov

907-271-2809



Extra slides



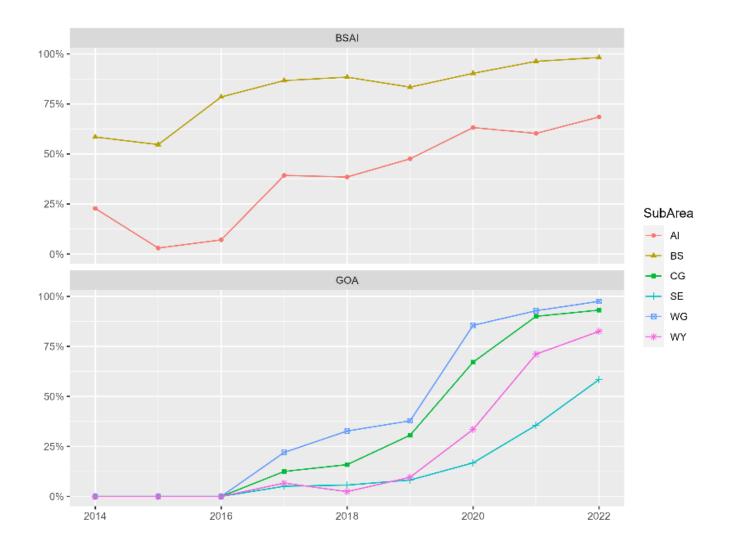




Table 4. Increasing stock assessment uncertainty under a range of discarding and monitoring scenarios, including mandatory full retention (status quo) and voluntary discards with at-sea observers. Results are presented in terms of the stock assessment's capability to estimate gear selectivity, retention selectivity, and discard mortality rate (DMR), where green means variables can be estimated, red means they cannot be estimated, and yellow means they can be estimated with some increased uncertainty.

	Data used in	Abil	ity to estimat	e:	
Scenarios	stock	Gear selectivity	Retention selectivity	Discard mortality rate (DMR)	Example
Mandatory retention with at-sea observers	Age or length compositions from the total catch	Yes	Not needed	Not needed	Status quo
Voluntary discarding with at-sea observers paired with shoreside sampling	Age or length compositions from the retained catch <i>and</i> the total catch (retained + discarded)	Yes	Yes	No	BSAI king, snow, and tanner crabs
Minimum size limit with at-sea observers	Age or length compositions from the total catch (retained + discarded)	Yes	Assume full retention at minimum size limit	No	
Voluntary discards with at-sea observers only	Age or length compositions from the total catch (retained and discarded)	Yes (but may increase uncertainty)	No	No	
Voluntary discards with shoreside sampling only	Age or length compositions from the retained catch	No	No	No	Chatham Strait sablefish

Increasing stock assessment uncertainty



28

Figure 2-10 A simplified diagram depicting the annual cycle of data collection, stock assessment, ABC determination, and harvest specifications under two alternative voluntary discard programs with only at-sea observers or at-sea observers with supplementary shoreside sampling. Data informing catch accounting and stock assessments are highlighted in dark blue and key sources of uncertainty are highlighted in red.

Annual cycle under alternative voluntary discard programs

