Gulf of Alaska Plan Team

SEPTEMBER EDITION

Jim Ianelli **Chris Lunsford**

Sara Cleaver (Council)







Obren Davis NMFS AKRO Craig Faunce AFSC FMA Lisa Hillier **WDFW** Pete Hulson **AFSC ABL** Sandra Lowe **AFSC REFM**

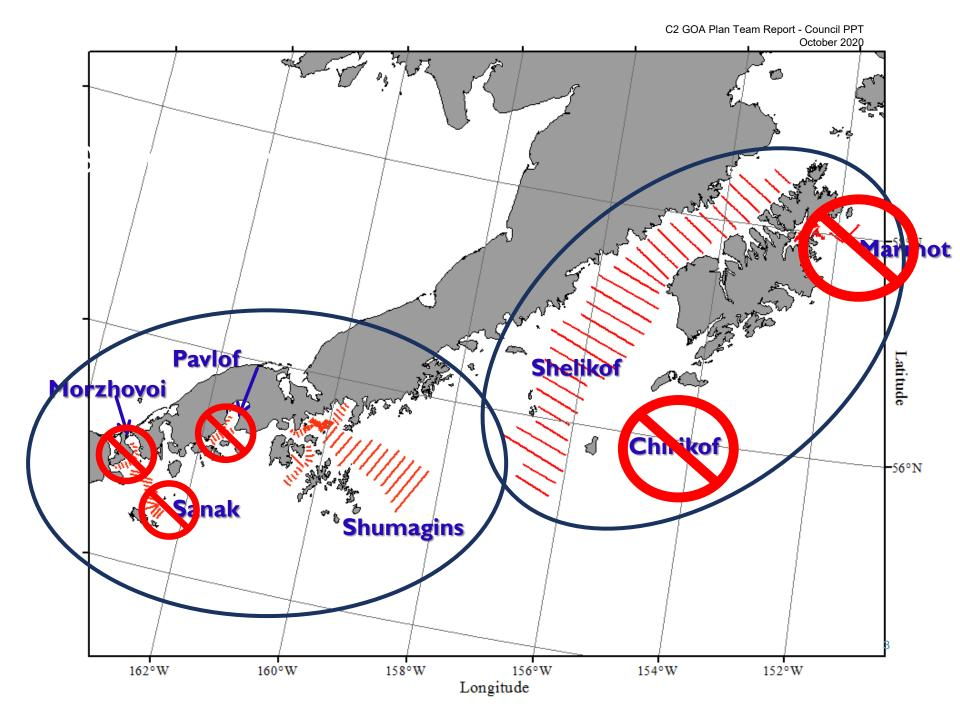
Nat Nichols ADF&G Jan Rumble ADF&G Paul Spencer **AFSC REFM**

Marysia Szymkowiak AFSC REFM **Kresimir Williams AFSC RACE**

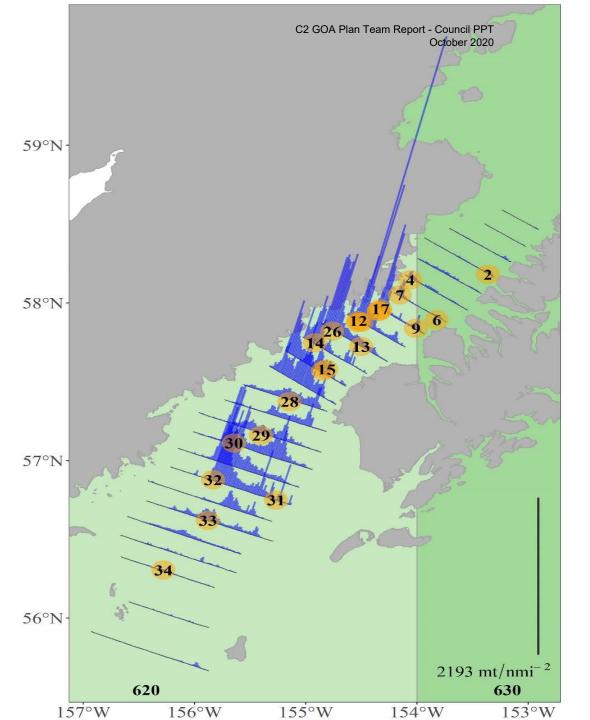
ADF&G vacant **USFWS** vacant

GOA pollock

- Shelikof survey
- VAST application to SE Alaska

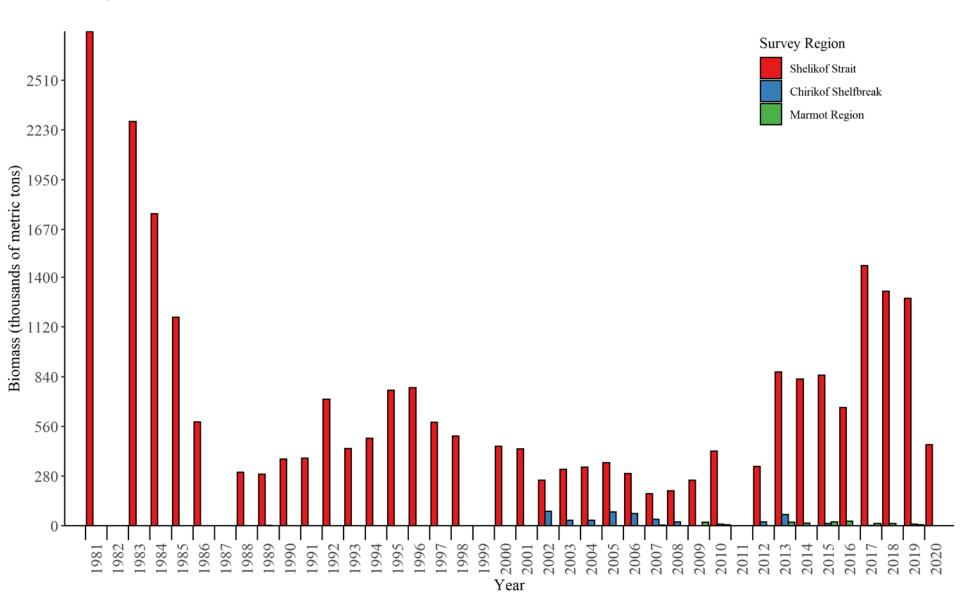


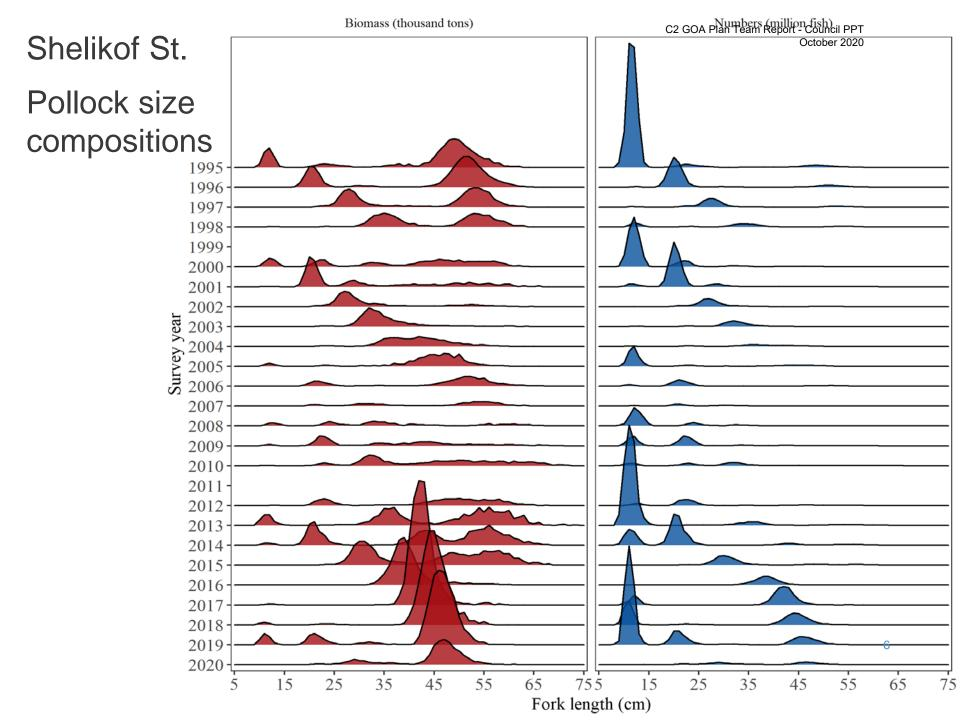
Shelikof St.
Pollock biomass
distribution



Acoustic survey

GOA pollock biomass estimates





Shelikof Survey

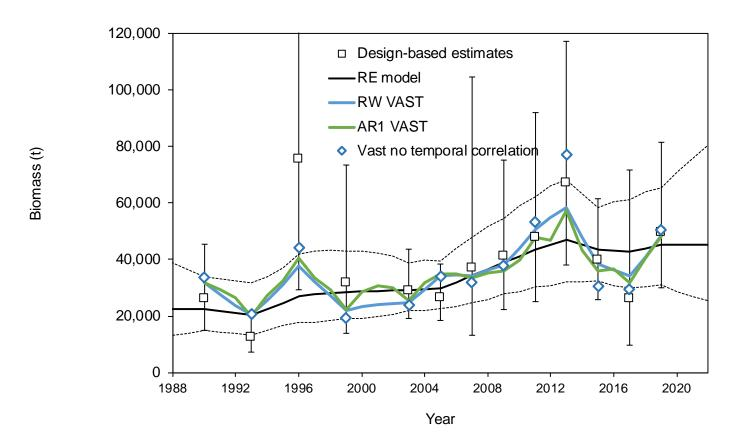
- Down from recent estimates
- Probably fit model better...

GOA Pollock assessment

- Team discussed last year's risk factors ...
 - Aspects on prey availability, smaller zooplanktons appeared to be ok for young pollock
 - The recent survey suggests that the survival may have changed.
- ADFG survey was completed this year in area 620
 - Pollock ages should be available soon
 - Early indications that about the same as in 2019

VAST application to SE Alaska pollock

The Team requested that a comparison of approaches be done for management purposes



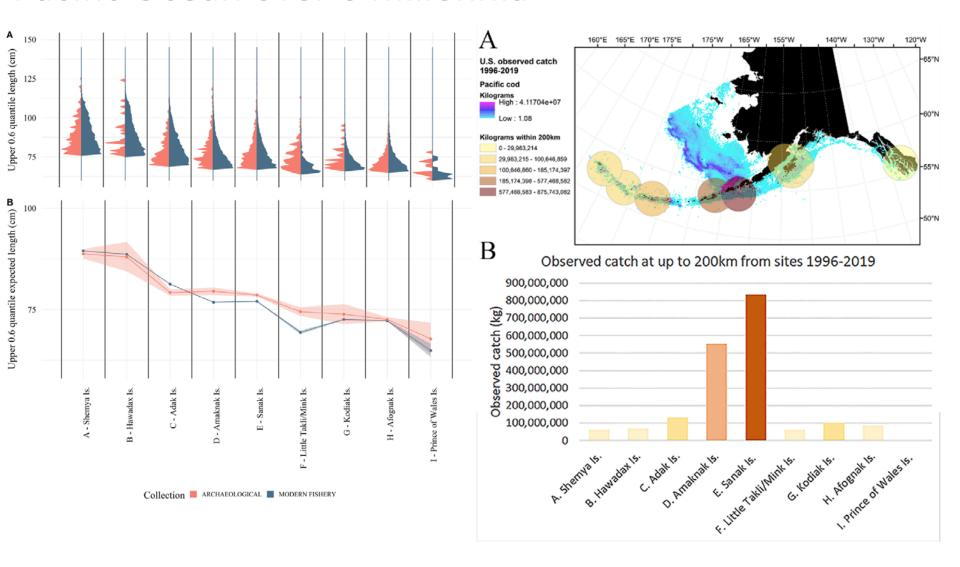


GOA Pacific Cod

Climate-enhanced stock assessment model

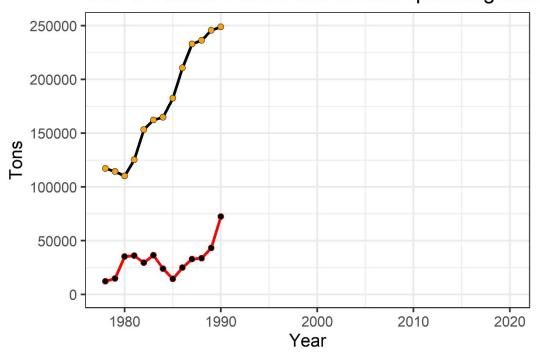
- Marine heatwave cumulative index
 - Natural mortality at age
 - Recruitment
- Sea surface temperature
 - Growth
 - Maturity

West et al. (In press) 'Size distribution of Pacific cod in the North Pacific Ocean over 6 millennia'



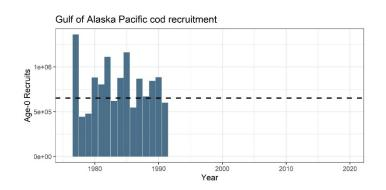
GADID BLOOM AND THE DEVELOPMENT OF THE MODERN DOMESTIC COD FISHERY – 1980'S

 Early 1980's saw a sharp increase in the Gulf of Alaska Pacific cod stock peaking in 1990 with a female spawning stock biomass of 250Kt





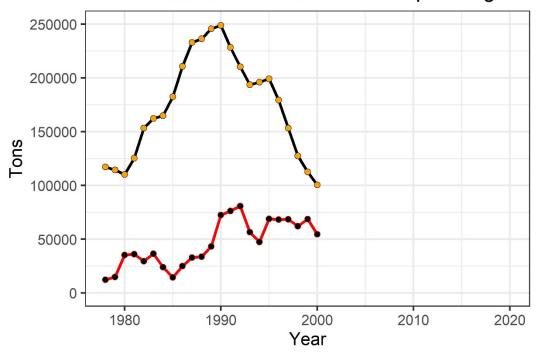
- Annual Catch
- Female spawning biomass



C2 GOA Plan Team Report Council PPT Qctober 2020

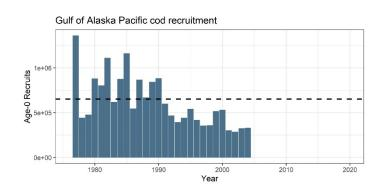
1990-2000'S


- Continuous decline despite relatively low fishing pressure
- Poor recruitment 1991-2004
- 61Kt female spawning biomass in 2008, lowest to date





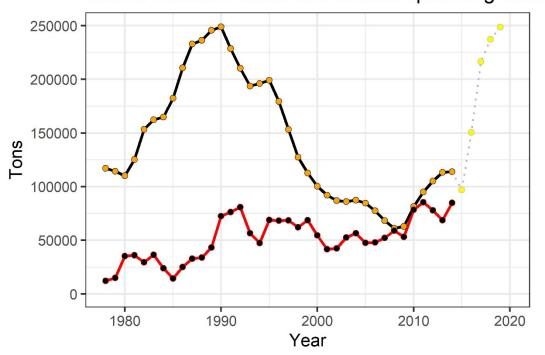
- Annual Catch
- Female spawning biomass





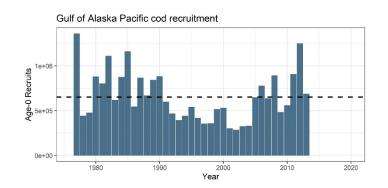
2008-2014

- High recruitment in 2006 through 2012 resulted in a sharp increase in spawning biomass in 2008-2014
- \$103 million US in first wholesale value annually





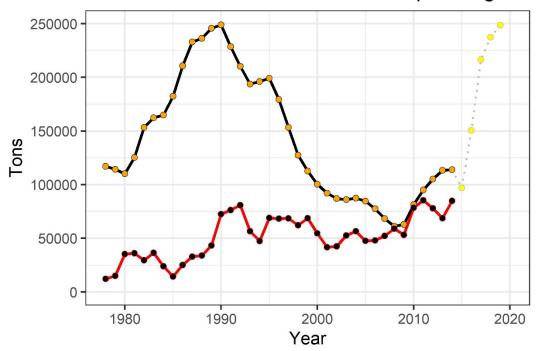
- Annual Catch
- Female spawning biomass





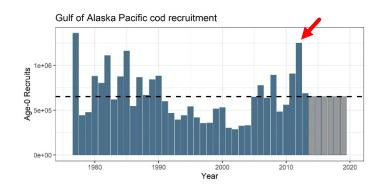
2015-2019 PROJECTIONS

- 2012 year class estimated to be largest since 1977
- Under average conditions spawning stock projected to rise steeply





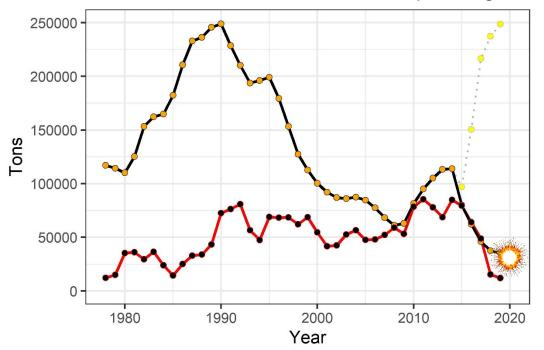
- Annual Catch
- Female spawning biomass





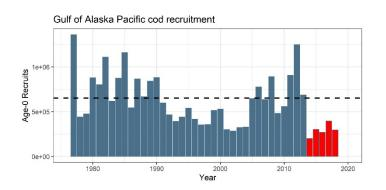
2015-2019 REALITY

- Poor recruitment 2014-2018
- Sudden collapse of the stock
- 2019 lowest female spawning biomass in timeline (33Kt)





- Annual Catch
- Female spawning biomass





2018

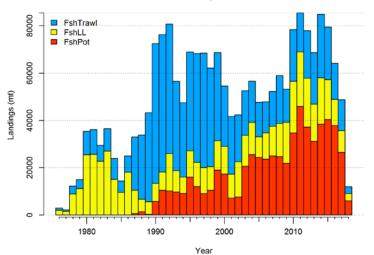
- 80% reduction in ABC
 - 88 Kt in 2017 to 18 Kt in 2018
 - Realized catch in 2018 was 15Kt
 - 69% reduction from 2017
 - Reduction from \$75 to \$32 million in first wholesale value

2019

- ABC further reduced to 17 Kt
 - Realized catch of 15Kt
- Fishery disaster declared 25 September 2019

2020

 Closure of the directed federal fishery as stock status descended below 20% of unfished spawning biomass



STATE CAPITOL PO. Box 110001 Juneau, AX 99811-0001 907-465-3500 fax: 907-465-3532 Governor Bill Walker

STATE OF ALASKA

550 West Seventh Avenue, Suite 1700 Anchorage, AK 99501 907-269-7450 fax 907-269-7461 www.Gov.Alaska.Gov

March 8, 2018

The Honorable Secretary Wilbur Ross United States Department of Commerce 1401 Constitution Avenue, NW Washington, DC 20230

Re: Federal Fishery Disaster

Dear Honorable Secretary Ross

In accordance with Section 31(26) of the Magnuson-Stevens Fluhery Conservation and Management Ac (MSA), we are writing to request that you declare a fishery disaster for the 2018 Pacific Cod Fishery in the Culf of Alaska. The MSA authorizes the Secretary of Commerce to determine if a commercial fishery failure has occurred, and we ask your soonest possible review of this matter due to the importance of these fisheries to local, regional, state, and national economic

Harvest opportunities are significantly limited because the 2018 Pacific Cod total allowable each for the Gulf of Alaska save reduced by 80% compared to 2017. Due to the severety reduced catch himsis, several directed Pacific Cod Fisheries were preemptively closed. Remaining Pacific Cod Fisheries throughout the Gulf of Alaska have performed poorly resulting in drastically reduced value. Due to poor fishery performance and low carch, limits, value of the 2018 Pacific Cod harvest is expected to be \$7.0 to \$8.0 million, or an 81% to 83% decline in revenues from the most recent free year average.

Throughout the Gulf of Alaska, direct impacts will be felt by ressel owners and operators, crew, and fish processors, as well support industries that sell fuel, supplies, and groceries. Local governments will feel the impact to their economic base and the State of Alaska will see a decline in fishery related tax revenue. We believe these impacts are severe enough to warrant this request for fishery disaster declaration for this sarea, and have directed the Alaska Department of Commerce, Community, and Economic Development and the Alaska Department of Fish and Game to provide National Matrine Fisheries Service and your office with any additional information needed to make a determination.

We appreciate your prompt attention to this matter.

Sincerely,

Bell Walker

Bill Walker



cc: The Honorable Lisa J. Murkowski, United States Senate
The Honorable Dan Sullivan, United States Senate
The Honorable Don Young, United States House of Representatives

GOA Pacific Cod

- Heatwave indicators continue to play a role in the stock
- Team discussed data from fishery (observers) and EM and fishery details (e.g., avoiding cod to keep away from rockfish hardcap on cod bycatch)
- Look forward to research and basic models

- Post November 2019 Plan Team events
- 2. GOA POP Internal Review Team
- 3. Preliminary Results
- 4. Recommendations for Fall 2020 Assessment

December 2019 Council meeting:

- Industry requested an internal review of the GOA POP assessment
 - TOR for CIE review emphasize model fit, including
 - Time varying selectivity (or time blocks)
 - Design-based biomass estimators
 - Acoustic-trawl (AT) data as an index of secondary priority
- SSC minutes: "The SSC agrees that the formation of an internal assessment review team prior to the CIE review would be beneficial." SSC recommendations include:
 - Supports continued efforts to provide AT biomass estimates
 - Supports GOA GPT recommendation to explore incorporating AT into the assessment, examining catchability and selectivity, and examining VAST model for POP abundance and apportionment

Dec 2019:

- AP Motion 6: The AP recommends the CIE review Gulf Pacific Ocean Perch in April of 2020, and the terms of reference for the CIE need to prioritize fixing the models' performance and exploring the VAST model. The model should be revised before the September Plan Team meeting to move forward with the new ABC for the November Plan Team and 2021 Specs.
 - Rationale: The POP survey showed twice the POP biomass than the model; a CIE review of POP was recommended by the SSC and is important to model performance in time for use in next year's specification process
- Carried through to Council motion and included VAST model explorations

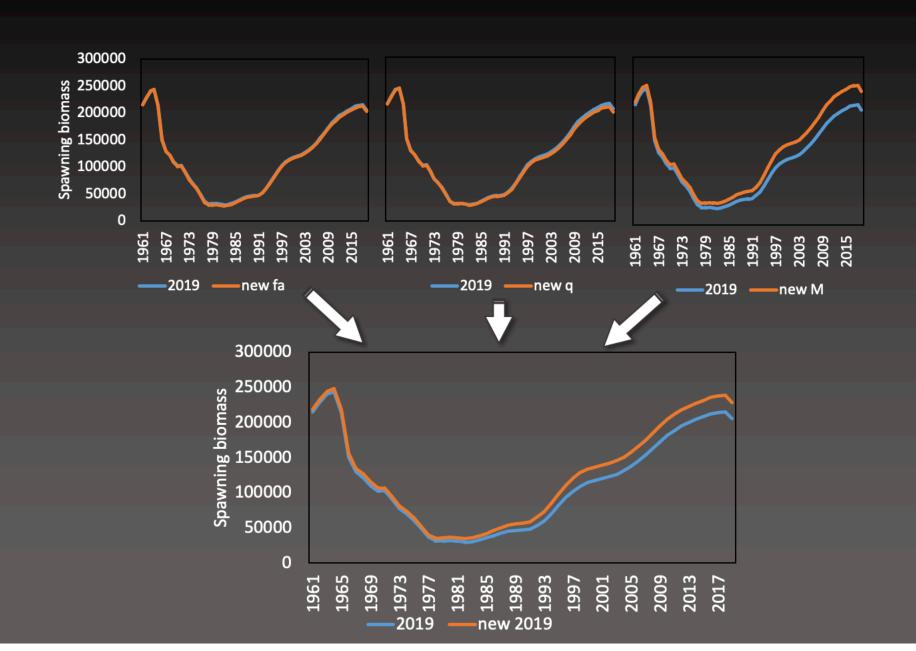
Internal review tasks

- Updating priors/data
- Initial abundance
- Fishery selectivity
- Time-dependent mean recruitment & recruitment variability
- Implementing VAST biomass index (with variance inflation parameter)

Recommendations for Fall 2020 assessment

- While model sensitivity still an issue, an intermediate step to a full assessment in 2021 would be to update priors and data
- Specifically:
 - Update fishery age comps and ageing error matrix
 - Define prior on M based on Hamel (2015)
 - Define prior on q based on Jones et al. (in review)

Recommendations for Nov assessment



GOA POP

The Team agreed with the author to bring forth a full GOA POP assessment in 2020

- Use proposed prior and data updates incremental progression towards further model development
- Will be evaluated during the 2021 CIE review and assessment cycle.
- The Team also recommends the review team continue to investigate similarities and linkages between the GOA and AI POP stocks.

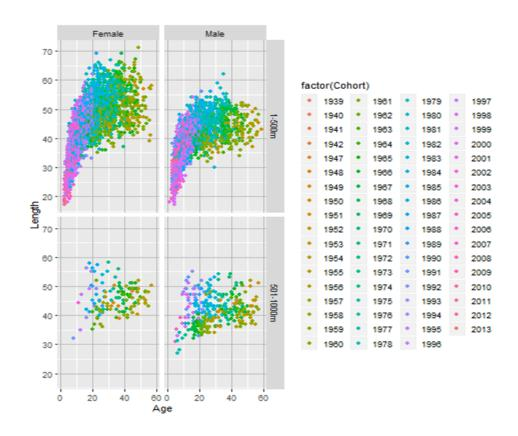
Dover sole

Two presentations:

- Movement related growth
- Survey estimation w/ VAST

Movement models for Dover sole

- Ontogenetic movement to depth
- Fish at depth are older
- Older cohorts at depth are smaller



GOA Dover sole Estimates of abundance using a VAST

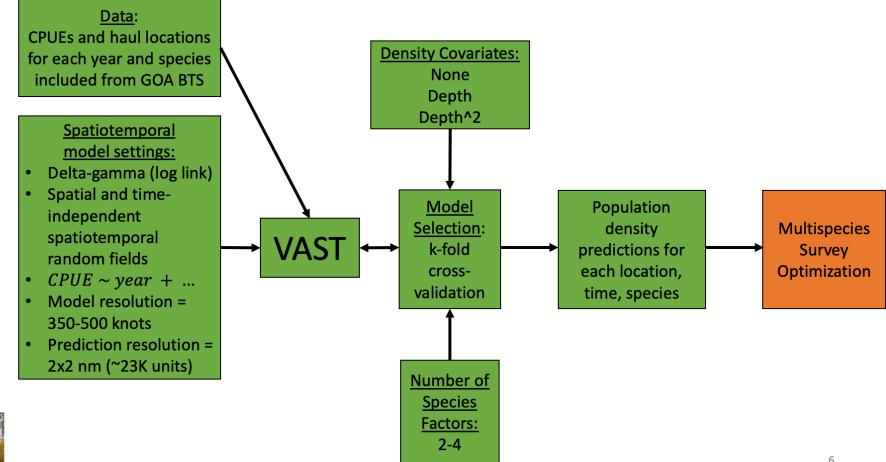
Presentation / overview by Andrea Havron

Relative to the movement and VAST approaches

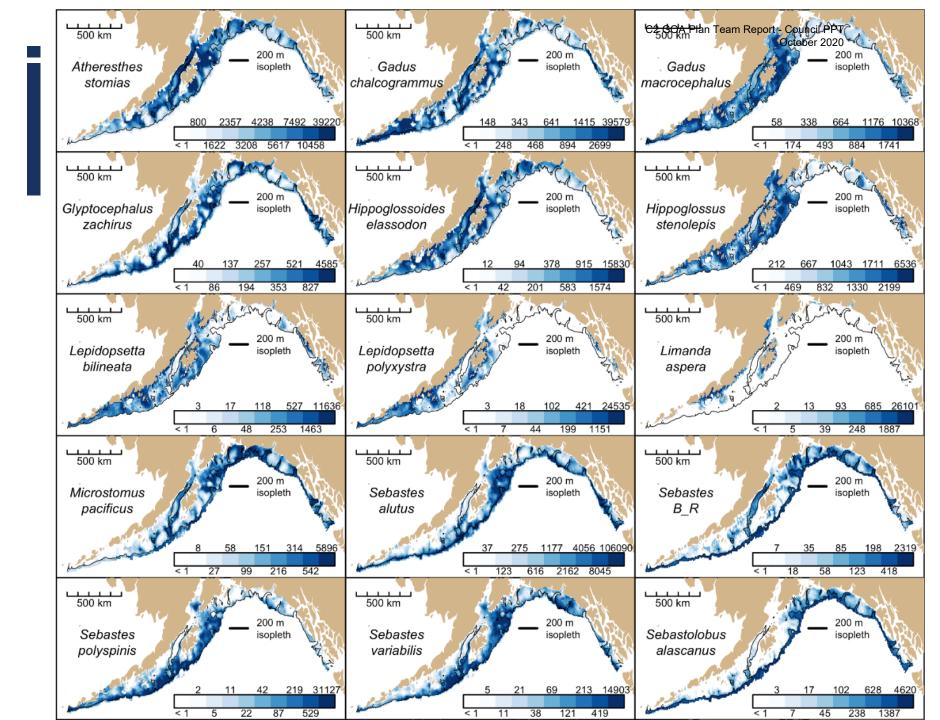
- The Team agrees with the suggested research directions for each of these projects
 - Results consistent with current assessment and survey estimation procedures
 - For the work on biomass estimation using VAST, the Team recommends that authors coordinate with other AFSC scientists that are applying the VAST estimation approaches,
 - specifically studies on survey optimization, application to GOA walleye pollock, and the production of VAST biomass estimates from the RACE program

GOA Survey Optimization Scheme

Project overview: operating model -> survey optimization





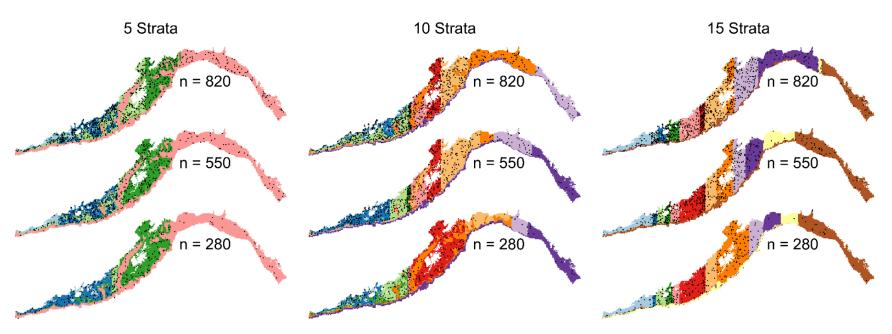


GOA Survey Optimization Scheme

- Can design a survey to meet user-specified precision constraints
- Improve abundance index estimation
 - Reduce bias (important for tier 5 stocks)
 - May increase accuracy of uncertainty estimate (important for dataweighting)
- Improved flexibility of surveys given modular approach
 - Can generate population density predictions with multiple methods
 - Enabling quick, data-driven decisions on where to cut samples when necessary
 - Can use to optimize allocation among existing strata (fast!)

GOA Survey Optimization Scheme

Optimal strata with examples of optimal sampling density





Optimal allocation indicates highest sampling density in western GOA where biomasses of many species are highest

The Team recommends research to incorporate management boundaries in stratification scheme for apportionment issues.

The Team continues to recommend a full survey of all depths be conducted in the GOA on a biennial basis.

2021 and 2022 Harvest Specification Recommendations

 Accepted with post-meeting edit that sculpins N/A now (as on e-agenda; moved to ecosystem component)

GOA Groundfish Specs - Council action

- Review Plan Team and SSC Proposed:
 - ABCs & OFLs
 - Halibut DMRs
- Review AP Proposed:
 - TACs & PSC limits
- Identify proposed:
 - TACs & PSC limits